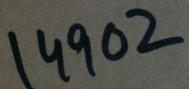


B-R. R. Nº 1062 7



Annual Administration Report of the Civil Veterinary Department, Bombay Province including the Bombay Veterinary College and the Bombay City and Harbour Veterinary Department

For the Year 1939-40




G-2(32) 1940 14902

BOMBAY

PRINTED AT THE GOVERNMENT CENTRAL PRESS le from the Superintendent, Government Printing and Stationery, or through the High Commissioner for India, India House, ych, London, W.C.2, or through any recognized Bookseller

Price-Annas 5 or 6d.



ANNUAL ADMINISTRATION REPORT OF THE CIVIL VETERINARY DEPARTMENT, BOMBAY PROVINCE, FOR THE YEAR 1939-40.

I. ADMINISTRATION.

I continued to hold charge of the Department throughout the year and was on tour for 128 days. During the course of my tours I visited all districts with the exception of East Khandesh and inspected 51 Veterinary hospitals and dispensaries. I also inspected a site for the construction of buildings for the Veterinary dispensary, Anklesvar, and in connection with the Tick Control Scheme, visited Kumbhari, Benkatti, Devgiri and Hosakuli, where dipping tanks and spraying machines were in operation, and Tandulwadi to consider alternative sites for the dipping tank to be constructed there.

2. As usual I officiated as President of the Board of Examiners appointed to conduct the annual examinations at the Bombay Veterinary College and also conducted the supplementary examinations held in October. Among other duties performed by me were the following:—

(1) I attended the meetings of the Board of Rural Development, the Provincial Agricultural Research Committee and the Co-ordination meeting of the heads of the Agricultural and Veterinary Departments.

(2) I attended the meetings of the Advisory Board of the Imperial Council of Agricultural Research at Delhi and Simla and served as a member of the Animal Nutrition and Diseases of Animals Committees.

(3) In connection with the export of animal products I visited Bandra Slaughter houses and Dharavi.

(4) Whenever possible I visited Panjrapoles and Goshalas and other institutions.

(5) I inspected the Bombay Veterinary College and the Offices of the three Veterinary Inspectors.

3. During the course of my tours, I travelled 10,616 miles by rail and 3,025 miles by road.

4. Mr. V. N. Kulkarni, Deputy Director and Personal Assistant to the Director, was on leave from 1st April to 1st July on which date he resumed duties and continued to hold charge of his post

T Bk Qa 3-1

until 29th February 1940, when he again proceeded on leave preparatory to retirement. From 1st to 11th April, I carried out his duties in addition to my own and Mr. C. N. Desai, Veterinary Inspector, Northern Range, was appointed to officiate from 12th April to 30th June and again from 1st March to the end of the year.

5. Mr. V. N. Kulkarni was on tour for 18 days and travelled 2,024 miles by rail and 286 by road. He inspected five dispensaries and the building selected for a dispensary to be opened at Saswad in Poona District.

6. He also attended a Co-ordination meeting at Karwar and conducted a series of lectures to the training class for Subordinate Rural Development Officers.

7. Mr. C. N. Desai was on tour for 21 days, travelled 2,015 miles by rail and 187 by road. He visited four districts and inspected 9 dispensaries.

II. VETERINARY INSTRUCTION.

(By the Principal.)

8. The Staff.—Mr. M. Mohey Deen, M.R.C.V.S., held charge as Principal of the College throughout the year with the exception of 17 days in December when he was on leave. During this period Mr. K. B. Nair, Assistant Professor, was appointed to officiate for him. There were no other changes in the staff.

9. The Students.—There were 139 students on the first of April 1939. At the Annual Professional Examinations held in April, 137 students appeared and 90 passed. Of these, 31 who passed the final (Diploma) examination left the college and 6 discontinued the course after having failed or for other reasons. The remaining 102 students continued the course. In June 1939, 48 new students were admitted to class A, thus making a total of 150 students at the beginning of the collegiate year. Of these, 7 left the college after passing the Supplementary Final (Diploma) Examination held in October and 5 left subsequently during the course of the year on account of their inaptitude for the course. There were thus 138 students at the end of the year as against 139 at the beginning.

10. Of the 48 students admitted in June 1939, 38 were natives of Bombay Province, 6 were from Sind, 1 from Mangrol, 1 from Jhalwar, 1 from Bikaner and 1 from Jawhar. One had passed the B.A. Examination, 2 Intermediate, 12 First Year Arts and 33 the Matriculation examinations. 11. The results of the Annual Examinations held in April were as shown Below :---

	Year.		Number examined.	Number passed.	Percentage
AND THE SAME	S THE DRIP	1 1 1 1	Stareth Log	Bell T	
Third or Class C			 46	31	67.39
Second or Class B			 45	31	68-88
First or Class A	***		 46	28	60-86

12. The Board of Examiners considered these results to be satisfactory. The supplementary examination for the students who failed in one subject at the Annual Professional Examinations was held in October. Seven students from class C, 4 from class B and 5 from class A appeared and all passed.

13. Scholarships.—Of the 9 Government Scholarships attached to the collage, 2 scholarships were vacant. In April 1 scholar having graduated left and 2 scholarships were withdrawn as the holders failed in the Annual Examinations. There were thus 5 scholarships vacant at the commencement of the collegiate year. Of these, 2 were awarded to two old students in class C and 3 to three new students in class A. With effect from this year Government sanctioned two additional scholarships for each class to be awarded to students from the scheduled classes. The two scheduled class students who joined during the year were granted scholarship from this new award.

14. The Sind Government sent 6 new scholars and continued stipends to 6 scholars already in the college. The Kashmir Government continued stipends to 5 scholars and awarded an additional scholarship to one student already in the college. The Kotah State continued stipends to their 3 scholars. The States of Jodhapur, Kolhapur, Cambay, Indore and the Governments of H. E. H. the Nizam's Dominions and of the Federated Malay States continued the stipends to their scholars, while Bikaner, Mangrol and Jawhar States each sent one scholar. Thus of the total of 138 students, 42 were stipend holders and 96 private students.

15. Clinical Instruction.—This was carried out in the Bai Sakarbai Dinshaw Petit Hospital for Animals as usual. During the year under report, 7,258 animals were treated at the Hospital as against 6,266 last year. Of these 2,587 were In-patients (451 Equines, 661 Bovines and 1,475 Canines) the daily average of patients being 93. Antirabic Vaccine injections were given in the case of 34 dogs. 16. Laboratory.—The Laboratory was utilized for diagnostic as well as for instructional purposes as hereto fore. Pratical demonstrations in the Laboratory methods and technique were given as usual to the senior students. The subjoined table shows the number of specimens received and examined during the year :—

Name of disea	180.		Positive.	Negative.	Total.
ALCORE	The second second	190			NAL OF BREE
Anthrax			- 28	112	140
Anthrax in sheep and goats			1	2	1 - 118
Actinomycosis (Bovis)				• 4	4
Black Quarter	Salin		55	71	126
Fowl Cholera	904 · · · · ·		4	44	44
Hæmorrhagic Septicæmia	aint meth	1	49	156	208
Hæmorrhagic Septicæmia in sh	eep and goats		1	12	18
Johne's disease				1	1
Mange (Psoroptic) Equine	hingen y		3	9	15
Mange Sarcoptic			9	33	45
Mange Demodex	A. 199.		2	23	28
Microfilariasis Bovine		2	al hadrad	3	anno an
Microfilariasis Canine	star			3	and the s
Nasal Schistosomiasis			8	. 4	1
Piroplasmosis Bigeminum			3	63	66
Piroplasmosis Canis			1	. 60	61
Piroplasmosis Equi	011			1	
Piroplasmosis Ovis			" balls	2	2
Theilaria mutans	distant in		1		1
Spirochaeta Anserina	alute		6		17
Strangles	112		4	5	9
Surra	dealer and by		36	441	475
Trypanosomiasis (Bovine)			5	61	6
Trypanosomiasis (Canine)				5	
Tuberculosis (Bovine)	and the			4	
Parasites for identification	1. A		7		Man a
Animal inoculations for diagno	osis of disease	no no	20		4
Miscellaneous	robine Sales	64.0	20	24 260	4 26

Name of dis	ease.		Positive.	Negative.	Total.
Foecal Examin	ations.	Cl. 1944	a alterie		1244.N. 7.
Ankylostomiasis in Dogs			320	661	981
Ascaris Equi			5	46	51
Toxocara Canis	· ···		26	21	47
Toxocara Mystax				1	1
Strongylosis in Cattle			19	27	46
Strongylosis in sheep and goa	ts		11	4	15
Strongylosis in Horses			2		2
Oxyuris in Horses			2	2	4
Distomiasis in Cattle	74 × 0		11X	59	59
Coccidiosis Canine (Isospora)	45.00		10	4	14
Coccidiosis in sheep and goat	5 (may)		14	2	16
Urine Examinations			13		19
			1400		
		Total	664	2,241	2,905

17. Employment of Graduates.—All students who graduated during the year, with the exception of two, found employment.

18. College Buildings.—The usual current repairs to the buildings were carried out by the Public Works Department. The construction of a new Laboratory at a cost of Rs. 75,663 has received the administrative approval of Government.

19. The College Hostel and Gymkhana.—The Hostel was fully occupied and many students had to obtain accommodation outside. The general health of the students throughout the year was good on the whole, and apart from a few cases of Malaria there was no epidemic or serious illness among the students. All sick students were properly attended to by the College Medical Officer who was regular in attendance. Cases requiring nursing, etc., were admitted to King Edward Memorial Hospital.

20. The Gymkhana was fully equipped with sports requisites and all students took an interest in the indoor and outdoor games provided for them. A team of students visited Poona where they played matches against local Colleges there with a fair amount of success. The annual sports this year were held under the Presidentship of Col. S. S. Sokhey, M.A., B.S.C., I.M.S., Director, Haffkine Institute, and prizes were distributed.

5

21. Goat Virus Production.—The work was carried on, on a larger scale and 179,740 doses of goat virus vaccine were supplied in the Districts and to the States and other bodies, as against 147,465 in the previous year. The total number of goats used during the year was 305. The sale proceeds of Vaccine supplied to States and other bodies amounted to Rs. 3,707-8-0 and the sale proceeds of used goats to Rs. 326. These amounts were credited to Government. The total expenditure for the virus production during the year amounted to Rs. 7,072-8-1.

22. Extra Dutics.—The Principal visited the Punjab Veterinary College while he was on leave during December 1939 in order to gain personal knowledge of the working of that institution in its various branches. He conducted examinations of animal products and other material intended for export and issued certificates in 16 cases. A sum of Rs. 433 was realised in this connection and credited to Government during the year.

III. INVESTIGATION OF DISEASES.

23. Mr. R. N. Naik continued to hold charge of the office of the Veterinary Investigation Officer throughout the year. He was on leave on average pay from 10th May to 3rd June and during this period no substitute was appointed.

24. He was on tour for 191 days, travelled 2,322 miles by rail and 2,269¹/₂ miles by road. He visited 55 villages in 14 districts and also the Public Milk Supply Company's Dairy Farm, Palghar, the Shri Gowshala, Dhulia, the Gilligan Cattle Breeding Farm, Pimple, the Northcote Cattle Farm, Chharodi, the Gowshala, Bombay Gograss Bhiksha Society, Dombivli, the Panjrapole Institutions at Panwel and Nandurbar, the Government Sheep Breeding Farm, Bhamburda, the Central Poultry Farm, Kirkee, and Government House Dairy, Ganeshkhind, Poona.

25. The programme of work allotted to him was carefully followed. It included investigations into the incidence of Tuberculosis and Johne's disease in cattle, mastitis and abortion. An attempt was made to eradicate the disease Nasal Granuloma from a village and the results obtained were promising. Investigations were also conducted on the diseases of sheep and goats and fowls.

Tick Control Scheme.

26. At the beginning of the year, one dipping tank was operating at Turkewadi in the Belgaum District and one large spraying machine at Kumbhari in the Sholapur District. During the year under report, two more tanks were opened at Benkatti in Bijapur District and Devgiri in Dharwar District, and the second spraying machine was erected at Hosakuli in Kanara District making a total of three tanks and two spraying machines in operation at the end of the year. Two tanks are yet to be constructed and arrangements for their speedy construction have been made and it is hoped to open them this year. 27. Full details of the working of this scheme has been submitted to Government and the Imperial Council of Agricultural Research. The expenditure during the year amounted to Rs. 4,382-14-3.

IV. DISEASES OF LIVE STOCK.

28. There was some reduction in the number of out-breaks Table I. reported and attended this year, the numbers being 3,265 attended in 1938-39. With the exception of rinderpest and anthrax there were fewer outbreaks of the more important diseases though the greatest reduction is registered under Foot and Mouth disease. In all, 63,975 head of stock were attacked and 20,420 died.

Contagious Diseases of Equines.

29. Glanders.-No case of this disease was reported during the year.

30. Surra.—Sixty-eight cases were reported of which 34 were confirmed. Seventeen died and one was destroyed. Thirty-nine cases (including incontacts suspected to be suffering from Surra) were treated with Naganol of which 1 died.

31. Other Diseases.—Eighteen cases of Strangles were reported from Ahmedabad District without mortality. Two deaths from rabies in equines are recorded, one each in Broach and Sholapur districts.

Contagious Diseases of Bovines.

32. *Rinderpest.*—With the exception of Sholapur district, outbreaks were reported from all districts of the Province and from Bombay City. In 253 outbreaks reported, 1,135 cattle and 1,417 baffaloes died, the greatest mortality being reported from Ratnagiri (337), Bombay City (116), West Khandesh (364), Kolaba (315), East Khandesh (230) and Kanara (163).

33. Foot and Mouth Disease.—This disease again appeared in all districts. One thousand and sixty-five outbreaks were reported and 1,062 attended, a reduction of 680 outbreaks attended compared with the number attended during the previous year. In the course of these outbreaks 30,109 cattle and 5,823 buffaloes were attacked and 159 cattle and 70 buffaloes died. Nasik, West Khandesh, East Khandesh, Bijapur and Kanara Districts were most severely affected.

34. Hamorrhagic Septicamia.—Six hundred and thirty outbreaks of this disease were reported from all districts except Bombay Suburban. A mortality of 1,533 cattle and 2,828 buffaloes was recorded. Belgaum, Dharwar, Satara, Nasik and Ahmednagar were chiefly affected. 35. Black Quarter.—Seven hundred and eighty-five outbreaks were attended in all districts except Ahmedabad, Kaira and Kolaba. Four thousand two hundred and thirty-nine cattle and 412 buffaloes are reported to have died of this disease out of 4,481 cattle and 437 buffaloes attacked. The heaviest mortality was reported from Ahmednagar (1,323), Poona (734), Sholapur (502), Satara (476) and Belgaum (282).

36. Anthrax.—In one hundred and sixty outbreaks attended by the staff, 1,073 cattle and 330 buffaloes were reported to have been attacked of which 662 cattle and 259 buffaloes died. Ahmedabad, Kaira and Bombay Suburban were the only districts from which this disease was not reported.

37. Bovine Surra.—One hundred and eighty-seven cattle and 3 buffaloes are reported to have died from this disease in Kanara and East Khandesh districts.

38. Other Diseases.—One hundred and thirty-two cattle and 55 buffaloes are reported to have died under this head during the year.

Contagious Diseases of other Animals.

Sheep and Goats.

39. Anthrax.—Twelve sheep from Satara district and 23 goats from East Khandesh and Ahmednagar districts were reported to have died from Anthrax during the year.

40. Sheep Pox.—One thousand and fifty-two sheep were affected with Sheep Pox in Surat, West Khandesh, Satara, Sholapur, Bijapur and Dharwar districts of which 643 were reported to have died.

41. Goat Pox.—Seventy deaths were reported from Ahmednagar, West Khandesh, Nasik, Poona, Sholapur, Belgaum and Dharwar districts.

42. Foot and Mouth Disease.—There were 223 attacks in sheep and 581 attacks in goats with a mortality of four goats reported from Kaira District.

43. Scab.—Forty sheeps and sixty goats died in Bijapur District.

44. Other Diseases.—One thousand and forty-two sheep and 357 goats are reported to have died under this head in Poona, Belgaum, Bijapur, Dharwar, Broach, Panch Mahals, Ahmednagar, West Khandesh, Nasik and Satara Districts.

Canines.

45. Fifty-two deaths from rabies and 25 from other causes were reported.

Felines.

46. An extensive outbreak of disease occurred among cats in the Southern Division. It is a popular belief that such outbreaks proceed epidemics of human plague but investigation definitely showed that there was no similarity between the organism isolated from cats affected by this disease and the plague bacillus.

Diseases of Fowls.

47. Doyle's (Ranikhet) Disease.—Three thousand eight hundred and seventeen deaths were reported from this disease from all districts except Kaira, Surat, Kolaba, Ratnagiri and Bombay City and Suburban districts.

48. Fowl Cholera.—Three hundred and three deaths were reported from Kaira, Surat, Ahmednagar, West Khandesh, Poona, Satara, Sholapur, Bijapur and Kolaba districts.

49. Fowl Pox.—Three hundred and eleven deaths are recorded from fowl pox in Broach and Panch Mahals, Kaira, Surat, Ahmednagar, Satara, Sholapur, Belgaum, Bijapur, Dharwar and Kanara districts.

50. Other Diseases.—There were 16 deaths from other diseases in the Thana, East Khandesh and Bijapur districts.

Preventive Measures.

51. Rinderpest.—Twenty-six thousand and four hundred Table II. animals were protected either by goat adapted virus, the inoculation of anti-rinderpest serum or

by a combination of both methods during the course of outbreaks. Of these, one goat treated with anti-serum and 27 cattle treated with virus died. In 190 clean villages, 20,471 cattle and buffaloes were protected with goat virus and in 5 clean villages 74 cattle were inoculated with anti-serum and virus; of these, 3 are reported to have died.

52. Hamcrhagic Septicamia.—In 115 villages, 7,502 cattle and buffalloes were vaccinated prior to the onset of the season. In 382 outbreaks, 2,749 animals were protected by vaccination and 27,103 by the inoculation of anti-serum. One vaccinated bovine and 21 inoculated bovines are reported to have died in these outbreaks. Anti-Hæmorrhagic Septicæmia Serum was also used in outbreaks of Pasteurellosis in sheep and goats and four goats are reported to have died among 131 sheep and goats inoculated.

53. Black Quarter.—Two thousand four hundred and sixty-nine cattle and buffaloes were vaccinated in 53 clean villages. No mortality was subsequently reported among these animals. In 511 actual outbreaks, 55,142 animals were vaccinated with a loss of 39.

54. Anthrax.—In 21 outbreaks, 1,453 animals were inoculated with anti-anthrax serum and in one outbreak 97 with spore vaccine. Of the former 7 are reported to have died, while among sm Bk Qa 3-2 the unprotected animals 189 are reported to have died during the course of the outbreaks. In 2 clean villages, 134 bovines were protected with spore vaccine.

55. Foul Cholera.—Ninety-eight birds were protected in two outbreaks by Sero-vaccination and in 2 outbreaks 26 were protected with serum alone. In the latter case one bird died. In one clean village 96 birds were protected with serum and vaccine.

56. Fowl Fox.—One thousand nine hundred and thirty-three fowls were vaccinated. Of these, 505 were in clean flocks. Thirty vaccinated fowls died during the course of outbreaks.

57. The total number of stock protected during the year is 1,45,954 compared to 1,30,466 in the previous year. Receipts for the protection of stock amounted to Rs. 13,248.

V. HOSPITALS AND DISPENSARIES.

58. No new hospital or dispensary having been opened during Table III. the year, the number of State-aided Veterinary institutions in the Province remained stationary at 120. The following table shows the number of cases dealt with at these institutions during the year under report compared with the figures of the two previous years :---

to antis alogada	Year.		Cases treated.	Castrations.		
WIGYE BOAR			a aller prole 0	an sharp an		
1939-40	ese	adden to gas	260,440	86,450		
1938-89			262,559	37,951		
1937-38	and and a la	hann add.	241,756	36,539		

59. The average daily attendance at these institutions was 21.10, the highest attendances being recorded at Sholapur (72.67), Jalgaon (60.13), Ahmedabad (54.4) and Poona City (50.7).

60. Buildings.—During the year, the construction of buildings for Borsad Veterinary Dispensary in Kaira District was completed while buildings for Sindgi and Hubli dispensaries were still under construction. The full grant-in-aid was paid for Borsad dispensary while for Sindgi and Hubli, grants were paid for the completed structures only. The District Local Board, East Khandesh, did not undertake construction of the buildings for Bhusaval dispensary as anticipated.

Work in Villages.

61. During the year 13,561 villages were visited by the staff. Table IV. In addition to the inoculations and vaccinations performed by them in these villages, they treated 27,563 animals for contagious diseases, 41,739 for non-contagious diseases and castrated 19,883. During the previous year, 12,942 villages were visited 46,366 animals treated for contagious diseases, 33,033 for non-contagious diseases and 14,519 animals were castrated.

Prevention of Cruelty to Animals.

62. Four hundred fifty-nine cases were sent to infirmaries by magistrates for treatment, mostly at Sholapur and Ahmednagar and Dholka in Ahmedabad District. Three hundred and sixtysix owners were convicted under the Prevention of Cruelty to Animals Act.

63. The hospitals maintained by the Societies for the Prevention of Cruelty to Animals at Ahmedabad and Poona continued to do good work. Unfortunately, as a result of Government withdrawing the services of the Veterinary Assistant Surgeon lent to the Poona Society for duty with the travelling dispensary from 5th May 1939, this useful institution had to remain more or less idle for the greater part of the year.

VI. SUBORDINATE STAFF.

64. Inspectors.—As in past years, three Veterinary Inspectors were employed in the Province, one each in charge of the Northern, Central and Southern Ranges.

Mr. C. N. Desai was in charge of the Northern Range except for the periods 12th April to 19th June and 22nd February to 31st March. On the former occasion Mr. T. R. Khaladkar was appointed to act for him and during the latter, Mr. J. G. Gokhale, Veterinary Inspector, Central Range, was transferred to the Northern Range and held charge from 22nd February to the end of the year. The three Inspectors were on tour for 212 days, inspected almost all the Veterinary Dispensaries in the Range twice and visited 65 villages in connection with outbreaks and for checking the work of Veterinary Assistant Surgeons. They also visited 5 Panjrapoles.

Central Range.—Mr. J. G. Gokhale held the charge of the office of the Veterinary Inspector, Central Range, throughout the year except for a period of one month and 17 days when he was transferred to Northern Range, and Mr. G. V. Sovani, Veterinary Assistant Surgeon, Ahmednagar, held charge of the Range temporarily in addition to his own duties without touring. Mr. Gokhale was on tour for 174 days, inspected all the Veterinary Dispensaries in the Range twice excepting those in the Nasik and Sholapur districts which were inspected once only. He also visited 34 villages for cheking the work of Veterinary Assistant Surgeons and paid visits to 3 Panjrapoles and 4 cattle markets.

Southern Range.—Mr. G. V. Dadhe held charge of the Range from 1st April 1939 to 25th March 1940 when he was transferred to the Central Range. Mr. E. R. Kulkarni held charge from 26th March 1940 to the end of the year. Mr. Dadhe was on tour for 252 days and visited 166 villages either for attending outbreaks, checking the work of Veterinary Assistant Surgeons on tour or for propaganda purposes. He inspected the majority of the Veterinary Dispensaries in the Range twice. He also inspected 14 Breeding Bulls and visited Government Agricultural and Cattle Breeding and Pcultry Farms. He paid visits to Panjrapoles at Hubli, Gadag and Karad and attended cattle fairs and shows at three places.

65. Veterinary Assistant Surgeons.—At the end of 1938-39, 132 Veterinary Assistant Surgeons were employed, of which one was engaged at the Goat Virus Producing Depot. There were 7 vacancies. During the year under report, 1 Veterinary Assistant Surgeon was seconded for duty with the Agricultural Department, 2 died and one retired. Eight new men were recruited and one reverted from the Tick Control Scheme. There were therefore 136 employed in district work, one attached to the Goat Virus Depot and one vacancy at the close of the year.

VII. COST OF THE DEPARTMENT.

66. The total cost incurred on the Department during the Table IX. year under report was Rs. 5,61,651-14-1 of which the sum of Rs. 4,40,489-4-1 was met from Provincial Revenues and Rs. 1,21,162-10-0 from Local Funds. Rs. 8,300 were contributed by the Imperial Council of Agricultural Research in connection with the appointment of the Veterinary Investigation Officer and Rs. 2,530 for the Tick Control Scheme. Rs. 14,749 were contributed by the Central Government in connection with the administration of the Live Stock Importation Act.

VIII. GENERAL REMARKS.

67. There was some reduction in the number of cases treated at hospitals and dispensaries, due to normal fluctuation. The greatest decrease was in the Central Division. An increase is shown in the number of castrations performed in villages as a result of an increased grant for travelling allowance sanctioned by Government for this purpose. I regret that I am not able to report any increase in the number of these useful institutions during the year. Several District Local Boards are anxious to open more dispensaries but Government were unable to make provision for the additional staff and grants-in-aid required. Binderpest has been showing a gradual decline in recent years but this year there has been a small increase in the number of outbreaks reported and attended and consequent increased mortality. The whole of the Province has suffered to some extent with the exception of Sholapur District. We can expect a gradual increase in the incidence of this disease in future years.

Foot and Mouth disease was not so prevalent as in the previous year though it showed a tendency to spread more widely towards the end of the year.

The increase in the number of animals protected is mainly under Black Quarter though under Rinderpest an increase of a little over 1,000 protected is recorded. The District Local Board, Ahmednagar resolved to pay fees for the protection of stock owned by ryots in that district and a considerable increase in the number of animals treated with Black Quarter Vaccine resulted. The fees from all sources showed the phenomenal increase of nearly Rs. 6,000.

With the close of the year, the old curriculum of the Bombay Veterinary College has been abandoned and a new curriculum will be introduced during the current year. This has necessitated a change in the standard of admission and instead of Matriculates only holders of the Inter-Science (B. group) certificate will be admitted to the College. The new curriculum introduces a great advance in Veterinary education in this Province.

The work of the Department continues to expand and great difficulty is experienced in meeting demands made on us from time to time. There is, in particular, a lack of supervising staff and it is essential that this be made good if progress is to be made. Proposals in this direction have received the administrative approval of Government but for financial reasons, it was not possible to make any further appointments.


All members of the staff have worked well. Sanction was accorded during the year to the appointment of one clerk and an additional peon in each of the offices of the Veterinary Inspectors and also of an additional clerk in the head office. The clerical staff has also worked well and unselfishly.

My thanks are due to all those, officials and non-officials, who have assisted the Department in carrying out its duties, particularly to officers of the Revenue Department who have always shown their willingness to assist.

PROGRAMME OF WORK.

68. The energies of the Department will be directed towards investigation into the causation and application of preventive and curative treatment of the diseases of livestock and the training of men desirous of taking to the Veterinary Profession as a livelihood.

> E. S. FARBROTHER, Director of Veterinary Services, Bombay Province.



ANNUAL ADMINISTRATION REPORT OF THE BOMBAY CITY AND HARBOUR VETERINARY DEPARTMENT FOR THE YEAR 1939-40.

The Report deals with the Equine diseases scheduled under the Glanders and Farcy Act within the Town and Island of Bombay, Bandra Municipality and Bombay Harbour and with the work connected with the Live Stock Importation Act.

2. The Staff.—I held charge of the office of the Government Veterinary Officer throughout the year with the exception of 17 days in December when I was on leave. Mr. K. B. Nair, Assistant Professor at the Bombay Veterinary College officiated for me during the period. Mr. J. G. Kulkarni, who was officiating as Deputy Superintendent, was confirmed in the post in December 1939. He held charge of his appointment throughout the year. The Subordinate Staff remained unchanged and continued throughout the year.

3. The inspection of City stabled horses for the detection of diseased cases under the Glanders and Farcy Act, was carried out as usual by the staff as a routine measure. During the year, 2 suspicious cases of Glanders and 1 confirmed case of Surra were detected and removed to the Government Lazaretto. The 2 suspicious cases were subjected to mallein test but the test proved negative and so they were discharged. The case of Surra was destroyed as it was in the last stage. There were no confirmed cases of Glanders, Farcy or Epizootic Lymphangitis.

4. Importation of Horses.—During the year, 923 horses were imported into Bombay from various ports as shown below, as against 1,457 horses and 2 asses, last year and 2,046 horses and 2 asses, in the preceeding year.

Name of the Port.		Horses.
Australian Ports	 	 374
English Ports	 	 238
Mediterranean Sea Ports	 	 6
Persian Gulf Ports	 	 236
Indian Ports	 	 69
	Total	 923

5. Of these, 609 were accompanied with valied certificates to the effect that they were free from symptoms of any disease. Two hundred and forty-eight horses were tested with mallein under the Live Stock Importation Act either at the Dealers' stables or at the Lazaretto. All were found to be free from disease. 6. Of the 274 Arab horses imported from various ports, 175 were for private owners and 99 for the ordinary Bombay market. The Australian imports were mainly for the requirements of the Military Department. Besides these, 245 Indian bred horses were brought into Bombay from Punjab and United Provinces, for sale.

7. The Buildings.—The ordinary current repairs to the Lazaretto buildings were carried out by the Public Works Department as usual. The construction of a Quarantine Station by the Central Government is under contemplation.

the notice of the second is adult with the second second

and and amount to the Communications and the second of the second second

M. MOHEY DEEN, Principal,

Bombay Veterinary College and Government Veterinary Officer, Bombay City and Harbour.

Statistics of Montall's from Contagions directors and whier TABLE I

	1			Eq	uines			
	-	,		.1	-	pus		
Name of District		Glanders	Surra	Dourine	Authrax	Other contegious parasitic diseases	Total	Other causes
								с 0 9
1	-	2	3	4	5	6	7	3
	1							
Ahmedabad		***	440	***				
Broach and Panch Mahals						1		***
Kaira								***
Surat	***		1		***		1	
Thana			1				1	
Ahmednagar								
East Khandesh								
West Khandesh			10				10	
Nasik			2			***	2	
Poons			***			*		
Satara							·	
Sholapur						1	1	
Belgaum	•••					*		
Bijapur				•••				
Dharwar	+++				***			
Kanara								
Kolaba	***	••• •	3				3	***
Ratnagiri	***	•••						•••
Bombay Suburban Distric	t							***
Bombay City	•••	***	- 1			1	1	***
Total			18	• • • •		3		
Total for 1938-39		1	64		3	15	82	
Total for 1937-38		1	58		9	4	65	

Statistics of Mortality from Contagious diseases and other causes

- C 103 411 -

				Cattle				
a Rinderpesi	01 Hæmocrhagie Septicæmia	H Foot and Mouth Disease	E Black Quarter	a Anthrax	wing 14	er Other contagious and parasitic diseases	Ioint 16	1 Other Causes
-			1	1.00	1		M. Hanan St.	
49 49	17 52	2 1	 35	 5			68 142	
	52	1	***				53	
12 .	20	1	9	1	***		43	***
82	97		9	31		2	291	
121	193		1,206	48		19	1,587	
51	24	62	10	2	6	5	160	
160	80	11	36	8		***	295	***
17	269	92	394	32		• 1	635	
78	18.	1	706				803	***
18	132		425	5		1	576	
	66		490	11			567	
35	139		234	35		14	158	
1	52	25	127	5		6	516	
67	157		322	77	***	15	638	***
51	88	28	15	230	181	57	650	***
124	37			19			190	
217	40	4	21	152		12	446	
8			***		***		8	
		1					1	7
1,135	1,533	159	4,239	662	187	132	8,047	
862	1,662	302	4,475	709	139	141	8,290	
2,292	1,417	73	970	523	12	268	5,555	

among Live-stock in the Province of Bombay during the year 1939-40.

I.

			(4) Kas	Summer's	S. 26 & 101	Buffalo	es	Ne Yar
Name of District		Rinderpest	Hæmorrhagio Septicemia	Foot and Mouth Disease	Black Quarter	Authrax	Surra	Other contagious and parasitic discases
1	11	18	19	20	21	22	23	24
	-	111	00		1236	The second		
Ahmedabad Broach and Fanch Mabals		41	96 129	***	2	2	***	
Broach and ranch Mabais			120		2	~		
Kaira	***		17				***	
Surat	***	17	100	***	6	3		
Thana		59	68			29		
Ahmednagar	***	34	58	1	117	6		10
East Khandesh		179	83	10	7			2
West Khandesh		204	134	6	5	3		2
		1000		Enres .		1.1.1		1.5
Nasik		1 57	113 30	1	14 28	17		1
Poona					25			1
Satara		13	457		51	8		õ
Sholapur	•••	***	39	1	12	3		2
Belgaum		46	648		48	4		6
Bijapur		1	108	4	40	2		2
Dharwar		66	516		77	45		8
Kanara		112	26	47	5	104		9
								Les C
Kolaba	***	191	130			7		
Ratnagiri		120	76	***	***	25		2
Bombay Suburban Distri	ct	49						5
Bombay City		116						
Tota	1	1.417	2,828	70	412	259	3	55
Total for 1938-3	9	1,019	3,886	58	381	176	12	65
Total for 1937-3	8	2,253	3,397	19	128	175	8	21

I-contd.

					Sh	eep	A. S.		
Totat	Other Causes	Anthrax	Sheep Pox	Pleuro Paeumonia.	Foot and Mouth Disease	Scab	Other contagious and Parasitic Discasses	Total	Other Causes
25	26	97	28	29	30	31	32	53	34
207 174								fai Har <u>an</u> a ba	
17 126			 183	 154				337	
156 226	***				***		 545		A house here
281 354	•••	•••		***	***		1	4.2000	and second

147									
116				10			234	244	
534	•••	12	300					312	enrinti
57	••••	***	130	***	•••			130	an the should be
- 752					***		1	1	in any loss
157			24		***	40	27	91	10 () A
712			6				71	77	General Hill
306					•••		,	•••	a lass with
328				***				•••	- and e S
924				•••					the surder of
54						***	. Second and the	no surtifi	
116									Congestion II
5,044		12	643	164		40	878	1,737	
5,589		232	74		10	÷.	1,055	1,371	
5,995	1.1	286	45				742	1,073	***

125	1.00	13.1	1. 1. 1. 1. 1.	
10	Δ.	ы	- H.	
- A.	L.S.	101		

Name of Dist Ahmedabad Broach and Panch Kaira Surat Thana Ahmednagar East Khandesh Wost Khandesh Wost Khandesh Nasik Poona Satara Sholapur Belgaum Bijapur Dharwar Kanara Kolaba Ratnagiri	 Maitals 	58 Anthreak.	36	: : : :	i i i i 👷 Foot and Month Disease	568 Steadb	ed : : : • • • • • • • • • • • • • • • •	Itolai 4 8 93	i i i i i i i tother Causes
Ahmedabad Broach and Panch Kaira Surat Thana Ahmednagar East Khandesh West Khandesh Nasik Poona Satara Sholapur Belgaum Bijapur Dharwar Kanara Kolaba Ratnagiri	Matials 	35 4 19	· · · · · · · · · · · · · · · · · · ·	 	4		···· 4		
Broach and Panch Kaira Surat Surat Thana Ahmednagar East Khandesh West Khandesh West Khandesh Nasik Poona Satara Sholapur Belgaum Bijapur Dharwar Kanara Kolaba Batnagiri	Matials 	 4 19	 10	 8 	 4 			4 4 8	
Broach and Panch Kaira Surat Surat Thana Ahmednagar East Khandesh West Khandesh West Khandesh Nasik Poona Satara Sholapur Belgaum Bijapur Dharwar Kanara Kolaba Batnagiri	Matials 	 4 19	 10	 8 	 4 		4 	4 4 8	
Kaira Surat Surat Thana Ahmeduagar East Khandesh Wost Khandesh Nasik Poona Satara Sholapur Belgaum Bijapur Dharwar Kanara Kolaba Batnagiri	•	 4 19	 10	 8 	4			4 8 	
Suraš Thana Ahmednagar East Khandesh West Khandesh Nasik Poona Satara Sholapur Belgaum Bijapur Dharwar Kanara Kolaba Batnagiri		 4 19	 10	8			•••	8	
Thana Ahmednagar East Khandesh West Khandesh Nasik Poona Satara Sholapur Belgaum Bijapur Dharwar Kanara Kolaba Ratnagiri		 4 19						•••	
Ahmednagar East Khandesh Wost Khandesh Nasik Poona Satara Sholapur Belgaum Bijapur Dharwar Kanara Kolaba Ratnagiri		4 19	10 						
Ahmednagar East Khandesh West Khandesh Nasik Poona Satara Sholapur Belgaum Bijapur Dharwar Kanara Kolaba Ratnagiri		4 19	10 				79	93	
East Khandosh Wost Khandosh Nasik Poona Satara Sholapur Belgaum Bijapur Dharwar Kanara Kolaba Ratnagiri									
West Khandesh Nasik Poona Satara Sholapur Belgaum Bijapur Dharwar Kanara Kolaba Batnagiri	***				***			19	
Nasik Poona Satara Sholapur Belgaum Bijapur Dharwar Kanara Kolaba Batnagiri			3				30	32	***
Poona Satara Sholapur Belgaum Bijapur Dharwar Kanara Kolaba Batnagiri							30	0-	
Satara Sholapur Belgaum Bijapur Dharwar Kanara Kolaba Batnagiri			3		***		12	15	
Sholapur Belgaum Bijapur Dharwar Kanara Kolaba Batnagiri		***	37		***		168	205	
Sholapur Belgaum Bijapur Dharwar Kanara Kolaba Batnagiri							17	17	-
Belgaum Bijapur Dharwar Kanara Kolaba Batnagiri		***	2					2	
Bijapur Dharwar Kanara Kolaba Batnagiri			1				16	17	
Dharwar Kanara Kolaba Batnagiri					•••	60	6	66	-
Kanara Kolaba Ratnagiri									
Kolaba Ratnagiri			15			•••	17	32	
Ratnagiri	1	***	***						**
							***		-
Bombay Suburba	n District	***							
Bombay City									1.
		127							
	Total	. 23	70	8	4	60	349	514	
Total f		. 215	81		57		568	921	1
Total	tor 1988-39		Non-			-			

I-contd.

	Do	68				C	amels		
2	anđ								
Rabies	Other contagious parasitic Diseases.	Total	Other Osufes	Surra	Mange	Pleuro Pneumonia	Other Diseases *	Total	Other Causes
43	44	45	46	47	48	49	50	51	52
			1212/1	-				1. 307	
***		***	***	***	***			***	
	***	•••	***	***	***	***			***
3		3		***				***	
***		***	***		***	•••		***	***
		(C.		ĩ				
3		3	***						
1	***	1							
No.				***		160000			
8		8				***		•••	
25		95	***	***		***		***	
2		2							
1		1							and and an
4	• 3	7	-						
1	92	23	***	***					
3		3	***						***
***							***	***	
***			***		*		•••	•••	

***					***			1	and the second
			*				***		
				1			-	-	
52	25	77							
52	<u>\$</u> 3	75					1	1	
73	***	73				•	4	1	

TABLE

	-11-	All -		Cats	ANT A A	
Name of District		Pasteurellosis in Cats	Epizeotie Entritis in câts	Feline typhoid	Total	Other causes
1		53	54	55	56	57
hmedabad	1		1			
Broach and Panch Mahal		*****		*****		
TOACH ANG I AUCH MUMAN	£	******				
aira						
urat			*****	*****		
hana	***			·····		
hmednagar				*****	*****	
ast Khandesh	***					
Vest Khandesh			******		***	
				***	******	
asik	***					
oona		******	******			
atara		*****		******		
holapur				*****		
leigaum						
ijapur		297	149		446	*****
harwar		28			130	
anara				60	88	•••••
					******	******
olaba						
atnagiri	•••		*** ***			
lombay Suburban Distri	c\$	*****				******
Sombay City	•••					
	12 1					
Tota	1	325	149	60	534	
Total for 1988-39	9					
Total for 1937-38	8	•••••				

I-concld.

	is bare	Fo	wls			All Anin	nais.
gi Fowl Cholera	2. Ranikhet	Si Fowl Pox	g Other Discases	s Total	g. Other Causes	S Total (Contagious disease).	3 Total Other causes.
							_
	51			51		826	***
	1	11		12		333	
9		63		72		149	
5		25		/ 30	***	545	
	10		2	12	· · · ·	390	
46	645	. 118		809		3,263	
	82		6	88		549	
3	7			10	***	702	
	36			36		842	In succession
28	646			674		2,067	
134	309	14		457		1,898	
29	178	1	***	208		966	
	632	56		688		1,923	
 23	375	4	 8	410		1,710	
1.02				367	Street &	1,917	
***	366 479	1		497		1,014	
-		122.77					
26				26		537 670	
	**				in the second like	62 118	
				•••			19.00
303	3,817	311	16	4,447		20,420	
460	5,024	32	128	5,644		21,973	
789	3,920	199	234	5,142	***	18,413	

BP Bk Qa 3-4

TABLE

District.	and the second second	Name of disease against which inoculatio was under taken.	n	Method of inoculation.		Source of Product.	Number outbreak in which inocula tion was under- taken.
1		2		3		4	5
Infected Villages,							
Ahmedabad	***	Rinderpest		Serum alone		Imperial Veterinar Research Institute Mukteswar.	y 1
Thana		Do.		Do.	•••	Do	(
Ahmednagar		Do.		Do.		Do	. 3
East Khandesh		Do.		Do.		Do	. 1
Poona	•••	Do.		Do.		Do	8
Belgaum	•••	Do.		Do.	***	Do	. 1
Ratnagiri		Do.		Do.	•••	Do .	
						Total .	1'
Clean Villages. Thana		Rindernest		Serum alone			1993
		Ander past		Serum alone		Imperial Veterinar Research Institute Mukteswar.	y s,
						Total .	
Infected Villages							
Ahmedabad	***	Rinderpest		Goat Vi Vaccination.	rus	Bombay Veterinar College.	y
Broach and Po Mahals.	anch	Do.	•••	Do.		. Do	
Surat		Do.	+38	Do.		Do	
					+	Carried over .	

Summary of results of Preventive Inoculation in the

II.

Bombay Province during the year 1939-40.

Number of villages affected in these	Bovine population of affected	unin	r of an ocula ourse break	ed ted	Number	of ani ulated	mals i.	inocula	mber ted ar h diec disea	imals i of	
outbreaks.	villages.	Bovines	Equines	Others	Bovines	Equines	Others	Bovines	Equines	Others	Remarks
6	7	8	9	10	11	12	13	14	15	16	17
1	150	1			90	**	***	-			3226
6	1,050	23			350						(anter
2	1,410*			434			174				Lean !
1	1,400	3	•••		1						
3	242 900* }	6		253	90	***	858				
1	150*		***	12			193			1	10.95
3	760	• 3		***	93						Paris .
17	3,602 2,460*	36	-	699	483		663*			•	"Sheep and goats.
	22				6						
	22				6						net al .
8	4,050	159			598			2	•••		
11	4,510	68			2,763			1			
5	2,300	- 81			656				***		
24	10,860	251			4,017			3			

27

District. Maine of maine of against Method of inoculation. Source of product. in inoculation.	mber of bbreaks which ocula- on was inder- aken.
Infected Villages-contd. Thana Binderpest Goat Virus Bombay Veterinary Vaccination. Ahmednagar Do Do Do East Khandesh Do Do Do	
Infected Villages—contd. Thana Rinderpest Goat Virus Bombay Veterinary Vaccination. Ahmednagar Do Do Do East Khandesh Do Do Do	5
ThanaRinderpestGoat Vaccination.Virus Vaccination.Bombay College.Veterinary College.AhmednagarDoDoDoEast KhandeshDoDoDo	24
Vaccination. College. Ahmednagar Do. Do. East Khandesh Do. Do.	
East Khandesh Do Do Do	1
	90
West Khandesh Do Do Do	23
	20
Nasik Do Do Do	9
Poona Do Do Do	20
Satara Do Do Do	6
Belgaum Do Do Do	9
·Bijapur Do Do Do	1
Dharwar Do Do Do	8
Kanara Do Do Do	g
Kolaba Do Do Do	23
Ratnagiri Do Do Do	14
Total	

-

II—contd.

Number of villages affected in these	Bovine population of affected	unin in ce	r of an ch di ocula ourse break	ed ted of	Number	of ani	imals I.	Nun inocula whic the	nber ted ar h dies disea	1 of	
outbreaks.	villages.	Povines	Equines	Others	Bovines	Equines	Others	Bovines	Equines	Others	Remarks
6	7	8	9	10	11	12	13	14	15	16	17
24	10,860	251			4,017			3			
					3						
7	1,541	12			499		•••	1			
20	13,300	144			3,126	• •••					
22	4,700	209	•••		3,503			1			
20	12,429	233			3,470			2			
9	4,200	19	***		1,599						
20	7,294	103		7	3,012			1			
6	4,616	39			376						
9	6,508	71			1,126			1			
1	700	ц	•••		93						
8	8,350	70			685						
2	2,471	78			219			2			
23	5,300	227			2,320			14			
14	8,100	147			639			2			
185	85,419	1.619		7	24,494			37			

.

TABLE

District.	Name of disease sgainst which incelation was under- taken.		n	Method of inoculation		Source of product.		Number of outbreak in which inocula- tion was under- taken,	
1		2		3		4		5	
Clean Villay	es.								
Ahmedabad		Rinderpest		Goat V Vaccination.	ïrus	Bombay Veterina College,	ry	, 9	
Broach and Mahals.	Panch	Do.		Do.	•••	Do.		23	
Kaira		Do.		Do.		Do,		9	
Surat		Do.		Do.		Do	***	3	
Thana		Do.		Do.		,Do,		8	
Ahmednagar	•••	Do.		Do.		Do.		4	
East Khandesh	***	Do.		Do.		Do.	***	46	
West Khandesh	•••	Do.	•••	Do.		Do,		14	
Nasik	***	Do.		Do.		Do,		10	
Poona	•••	Do,	***	Do.		Do.		7	
Satara		Do.	***	Do.		Do.		20	
Sholapur	•••	Do.		Do.	•••	Do,		4	
Belgaum	***	Do.	•••	Do,		Do.		4	
Bijapur	•••	Do.	***	Do.		Do.		1	
Dharwar		Do.		Do.		Do.	***	5	
Kanara		Do.	***	Do.	•••	Do.		16	
Kolaba	•••	Do.	•••	Do.	•••	Do.	***	S	
Ratnagiri	•••	Do,		Do.	•••	Do,	***	6	
					Cin	Total	***	190	

II-contd.

Number of villages affected in these	Bovine population of affected villages.	in c	r of an ich die ioculat course tbreak	of	Number inoci	of ani ilated	mals	inocula	nber ted an h died diseas	imals l of	
outbreaks,		Bovines	Equines	Others	Bovines	Equines	Others	Bovines	Equines	Others	Remarks
6	7	8	9	10	11	12	13	14	15	16	17
	1,500		***		535		•••				
	7,675				2,355						
	410				350		144				
******	1,500		***		466			***			
	1,032				351				•••		
	9,831		***		920				***		
	35,100				6,560					Searce 1	
	7,844				1,713		maser				
	7,600		***		1,216						
	12,411				761 `						
	14,500				1,018						
	1,830				106						
	3,200				539				•••		
	1,346				205						
	4,900				1,493		***				
	4,325				877						
	2,300				1,336			3			
	2,000		***		166						
	112,404				20,471			3			

1-1-1-1-1-

TABLE

District.	i	Name of disease against which noculation vas under taken.	n -	Method of inoculation		Source of prod		Number o outbreaks in which inocula- tion was under- taken.
1		2		3		4		5
Infected Villages.	+							
Fhana	1.1			Sero-Vaccinati	on. 1	mperial Vete Research Ins Mukteswar.	rinary titute,	3
Poona		Do.		Do.		Do.		2
Batnagiri		Do.		Do.		Do.		8
						T	otal	13
Clean Villages								
Kaira	R	inderpest		Sero-Vaccinat	ion.		erinary stitute,	
Thana		Do.		Do.		Do.		
Sholapur		Do.		Do,		Do.	"	12300
Ratnagiri		Do.		Do.		Do.		
								-
							Cotal	

II-contd.

Number of villages affected in these	Bovine population of affected	unin in c	r of a ich di iccula course ibreak	ed ted of	Number	r of ar culate	d d	inocul	unaber ated a ch die disea	nimals d of	
outbreaks.	villages.	Bovines	Equines	Others	Bovines	Equines	Others	Bovines	Equines	Others	Remarks.
5	7	8	9	10	11	12	13	14	15	16	17
				Liber			a and			4 100	
3	707	30			627	***					
9	249				63	'					
8	4,950				80						
13	5,599	30			770						
							101			instan	
	310				40	***					
*****	22				22						
	7			***	ĩ			***			
	300				5						
	639]	74						

TABLE

Distri	ct.	Name diseas again whic inocula was und taken	se st h tion ler-	Method c inoculatio	of m.	Source of p	Number o outbreak in which inocula- tion was under- taken,	
1		2		8	1 2 2	4		5
Infected Vil	ages.						1.05	
Ahmedabad		Hæmorrh Septicæ:	agi c mia.	Serum alone		Imperial V Research 1 Mukteswar.	eterinary Institute,	3
Broach and Mahals.	Panch	Do.		Do.		Do.		6
Kaira		Do.		Do.	•••	Do.	***	1
Surat		Do.		Do.		De.		14
Thana	10	Do.		Do.	•••	Do.		19
Ahmednagar		Do.		Do.		Do,		15
East Khandesh	***	Do.		Do.		Do.		4
West Khandesh		Do.	•••	Do.	***	Do.		9
Nasik		Do.	•••	Do.		Do,		17
Poona		Do.		Do.		Do,		7
Satara		Do.		Do.		Do.		39
sholapur		Do.		Do.		Do.		12
Belgaum		Do.	***	Do.	***	Do.		87
Bijapur		Do.		Do.		Do.		10
Dharwar		Do,	***	Do.		Do.		64
lanara		Do.		Do.	•••	Do.		7
lolaba	•••	Do.		Do.		Do.		15
latnagiri		Do		Do,		Do,		13
							Cotal	342

II-contd.

Number of villages affected in these	Bovine population of affected	unin in co	ch die ocula ourse break	ed ted of	Number	of an ulated	imals 1.	Nu inocula whic the			
outbreaks.	villages.	Bovines	Equines	Others	Bovines	Equines	Others	Bovines	Equines	Others	Remarks.
6	7	8	9	10	11	12	13	14	15	16	17
3	900	11			103						oo aanta
6	3,290	61			175						
1	104	8			90						
14	7,850	74			1,116			1			1
19	5,325	90			929			. 1			
15	6,941 59*	177		2	1,978		59"				ala .
1	1,210	20			123				•••		
9	2,706	72			576			1			d mus
17	10,300	222			595						1.3.5
7	3,086	39			435		***	•••			1990
39	38,100	403			2,847		0.64+	2	•••	***	1
12	6,200	72			1,288		".				a line
87	70,450	025			8,953			14			City of
10	8,920 32*	152		6	1,395		82*	2			
64	48,060 40*	481	***	11	4,803	***	40*			4	and the
7	1,931	37	***		313		ol.				anion
15	3,411	53			547						in the
18	3,650	93			857			***			
242	2,91,734 131*	2,590		19	27,103		1,31*	21		4	* Shee & Goat

District.	Name of disease against which inoculation was under- taken.	Method of inoculation.	Source of product,	Number o outbreaks in which inocula- tion was under- taken.
			1. E. E. A. 2.	
1 .	2	3	4	5

Clean Villages.

Thana	Hæmor Septio	rhagi c Serum comia.	alone	Imperial V Research Mukteswar.	eterinary 2 Institute,	
Kanara	Do.	D	0,	Do.	3	
	Sugar Land		ar -		N. Julius	-
			Rent		Total 5	

Infected Villages.

Broach and Mahals.	Panch	Hæmorri Septicæ	nagi c mia.	Vaccination	 Imperial Research Mukteswar	Veterini Institu	ary ite,	1
Surat		Do.	•••	Do.	 Do			5
Thana		Do.	•••	Do,	 Do.			2
Ahmednagar		Do.		Do.	 Do.			2
West Khandesh		Do.		Do.	 Do			1
Nasik		Do.		Do.	 Do			3
Satara		Do.		Do.	 Do.			6
Sholapur	•••	Do.		Do.	 Do			2
Dharwar		Do.		Do.	 Do.			9
Stated in					-		_	-
entral			0			Total		31

Number of villages affected	Bovine population of affected	unin in co	of an ch die oculat ourse break	d ed of	Number o inocu	of ani lated		inoculat	nber o ed an died diseas	imals	
in these outbreaks.	villages.	Bovines	Equines	Others	Bovines	Equines	Others	Bovines	Equines	Others	Remarks.
6	7	8	9	10	11	12	18	14	15	16	17
	325				41			···		-	
	37	··· ,			29				•••		
	362				70						
				No.							
1	100	12		•••	18	***	•••		•••		
5	8,525	30			202			1			
2	300	2			42						
2	635	3	•••		144						ANT AND
1	1,026	9			97						
3	3,050	59			215						ayintouir Trio Imilit
6	5,100	25			318				•••		and and
2	1,300	17			605			***			AL STAT
9	3,400	25			591						al an a fit
31	18,436	189			2,232			1			

District.		Name disea again whic inocula was un taket	se st tion der-	Method o inoculatio		Source of	Number o outbreaks in which inocula- tion was under- taken.	
1		2		3		. 4		5
Infected Villa	ies.		22		13	1 and the		
Kaira		Hæmorri Septica	hagi e mia.	Vaccination	••	Mysore Ser tute, Banga	rum Insti- lore,	1
Broach and Mabals.	Panch	Do.		Do.		Do,		2
Dharwar	***	Do.		Do.		Do.	10-10-10-10-10-10-10-10-10-10-10-10-10-1	3
Ahmednagar		Do.		Do.	***	Do.		1
Thana		Do.		Do.		Do.		2
							Total	9
						Grand Total rrhagie S (Infected V).	of Hæmo-	40
Clean Villages	2.00							
Ahmedabad	•••	Hæmorrh Septicæ	nagie mia.	Vaccination		Imperial Research Mukteswar.	Veterinary Institute,	6
Broach and Mehals,	Panch	Do.		Do.		Do.		29
Kaira		Do.		Do.		Do.	and and a second	74
Surat	***	Do.		Do.		Do.		12
Chana		Do.		Do.		Do.		12
East Khandesh		Do.		Do.		Do.		2
West Khandesh		Do.		Do.		Do.		3
lasik		Do.		Do.		Do.		. 3
iatara	•••	Do,		Do.		Do.		9
holapur	***	Do,	•••	Do.		Do.		1
Belgaum	***	Do.		Do.		Do.		2
Bijapur	•••	Do.	•••	Do,	***	Do.		6
Dharwar	***	Do,	***	Do.		Do.		7
anara		Do,		Do.		Do.		4
Clean Village.	1				2.00		Total	113
Dharwar]	Hæmorrh Septicær	agic nia.	Vaccination	***	Mysore Seru tute, Bangalo	Trati	2
-training	hat						Total	2
			-		1	Grand Total o rrhagic Se (Clean Villag)	f Hæmo-	115

II-contd.

Number of villages affected in these	Bovine population of affected villages.	unin in c	r of a ich di iocula iourse tbrea	ied ited of	Number	of an culate	imals d.	inocul whi	amber ated s ch die e dise	nimals ad of	
outbreaks.	vinages.	Bovines.	Equines.	Others.	Bovines.	Equines.	Others.	Bovines.	Equines.	Others.	Remarks.
6	7	8	9	10	11	12	13	14	15	16	17
1	800	2	***		111						5620
2	1,100	24			197						
3	3,000	25			109						1
1	185	11			21	***					1 Jaco
2 -	365 -	6		·	139	***					
9	5,400	68			517						hundred
40	23,836	250			2,749			1			-
		1			al al		130				a lance
	2,784				737		***				
	11 100	Daireler.			210						
*****	11,137	and the second		***	516			***	***		Sec.
	25,300				2,239						
	5,406				900		***				
	2,225 ,				943				ave		
	299	•••			264	•••			***		
	1,200	***			53			•••	444		
	2,850			***	183						
	8,700		***	***	267	***	***	•••			
	300				86	***			***		
	2,000				120		***				
	4,400				504						
	4,700				500						
******	210			in	73						
	71,511				7,385	***				***	
	1,600		•••		117						
	1,600		***		117						
	73,111	***			7,502			***			
12.							and a				

and the

			I VILLET		The Card P Contract of Contract	
District.	Nar dis age wh inocu was t	ne of ease inst ich lation nder- en.	Method of inoculation		Source of product,	Number of outbreaks in which inocula- tion was under- taken.
1		2	3		4	Б
Infected Villages.	-					
Surat	Anthra	x	Serum alone	***	Imperial Veterinar Research Institut Mukteswar.	
Thana	Do.		Do.		Do.	2
Ahmednagar	Do.		Do.		Do.	1
Nasik	Do.		Do.		Do.	1
Snolapur	Do.		Do,		Do.	1
Belgaum	Do.		Do.		Do.	2
Dharwar	Do.		Do.		Do.	2
Kanara	Do.		De.	***	Do.	11
					Total	91
Infected Villages Dharwar	Anthra	x	Vaccination		Imperial Veterina Research Institut Mukteswar,	
Clean Villages.					Total	1
Fhana	Anthre	x	Vaccination		Imperial Veterina Research Institut Mukteswar.	ry 1
Ratnagiri	Do.		Do.	• • • •	Do.	1
Infected Villages.					Total	2
Surat	Black Q	uarter.	Vaccination		Imperial Veterina Research Institut Mukteswar,	су е, 2
Fhana	Do		Do.		Do.	1
hmednagar	De		Do.	***	Do.	108
West Khandesh	De	la	Do.		Do.	4
Nasik	Do)	Do.		Do,	
Poona	Do)	Do,		Do.	83
atara	Do)	Do.	***	Do.	
holapur	Do		Do.		De	95
Belgaum	Do)	Do.		De	34
Bijapur	Do		Do.		De	43
Dharwar .	Do		Do.		Do	57
Ratnagiri	Do		Do.		De	1
	131	1	State Barris			478

Number of villages affected	Bovine	unin in co	of ar ch dia ocula ourse oreak	ed ted of	Number inoc	of an ulated	imals l.	Nu inocula whic the			
in these outbreaks.	of affected villages.	TOTON I		toris la						THE REAL	
		Bovines.	Equines.	Others.	Bovines.	Equines,	Others.	Bovines.	Equines.	Others.	Remarks.
6	7	8	9	10	11	12	13	14	15	16	17
12 9											
1	1,500	1	•••		29						
. 2	755	7			90			***	***		
1	1,000	4			149						
1	500	6	4 ev		57		1				
1	300	2	***		105	***	***				
2	500	.11			304					•••	
9	1,300	18			85	***	•••		***	1	
11	2,580	140	me,		634			7			
21	8,735	169			1,453			7			
1	1,000	15			97					•	
1	1,000	15			97						
	300				82						
***	500				52	***					
	800			++.2	134	***					
2	350	13			37	•••					
		1							120	1 1267	
1	125	3	***		80	***					
109	48,870	503			14,261			5			
4	1,700	28	***	***	814			***	***	***	
13	8,800	72		**	549	***					
83	47,900	376			7,186	***		2			
37	36,000	131	-**	***	2,266	***		4	***		
95	63,969	519	ein .		12,392	***		1			
34	39,414	154	***	***	2,393	***	***	1			
43	25,950	219		***	4,055		- ···	14	***		
57 -	29,876	332	***		9,048	***		13	***		
1	500	21		449	7						
478	303,474	2,471		***	52,538	***		36			

Rp Bk Qa 3-6

ş

n n		TOT	0.000
a 14	4	KI	1.852

District.		Name of disease against which inoculation was under- taken.		Method of inoculation	L.	Source of product.	Number o outbreaks in which inocula- tion was under- taken.
1 01		2		3		4	5
Infected Villages.							
Sholapur		Black Quarter	24	Vaccination		Mysore Serum Insti- tute, Bangalore.	9
Bijapur		Do		Do.	-	Do	
Dharwar		Do		Do.		De	11
Satara		Do,		Do.		De	
Belgaum		-		Do.		De	11 5
Clean Will-						Grand Total-Black Quarter Vaccination	511
Clean Villages,						(Infected Villages).	
Ahmednagar Nasik	***	Black Quarter			***	Imperial Veterinary Research Institute, Mukteswar.	8
Poona		Do. /		Do.	***	Do,	3
	895	Do	•	Do.		Do,	-14
Satara		Do		Do.	-	Do	15
Sholapur	***	Do		Do.	***	Do	5
Belgaum	**	Do	-	Do.		Do	1
Bijapur		Do	•	Do,		Do	1
Dharwar	***	Do		Do.	***	Do	3
Clean Villages.						Total	60
iholapur		DI J O	1				
	••••	Black Quarter.		Vaccination		Mysore Serum Insti- tute Bangalore.	2
Dharwar	***	Do		Do,		Do.	
			1			the second second second	1
			1			Grand Total of Black	3
Infected Villages.						Quarter Vaccination (Clean Villages).	53
laira	***	Fowl Pox		Vaccination		Imperial Veterinary	3
urat	***	Do		Do.		Research Institute, Mukteswar,	
holapur	57.	Do	1	Do.	***	Do	1
Bijapur		Do	Ŧ	Do.	***	Do,	1
and so we have the second s		and the second		40.00		Do.	- 4
Ganara		Do		Do.		Do	1

Number of villages affected in these	Bovine population of affected	unin in c	of ar ch die ocula ourse break	ed ted of	Number	of an ulated	imals	Nu inocula whic the			
outbreaks.	villages.	Bovines.	Equite .	Others.	Boviness.	Equines.	Others.	Bovines.	Equines.	Others.	Remarks.
6	7	8	9	10	11	12	13	14	15	16	17
2	4,742	7			593			1			
4	2,050	34			421						
11	5,300	58		***	948						
11	5,000	103	***	***	510			2	***		
5	3,888	10			132			***		***	
33	20,980	212			2,604		+++	3			
511	324,454	2,683			55,142		+4.8	39			
		See.					F.S.				
*****	7,927			***	- 548						
	1,550		***		158		***			***	
	6,200				511				***		
	12,400		***		190			***			
	6,397				145				+++		
	274				93		See				
	150			in	52			***			
	755				529				***		
*****	34,753				2,225					***	
	1.38 645		1 B		1			1202			
	5,097		***		157				***	***	
	125				87	•			***		
	5,922				244	***	1 +1	***	***		
	39,975				2,469					***	
		A REAL	1	-			-			-	
3	2,900		***	71		***	1,161			22	377
1	150			17			130	***		8	1
1	700			20			60	-			
1	571			7			60	***	***		
2	60			18			17	***			10.795
8	4,381*			133			1,428		-4.5	30	*Fowls

Tel a

termination of the local division of the loc				
District.	Name of disease against	Method of		Number o outbreak in which
TABRI 108-	which inoculation was under- taken.	inoculation.	Source of Product.	inocula- tion was under- taken.
1	2	1 3	4 .	5
Clean Villages.				
Broach and Panel Mahals.	Fowl Pox	Vaccination	Imperial Veterinary Research Institute, Mukteswar.	2
Kanara	. Do	Do	Do	3
			Total	5
Infected Villages.				
sholapur	Fowl Cholera.	Sero-Vaccination.	Imperial Veterinary Research Institute, Mukteswar,	1
Solaba	. Do	· Do	Do	1
			Total	2
Olean Villages.				
Dharwar	Fowl Cholera.	Sero-Vaccination.	Imperial Veterinary Research Institute, Mukteswar.	1
			Total	1
Infected Villages.				
Vest Khandesh	Fowl Cholera.	Serum only	Imperial Veterinary Research Institute, Mukteswar.	1
oona	Do	Do	Do	1
			Total	2
	The state of the state		Grand Total	1,520

II-concld.

Number of villages affected	Bovine population of affected	unin in co	c of an ch die oculat ourse breaks	d ed of	Number ince	of an alated	imals 1.	inocula whic	nber ted an h died diseas	imals of	
in these outbreaks.	villages.	Boyines.	Equines.	Others.	Bovines.	Equines.	Others.	Bovines.	Equines.	Others.	Remarks,
6	7	8	9	10	11	12	13	14	15	16	17
							463			1	
*****	600	•••	•••	***	***		30.5			***	
	1,545						43	•••			
	2,145*				•*•		505				*Fowls
1	230			10			88		***	***	
1	800			26	**		19		***	4++	
2	500*	•••		36		•••	98		•••	***	*Fowla
	an et										
	96			•••			96				
	96*			,			96			417	"Fowls
								1.		1.13	
1	16			2		•••	14			1	
1	800			2			12				
3	\$16*			4			26			1	*Fowls
1,142	9,01,992 2,591 (7,938)	7,412		7254 1731	143,007		794† 2,1531	98		5† 31:	Sheer and Goats.

*

and the second

the state of the

	Veterinary	seistant	Number d	of in-pa uring th	tients tr ne year.	eated	Numbe	r of out- during
District.	Number of Vei Institutions.	Number of Veterinary Assistant Surgeons employed.	Bovines.	Equines.	Others.	Total.	Bovines.	Ęquines.
1	2	3	4	5	6	7	8	9
Ahmedabad	6	6	264	81	26	371	4,000	1,593
Broach and Panch Mahals.	6	6	239	71	18	328	4,747	1,549
Kaira	6	6	297	23	2	822	5,897	615
Surat	6	6	209	46	11	266	4.877	955
Thana	5	5	7	4	8	19	3,139	788
Ahmednagar	8	8	91	9	17	117	11,955	1,135
East Khandesh	12	12	158	28	6	192	27,360	2,642
West Khandesh	8	8	61	26	6	93	12,683	3,583
Nasik	7	7	151	44	63	258	11,150	1,381
Poons	7	7	434	67	62	563	11,085	785
Satara	11	11	* 132	8	5	145	14,610	645
Sholapur	7	7	414	66	10	490	8,981	1,170
Belgaum	6	6	313	40	29	382	9,979	501
Bijapur	8	8	52	6	2	60	11,403	1,044
Dharwar	9	9	189	9	14	212	10,182	342
Kanara	3	3	111		2	113	3,512	13
Kolaba	3	3	7	1	1	9	1,992	118
Ratnagiri	2	2	30			30	1,677	10
Total	120	110	3,159	529	282	3,970	159,229	18,868
Total in 1938-39	120	120	3,219	650	313	4,182	160,046	20,200
Total in 1937-38	116	116	3,160	624	290	4,074	149,427	18,441

Statement showing the number of animals treated and castrated at

patients the year.	treated	the the	pplied not	0	astration	s perform	ed.		1
0 Others.	i Total.	Grand total of in and patients treated during year.	Total number of cases supplied with medicine but not brought to institutions.	Bovines.	Equines.	Others.	Total.	Receipts.	Expenditure.
10	11	12	13	14	15	16	17	18	19
								Rs.	Rs.
2,856	8,449	8,820	1,132	51	6	56	113	9,525	8,02
1,430	7,726	8,054	1,191	494	8	18	520	6,359	7,22
890	7,405	7,727	1,314	6	2	7	15	6,180	6,40
1,743	7,575	7,841	1,583	402	19	337	758	7,146	7,81
1,806	5,733	5,752	1,059	237	1	2	940	8,259	8,34
2,930	16,020	16,197	9,607	5,913	3	33	5,949	9,448	9,10
5,968	35,970	36,162	2,081	2,681	360	23	3,064	15,612	17,69
3,007	19,273	19,366	3,022	779	595	15	1,319	10,646	11,07
2,403	14,934	15,192	1,199	1,979	95	19	2,087	10,107	12.02
3,108	14,978	15,541	1,999	3,202	2	30	3,234	12,623	11,98
2,795	18,051	18,196	3,349	3,445	9	158	3,612	12,598	12,59
3,669	13,820	14,310	1,510	3,709	9	175	2,893	9,298	8,87
3,892	14,372	14,754	2,636	2,358	15	496	2,859	10,303	10,22
3,659	16,106	16,166	2,756	5,292	30	1,092	6,414	14,601	9,84
3,372	13,896	14,108	883	1,983	17	950	2,950	18,509	12,60
413	3,938	4,051	2,318	112		27	139	4,498	4,280
408	2,513	2,522	1,254	121	2	4	127	9,627	3,621
365	9,052	2,082	1,766	154		3	157	8,265	3,077
44,714	222,811	226,781	38,659	31,918	1,103	3,429	36,450	1,72,604	1,64,784
13,174	223,420	227,602	34,957	33,890	1,010	3,051	37,951	165,748	167,321
38,333	206,201	210,275	31,481	32,884	993	2,662	36,539	147,236	151,075

the Veterinary Hospitals and Dispensaries during the year 1939-40.

47

III.

				Veterinary nployed.	isited by urgeons.		Castrations	perform	ed.
, I	Distri	iot.		Number of Veterina Assistant Surgeons employed	Number of villages visited by Veterinary Assistant Surgeons.	Bovines.	Equines.	Others.	• Total.
	1			2	3	4	б	6	7
	15								191 6
Alemandahad				6	855	710			100
Ahmedabad				0	600	140	5	18	163
Broach and P	anch	Mahals		6	643	419	3		492
Kaira .		-	***	6	380	12			12
Surat .	.,			6	608	420	2	15	437
Fhana .		***		5	690	304	15		319
Ahmednagar				8	1,208	2,973	4	2	2,979
East Khandes	h			19	1,(21	1,497	45	1	1,543
West Khande	sh		***	8	1,009	1,278	29	53	1,360
Nasik .		***		7	751	937	18	8	958
Poona .				7	805	843		67	910
Satara .				. 11	. 1,124	1,022	4	9	1,035
Sholapur .			***	7	634	1,554	2	118	1,674
Belgaum .				6	810	500	109.45		
Bijapur				8	871	592 3,223	11	297	1,200
Dharwar .			-	9	977	2,144	7	899	3,629
Kanara .				3	686	2,144	3	226	2,373
T-3-5-				3	494	228	*0*	10	238
Ratnagiri .				2	305	336 294	***	1	337
ACCE STOR				-	300	7094			294
		Tota	1	120	13.561	18,516	148	1,219	19,883
	Tota	al in 1938-3	9	120	17,942	13,580	73	٤66	14,519
	Tota	al in 1937-8	8	116		12,174	105	503	12,789

Statement showing the number of animals treated and castrated by

Tres	ted for cor	atagions d	iscasos.	Treate	d for non-	contagious	diseases.	astrations reated.
	1. Sap	Single's	144254.2	in the second		Frank	1993	of ci
Bovines.	Equines.	rts.		les.	Jes.	ź		otal number of castnations performed and cases treated.
		Others.	Total.	Bovines.	Equines.	Others.	Total.	Total
8	9	10	11	12	13	14	15	16
								(States of
1,582		1	1,583	1,159	112	63	1,334	3,080
2,014		14	2,028	1,025	283	119	1,490	3,870
941		240	1,181	1,414	18	8	1,440	2,633
161		93	254	2,002	212	50	3,264	2,055
906	19	2	227	626	196	38	860	1,406
1,421	3	145	1,569	1,632	114	86	1,832	6,380
2,051		43	2,123	3,439	237	95	3,764	7,430
2,661	5	78	2,744	2,818	595	119	3,632	7,636
9,889		30	2,919	1,711	153	50	1,914	5,791
1,226	1	153	1,380	1,236	57	66	1,359	3,649
431		93	524	4,769	117	293	5,119	6,678
1,005		200	1,205	1,925	89	73	2,087	4,966
923		64	987	2,783	51	92	2,996	5,113
1,644		307	1,951	2,989	158	168	3,315	8,895
1,585		89	1,674	5,770	36	192	5,928	9.975
2,819		139	2,951	1,916	1	12	1,229	4,418
1,365	14		1,379	1,062	14	88	1,164	2,880
884	***		884	251		1	252	1,430
			The C		-		Tokono and	and the second
25,801	71	1,691	27,563	37,820	2,443	1,476	41,739	89,185
43,642	233	2,491	46,366	29,824	1,906	1,303	33,033	93,918
19,479	130	932	30,541	24,492	1,658	1,119	27,262	60,585

Veterinary Assistant Surgeons on tour during the year 1939-40.

IV.

SM Bk Qa 3-7

Self- Labora	ind.	Num	ber of anim treated.	als	Num	ber of anims castrated.	ls
Name of District.		Bovines.	Equines.	Others.	Bovines.	Equines,	Others.
Ahmedabad		8,048	1,885	3,099	191	11	74
Broach and Par	ach	9,426	2,015	1,674	913	11	18
Mahals. Kaira		9,765	715	1,104	18	2	7
Surat		9,038	1,346	1,995	822	21	352
Thana		4,534	1,105	943	465	16	1
Ahmednagar		20,196	1,402	3,526	8,886	7	35
East Khandesh		36,193	3,186	6,294	4,178	405	94
		21,862	4,665	3,497	2,057	554	68
West Khøndesh		17,845	1,710	2,627	2,916	113	16
Nasik	444			3,739	4,045	3	97
Poona		16,495	955	1. 1. 253,60	4,467	13	167
Satara	***	23,804	821	3,598	Construction of the second		293
Sholapur		15,045	1,406	4,335	4,263	11	1 mil
Belgaum		17,282	545	4,576	3,250	26	783
Bijspur		21,495	1,474	4,848	8,515	37	1,491
Dharwar		20,702	403	3,862	4,127	20	1,176
Kanara		10,153	15	619	340		37
Kolaba		5,962	159	535	457	2	5
Ratnagiri		4,864	14	400	448	*****	3
Bombay Suburban	•••	676	26	1,033	76		1
Bombay City						*****	
Tot	al	273,385	23,946	52,394	50,434	1,951	4,64
Fotal for 1938-	-39	. 971,135	34,088	51,254	47,470	1,083	3,91
Total for 1937	-38	. 235,911		43,758	45,058	1,098	3,16

Statistics of castrations and treatments performed in the

	- Seal		population	Live Stock		
Remarks.	Others†		Equines.		es.	Bovin
	Males and emales.	olts, Fillies, Mules and Donkeys. H	Females.	Males.	Females.	Males.
Census figures live-stock for year 1939-40 are	139,193‡	13,5621	3,195	2,846	330,500	198,914
yet available her figures for the ye 1934-35 have be	118,707:	5,756;	3,141	3,218	274,880	269,756
repeated.	82,701:	5,842	978	675	284,127	177,866
Camels.	128,601;	5,4961	547	1,476	209,935	184,038
Separate figures "Males" "Females" are avilable.	69,215;	447:	199	1,886	244,372	275,531
	415,143;	9,651;	8,034	6,968	367,402	400,552
	223,751;	7,7941	1,812	6,200	307,962	312,052
	153,109;	4,843;	1,744	10,061	216,924	251,010
	274,220;	5,7091	3,029	7,293	329,629	355,931
	383, 590;	6,783;	4,057	4,149	329,767	359,197
	426,5501	3,6341	2,854	2,861	376,085	309,701
	372,870;	5,0731	3,513	2,916	241,584	255,261
	325,030‡	8,7291	1,775	1,614	331,569	273,311
1	380,097:	5,7581	3,235	2,600	265,662	239,554
	185,464:	4,819;	1,013	1,494	318,528	289,930
	3,185:	116;	34	42	134,409	136,996
	36,662;	613;	236	441	177,757	196,993
	55,2491	8891	70	146	300,633	378,696
	6,6341	491;	30	478	22,321	10,817
	19,875:	48:	210	4,305	28,587	9,445
	3,792,8461	86,053:	39,706	61,669	5,092,983	4,868,561
	3,792,846	86,0531	39,706	61,669	5,092,983	1,868,561
	3,792,846	86,058	39,706	61,669	5,092,988	4,868,561

Bombay Province during the year 1939-40.

V.

1

Statement showing the numbers of approved bulls at stud

						100			N	umb	er of appr	oved	bulls
		Pre 1st /	sen pri	t on t 1939.	0	btain	ed du	tring the	e year.		Casualti the		ring
				nder H. E. the Improvement	Nu	mber		Avera paid 1	ge Pri	ice ead.			
Name of District.		Property of Government.	Property of Local Bodies.	Gift Bulls working under H. Viceroy's Cattle Improv Scheme (Others).	Property of Government.	Property of Local Bodies.	Others (Gift Bulls).	Property of Government,	Property of Local Bodies.	Others (Gift Bulls).	Property of Government.	Property of Local Bodies.	Others (Retired or died).
				11/2				Rs.	100		True I	-23	T
Sholapur		1.1		1	32			1.4.0.			45*		
Satara		}86{		26	31		9						1
Ahmednagar			***		2		2				2	***	1
Poona		1	11	2	4				•••			***	
Thana		11		16	8								9
Kolaba		1		6	5				••••	1313	5*		
East Khandesh		28		46	9								6
West Khandesh		18		45	5		2			1.19	2+3*		23
Nasik		14		2	5			9	•••	0	2	***	4
Ahmedabad		37			4		2	150-0-0	***	170-0-0	2		2
Kaira		1		3				Rs. 1		Rs. 17	15*	***	
Broach and Par Mahals.	ich	8	••••	10	4			-	•••	B			
Surat		4		11			4		R. C.	1.11	1996		
Dharwar		50		13	-27		7				2*	***	5
Bijapur		1		3	2		1				27*	***	4
Belgaum		15		94							***	***	***
Kanara		Pate		1							11*	***	16
Ratnagiri			***	2				1 mg			•••	-	***
Bombay Suburban			***	6				3 50	***		***	***	1
Total		274	11	010			-				***	***	1
Total for 1938-89	***			217	138	***	27				122		74
2.0001 111 200.000			***		•••		***						
Total for 1937-38										THE R			

* Retired.

VI-A.

in the Province of Bombay during the year 1939-40.

	Froperty of Local Bodics.	Others (Gift Bulls).		Property of Government.	bull bull bull bull	ance		cows over 3 years according	be maintained at one per vs.	dremonts.	Number of cows covered during the year,
		Others (Gift Bulls).	Total.	Property of Government.	perty of Local Bodies.	Gift Bulls).		cows over 3 years	maintained	drements.	ws covered during
55					Prol	Others ((Total.	Population of cows over Census.	Required to be hundred cows.	Short of requirements.	Number of co
66			Seale States	Rs.				1922		1	
55	***				1			84,599	846	780	2,250
			66		***			1,34,137	1,349	1,272	1,000
36	•••	34	70		***	1	BRC.	2,00,633	2,007	2,003	30
2	•••	3	4			172	196.0	1,35,792	1,358	1,343	
4	11	***	15		***	1.2%		1,22,594	1,926	1,203	235
14	•••	9	23			Trank.		88,372	884	878	41
6	***		6		***	1		1,05,385	1,054	P997	
32	•••	23	55					76,837	769	705 -	869
21		43	64	5-10		14	70,785-11-3	1,57,701	1,577	1,560 J	
17		***	17	Rs. 17,313-5-10		Rs. 53,472-5-4	785-	74,570	746	718	
26		2	28	. 17,		. 53,	. 70	25,673	257	263	
1		3				Rs	Rs.	85,476	855	840	2,166
6		9	15	Sell's			a and		535	523	
2		10	12		***		1	53,454	972	- 906)	
50		16	5 66	1		-	1		865	858	
3		1	6 7					85,443		755 -	1,652
. 4	+++	1	8 15	3			205	62,510		625	
	***	-	1 1	1			312.0	1,21,766	1 1 1 1 1 1	1,217	
		2	1	1		-	-	5,023	1000	46	
			5	5			-1/-		1	- 17,484	8,25
290	-	1 17	0 47	1				17,94,74			
				0		. 1					
				35		64	-				

•								Nun	aber of a	.p p rov	ed bulls
		Presen	t on 1st . 1939.	April		Obtai	ned du	aring the) year,		Casual
		et.	lies.		N	lumber.		Avera	ge price er head	paid	ont.
Name of District.		Property of Governmet,	Property of Local Bodies.	Others. (Gift Bulls.)	Property of Govern- ment.	Property of Local Bodies,	Others. (Gift Bulls.)	Property of Govern- ment.	Property of Local Bodies.	Others. (Gift Bulls.)	Property of Government.
Sholapur		4						Rs. 100			
East Khandesh		1						100		•••	
Ahmedabad		8	**•		1			100	•••		
Kaira		6		17		•••		100			3*
Broach and Pane Mahals.	h	2			3			100	***		3*
Surat		1	•••		1			100			
Dharwar		4					1	100		***	I,
Belgaum .		8			•			100			5*
Total .		28		17	4		1				19*
Total for 1938-39		19			•••				•••		
Total for 1937-38		19			•••					***	**

Statement showing the numbers of approved male buffaloes

* Retired.

1	1	1:1	1	4	I	i	1	i	1	1 5	Property of Local Bodies.	ties during year.	at stud.
:	1	00	1	1	1	1	œ	- 1	I	1	Others. (Gift Bulls.)	iring	
1	ł	20	co	60	1	10	60	co	1	. 0	Property of Government.	Bals 31	1
1	1	1	ł	I	1	1	1	1	1	1	erty of Local Bodies.	unce in st Mar	Part in
:	I	10	ł		1	1	9	1	1	1 0	Others. (Gift Bulls.)	Balance in hand on 31st March 1940.	12
1	.1	30	cu	44	1	KQ	IJ	8	H	4	Total.	0. 0.	
:		1		37-14	Rs	, 1,799-8-0,		2.4.1		1	Property of Government.	H	Net
:	;	1.1.1	:	1	1	+	1	1	1	1	Property of Local Bodies.	maintenance of stud bulls.	cost for the i
:	1	- 1		1	1	1	1	:	11	. 1	Others. (Gift Bulls.)	nance bulls.	or the
1	1				Rs	. 1,799-8-0.				. 4	Total.	lo	year
:	1	6,54,014	1,10,547	86,813	38,084	76,834	1,28,436	97,231	78,603	37,467	Population of she-buffaloe according to Census.	s over	3 years
1	1	6,543	1,106	868	381	769	1,285	973	786	375	Required to be maintained per hundred she-buffaloes.		Num
3	1	6,514	1,103	865	380	767	1,973	970)	785	371	Short of requirements.		Number of bulls.
:	1	2,527	-	337		040,2	0.00		50	100	Number of she-buffaloes of the year.	overed	during

55

VI-B.

TABLE VI-C.

			Nu	mbe	r on 193	1st 9.	Apri	1	Ob	tain	ed d yea	uring r.	the the	
			но	orses	.	Do	nkey	в,	Ho	rses	.	Dor	nkey	8.
	Provinca.	Andrew Manual Stant	Property of Government.	Property of Local Bodies.	Others.	Property of Government.	Property of Local Bodies.	Others.	Property of Government.	Property of Local Bodies.	Others.	Property of Government.	Property of Local Bodies.	Others.
Bombay														
	Total		-											
	Total for 1938-39	•••												
	Total for 1937-38	•••												

Statement showing	numbers of approved Horse and Donkey Stallions	
at stud in	the Province of Bombay during 1939-40.	

C	asual	ties d yea	turing r.	; the		в	alanco	e on 3 1940	list M	arch		Numi mares c		Popul of M	Population of Mares.	
н	orses.		Do	nkeys		Ho	orses.		Do	nkeys.		Horses.	Don- keys.	Horses.	Don- keys	
Property of Government.	Property of Local Bodies.	Others.	Property of Government.	Property of Local Bodies.	Others.	Property of Government.	Property of Local Bodies.	Others.	Property of Government.	Property of Local Bodies.	Others.					
***													5	·		
•••																
												1				

TABLE VII.

			hows	1.	Total	number	of stocl	c present		
Name of 1	District-		Numbar of cattle fairs and shows held.	C.W.	ocks.		Young stock.	Buffaloes.	Camels.	ers.
			held	Bulls.	Bullocks.	Cows.	Tou	Buff	Can	Others.
Ahmedabad	l Distric		4	-						
Vantha			1					•••	64	1,141
Thana 1	District.				mart		N. Sape	19.23		
Mhasa	•••		1	1,000	5,500	150	500	700		100
West Khand	sh Dist	rict.	2.6							
Kasara				6	30	20	15	4		25
Talve		***	1	0	8	4	6			7
Chichpada	***	***	1	8	4					Allowed -
Shirpur	***		1	20	200	25	15	15		150
Dahiwat	•••	***	1	6	20	5				1
	 District.									
		3.54				. 4		3		10 0 0 0 0 0 0 0 0 0 0 0 0 0 0 0 0 0 0
Dabhadi	•••		1	3	13			2		49
Denewadi			1	. 25	24					
Poona .	District.			1.	1.12				Par 4	
Baramati			1	5					S	3
	 District									
Islampur				1,500	1,000	100	200	100		
"Wadjai" fa	in at Dat		1	460	78		62			
"Borjai" fa	ar at Pat	IS DRI.	1	305	195		100		***	
Show at Um	hrai		1	18	70	12			-	***
Brahmapuri	m.g)	•••	and the second	2,600	1,450	75	750	100	***	25
Tandulwadi		***		1,500	1,200	75	600	100		25
Khanapur	***	•••	1	500	1,500	500	500	900		6,000

Abstract of Particulars regarding Cattle Fairs and Shows held during the year 1939-40 in the Bombay Province.

sM Bk Qa 3-8

	101		Average pric	e of animal	s sold.			that
Name of Distric	t.	Bulls	Bullocks.	Cows.	Buffalœs.	Camels.	Amount realised in fees.	Total number of animals competed for prizes.
Anmedabad Distr	1-4	Rs.	Rs.	Rs.	Rs.	Rs.	Rs.	
Anmenaloud Distr	tat.	1221		19 24				
Vantha				*****		100	•••	***
Thana District.								
Mhasa		30 to 50	40 to 60	15 to 25	20 to 50			
West Khandesh Dis	trict.							
iasara		100	50	30	60	- MARINA	18.70	100
Calve								9
Chichpada								1
shirpur		15	50	20	40			
Dahiwat			*****			***	1.000	33
Nasik District.								
Dabhadi								
Denewadi				*****	*****		***	35
					*****	***	•••	43
Poona District.								
Baramati							***	1
Satara District.								
slampur		60 to 250	40 to 200	20 to 80	30 to 80			
'Wadjai'' fair at Pat	khal.	80	50		00 10 30	•••	***	
' Borjai '' fair at Bor	gaon.	90	60			***	30	***
Show at Umbraj							25	
Brahmapuri		75	40	30	40	***	***	
Fandulwadi		75	40	- 45	40 40	***	***	10
Khanapur		100	50	30	OP	***		100

		Prize me	oney provide	d,		
Name of District.	From Provincial funds.	From local funds.	From other sources.	Total.	Amount actually awarded.	No. of medals awarded.
	Rs.	Rs.	Rs.	Rs.	Rs.	
Ahmedabad District						A mark
Vantha						
Thana District-						
Mhasa						
West Khandesh Distri	iet.					
Kasara	50 0 0			50 0 0	35 0 0	6 3-10*
Talve	16 15 0		*****	16 15 0	16 15 0	2-21
Chichpada						
Shirpur						
Dahiwat						
Nasik District.						
Dabhadi	125 0 0			125 0 0	10 0 0	
Denewadi	26 0 0			26 0 0	26 0 0	
Poona District.		and the second	13/12/4			
Baramati	10 0 0			10 0 0	10 0 0	
Saiara District						
Islampur					*****	
"Wadjai" fair at Pa	tkhal			******		
"Borjai" fair at Bo		1				17
Show at Umbraj	20 0 (20 0 0		
Brahmapuri				38 0 0		2
Tandulwadi			38	10 0 0		5
Khanspur			10	10 0 1		1 1 1 2

Prizes.

tCertificates.

		shows		Tot	al numt	per of sto	ock presen	t.	
Name of Dis	strict.	Number of cattle fairs and held.	Bulls.	Bullnocks.	Cows.	Young stock.	Buffaloes.	Camels.	Others.
Salara Distric	t—contā.								
Ped		1	500	1,200	100	400	300		3,000
Audumber		1	120	83	40	85	2	***	
Mhaswad		1			155	***	104		
Nagoba		1	3,4		1,020		302		
						1 ale	102		
Shingnapur		1	14	9	5	3			[499]
Anewadi		1	1,000	1,500	30	50	50		40
Ladegaon		1	50	25	25		•••		55
Fadtarwadi		1	345	287	154	58	65		17
Sholapur Di	strict.								
" Gadda '' fi Sholapur,	ir at	1	1,200	400	300	300	200	***	500
Animal Sho Sholapur.	ow at	1	25	40	20	10	10		202
Tembhurni		1	41	20	10	5	4		
Ropale		1	20	25	15	10	20		***
Kartiki fa Pandharpur.	ir at	1	1,000	400	200	300	100		1,500
Show at Pandh	arpur	1	180	50	150	120			
Malsiras		1	37		35	21			1

-

			1 40	Average p	rice of anir	nals sold.			that
Nam	e of Dist		Balls.	Bullocks,	Cows.	Buffalees.	Camels.	Amount realised in fees.	Total number of animals competed for prizes.
		-	Rs,	Rs.	Rs.	Rs.	Rs.	Rs. a. p.	
Satara 1	District—	contd.			1		Routh	Parajie	
Ped		. . .	100	50	12	42	k		
Audumber			80	90	25	45			277
Mhaswad			******	*****	*****			817 0 0	and a second
Nagoba					i			1,846 0 0	} 87
Shingnapu	r							3 14 0	31
Anewadi			100 to 150	40 to 60	5 to 20	50 to 60			
Ladegaon	#		*		******				150
Fadtarwadi	•••		85	60	35	50		***	61
Shotapu	r Distric	rt.							
" Gadda " Shelapur.	fair	at	100 to 200	125 to 300	15 to 80	40 to 150			200
Animal Sholapur.	Show	at							300
Tembhurni									10
Ropale									16
Kartiki Pandharpu	fair r.	at							
Show at Pand	lharpur	1	00 to 200	100	100	75 to 100			500
Malsiras							• •••		101

		1		Prize m	ioney provi	ded.		
Name of I	District.		From Provincial funds.	From local funds.	From other sources.	Total.	Amount actually awarded.	No. of medals award.
19.41	11-14	1	Rs.	Rs.	Rs.	Rs. a. p.	Rs. a. p.	
Salara Distri	et-conte	a.,				1		
?ed								•••••
udumbar			125		•••••	125 0 0	45 0 0	2
Ihaswad	***			300		300 0 C	289 0 0	
Nagoba				300		au 0 0 C	200 0 0	
Shingnapur	***	***			100	100 0 0	75 0 0	2-2*
Anewadi				*****				
Ladegaon			11 2 0			11 2 0	11 2 0,	8.10*
Fadtarwadi					10	10 0 0	10 0 0	
Sholapur	District.							
"Gadda " Sholapur.	fair	at	11 4 0		375	386 4 0	115 0 0	32
Animal Sholapur.	Show	at			300	300 0 0	125 0 0	30
Tembhurni					22	93 0 0	6 0 0	
Ropale	•				25	25 0 0	700	
Kartiki Pandharpu	fair 1r.	nt						
Show at Pan	dharpur		200	215	35	450 0 0		{ 20-91 21
Malsiras					69	69 0 0	69 0 0	1

* Certificates. * † Prizes. ‡ Shields.

		shows		T	otal nur	nber of s	tock pres	ent.	
Name of Dis	triet.	Number of cattle fairs and held.	Bulls.	Bullocks.	Cows.	Young stock.	Buffaloes.	Camels.	Others.
Belgaum Dist	rict.					Pro la			
Yedur			1.400	1.00					1.
Nandi	***	1	1,400				25		16
Runnur		1	800	600 1,200			10		13
Athni		1	500	1,200	300		15		16
Kokatnur		1	25	25	20	i fan arres			2
Mangsuli		1	400	1,000	300			•••	25
Yellamma Fair Saundatti.	at	1	***	2,000					***
Yadvad		1	700	900	50	100	25		100
Bijapur Distria	t.								100
Bijapur		1	300	9,900	1,000	1,000		10	Per Legite
Dharwar Distru	et.								
Gumgol		1	1,200	1,500	1,000	500	600		
Shirhatti		1	1,500	1,500	600	500	300		
Savadi		1	300	500	50	100			
Hosaritti	***	1	2,000	8,000		i sure l		***	
Kudal		1	500	2,000	25	100	20		The second
Agadi		1	25	1			***		
lattimattur		1	75	125					
Devargudda		1	650	600	1,100	1,500			in a
lattihalli		1	1,500	3,000	500	1,000	100		and the state
labli	~	1	100	400					Halim
Kanara District.						2 and		it's news	
okarn		1				38	76		0.744
Total	5	2	26,363	49,578	8,274	10,025	3,352	74	13,012
		-	4,1 46			all and a			
Total for 1938-39	4	0	27,475	56,170	5,520	9,883	2,870		10,920
Total for 1937-38	27		30,983	30,208	5,815	7,396	2,546	-	5,027

Tall in				Average pri	ce of anima	ls sold.			that
Name of I	District.		Buffs.	Bullocks.	Cows.	Buffaloes.	Camels.	Amount realised in fees.	Total number of animals competed for prizes.
			Rs.	Ra.	Rs.	Rs.	*Rs.	Rs. a.	
Belgaum 1	District.								
Yedur			75	60	25	30			/103
Nandi		***	75	50	25	30			50
Kunnur		***	60	50	20	25	***	***	100
Athni	***		200	10	75				430
Kokatnur	***		100	75	50	*****	***		
Mangsuli				*****	******	*****	***		50
Yellamma Saundatti.	Fair	at	*****			*****			***
Yadvad			50	75	25	50	•••		50
Bijapur 1	District.							1 Tolary	
Bijapur			200 to 250	150 to 200	25 to 40	40 to 60			158
Dharwar	District.							335	
Gumgol			50 to 200	40 to 150	20 to 60	60 to 150			
Shirhatti		***	50 to 200	50 to 200	25 to 100	40 to 100			45
Savadi			60	90	30				
Hosritti	***	***	150 to 200	350 to 400			***		300
Kudal			125 to 150	200 to 300	15 to 30	40 to 60	***		
Agadi		***							25
Hattimattur			·				***		200
Devargudda			40	60	30				100
Rattihalli		***	75	60	25	40			180
Hubli			35 to 75	40 to 200			•••		500
Kanara	District,							State Lat	
Gokarn		***			25	55			
	Total							2,438-14	4,453
Total f	or 1933-39		e	- A				2,116-0	2,148
Total f	or 1937-88	***						2,870-0	1,126

100 2 ...

65

				Prize	money pro	vided.						
Name	of Distric	sb.	From Provincial funds.	From local funds.	From other sources.	Trated	+UBMI.		Amount actually awarded.			No. of medals awarded.
in trail	STR.		Rs. a. p.	Rs.	Rs.	Rs.	a. 1	0.	Rs.	R.	p.	
Belgaun	n Distric	t.				199						
Yedur					200	200	0	0	200	0	0	
Nandi					100	103	0	0	100	0	0	
Kunnur					150	150	0	0	150	0	0	
Athni			75 0 0	50	50	175	0	0	173	0	0	32•
Kokatnur	***	•00								-		
Mangsuli				25		25	0	0	25	0	0	33
Yellamma Saundatti.	Fair	at		Pass					****			
Yadvad				******	100	100	0	0	100	0	0	
Tillanna	Distant											
Bijapur	T10001 000		50 0 0	118		168	0	0	168	0	0	19
Bijapur			0000									
Dharwar	Distrio	h				1						
Jamgol		***						3	***	**		
Shirhatti				100		100	0	0	90	0	0	5
Savadi										••		
Hosritti			50 0 0		42	92	0	0	92	0	0	33*
Kudal					·							
Igadi			25 0 0			25	0	0	2	0	0	2*
lattimattur'					55	55	0	0	29	0	0	11*
Devargudda				110		110	0	0	110	0	0	a cantil
Rattihalli	14.00			50		50	0	0	50	0	0	12-27†
Iubli	***										36	
Kanara 1	District.	u I				1000						
lokarn					****							*****
		-						-				210M
	Total	***	795 5 0	968	1,681	3,444	5	0	2,178	9	0	41† 92* 2‡
Total fo	r 1938-39		356 0 0	885	1,243	2,434	0	0	1,403	0	0	113M 57: 4†
Total fo	r 1937-38		284 0 0	834	616	1,334	0	0	1,187	0	0	18M 42†
		234	Starting .	See . The	D GLAD WINT		17	+	er i t		1	

AP Bk: Qa 3-9

	1	Num	ber o	of recog	nised	slaug	hter h	ouses	for	elaughter	N	umber
	()	Cattle buffal	and oes.	Sheep goa	and ts.	Pige	5.	Oth	ers.		-	
Name of District.		ment.	Bodies.	ment.	Local Bodies.	ment.	Bodies.	ment.	Local Bodies.	ar of unlicensed		Bulls and Bullocks.
and the second la		Government.	Local 1	Government.	Local 1	Government.	Local 1	Government.	Local 1	Number houses.	Cows.	Bulls
Ahmedabad		1	1		1						9,705	10,411
Broach and Pan	ch		4		3					25	6,795	4,193
Mahals.	1			1						1		0.911
Kaira			6		10	***	***	***		2	536 777	2,304 382
Surat	***	***	3	***	3	***		***		***		1.1.1.1
Thana			1	***	2					***	50	
Ahmednagar	***	1	2		3	***		***	***		9,669	4,753
East Khandesh	***		7		10	414	•••	***			3,429	6,057
West Khandesh	244		3		4		***			***	1,505	3,367
Nasik	***	2	6	1	7	*1*	***		***	***	4,233	1000
Poona		1	4	2	11	***	1.00	•••	***	6	10,240	9,702
Satara	***	***	3	***	6	***	444	***	***		1,144	1,159
Sholapur	***		2		7	9.99	. ***	***	***		4,671	1,280
Belgaum		1	3		8	***				18	6,736	1,316
Bijapur		***	5		4			++2.)	***	20	630	419
Dharwar	***	7"	4		11			•••		***	2,291	1,643
Kanara	***		2		1			•••	***		194	105
Kolaba	***	***	1		2	•••		***	***	2	42	79
Batnagiri		***	***		1	***	·.4		***			
Bombay Subur District.	ban		2		2	•••	***				425	
Bombay City			2		4		1				34,097	21,369
Total		6	61	3	95	***	1			73	90,089	72,395
Total for 1938-39		7	82	1	73		1			67	86,191	63,863
Total for 1987-38		7	39		45		1		•	25	78,835	51,801

Statistics of livestock slaughtered in recognised slaughter

. . . .

VIII.

of anim	of animals slaughtered.								Slaughter fee per head.							
Calves.	Buffaloes.	Sheep.	Goata.	Pigs.	Other animals.		Cattle.			Buffaloes.			Sheen and goats.		Pigs.	Others.
	122		122	9.1			Rs.			ts.				8. 1	p.!	al all
1,498		1.00	10 0.20	A PROPERTY OF	. 20	0	1	1 ()	1	4 (0	0	2 (10	
60	5 2,2	70 8,50	7 18,56	0	13	9	0	\$ (0	4 (2	0	1 (
545	3,45	6 2,72	7 5,055	9			0 4	1 0		0 ,	. ()	0	2 0		1970
141	1,94	2 27,92	1 54,67	4	-	1	0 6	5 0		0 (5 0		0 (0 9	1	1
***		82,10	9 2,500)												
550	1,22	1 20,000	7 3,571	t			0 8	0	1	0 8	0	1) 5	2 0		
10	74	8 8,890	83,565	3			0 2	0				() 1	0		
	1,53	3 17,365	13,914	£	28	1	0 2	0	1) 2	0	0	0	6		
1,119	3,32	3 33,791	21,143		655	6	0 5	0	1) 5	0	0) 1	6		
4,366	3,120	5 56,329	67,639	*			0 8	0	0) 8	0	0	1	0		
	59	16,818	5,230	+++	122		0 4	0	13	0	0	0	1	0		Part Part
6,146	3,215	41,386	82,727				0 8	0	0	8	0	0	1	0		
417	1,006	12,348	6,869				0 4	0	0	8	0	0	1	0		
53	140	6,201	16,307		1		0 5	0	0	5	0	0	1	6		
463	1,115	33,028	22,009		430	1	0 9	0	0	7	0	0	2	0		
	174	1,416	399			1) 3	0	0	6	0	0	2	0		
		3,897	1,416							***		0	1	0		
ine		7,431	7,330		0		***					0	1	0		
***	11,141	13,600	13,604			1	1 8	0	5	0	0	0	1	0		
											1			-		
	17,996	793,748		4,103		1	8	0	15	0	0	0	3	0	100	
15,356	59,810	1,220,764	463,519	4,103	1,574											
14,959	63,863	15,38	3,564	3,549	208						0					
9,759	45,588	13,75	,196	5,543	43										••	

houses in the Province of Bombay during the year 1939-40.

TABLE IX.

Statement showing the cost of Civil Veterinary Department in the Province of Bombay during the financial year 1939-40 including the cost of the Bombay Veterinary College and the Bombay City and Harbour Veterinary Department.

		Amo	unt		Remark
Major Head	Provincial	Lo	cal	Total	Kemara
	Rs. a. p.	Rs.	a. p.	Rs. a. p	
1. Superintendence	79,656 8 8			79,656 8	3
2. Verterinary Education and Research.	64,450 12 7			64,450 12	
3. Subordinate Veterinary Establiment.	2,16,978 1 0	85,999	0 0	3,02,270 1	D
4. *Hospitals and Dispensaries	(A) 66,757 14 11	79,495	0 0 8	1,46,249 14 1	1
5. Breeding Operation (Horse)					1.22
6. Other Charges ;		A Sta	10.00		133.25
(i) Goat Virus Producing Station.	7,072 8 1			7,072 8	1
(ii) Schemes partly or wholly subsidised by the Imperial Council of Agricultural Research—					
(a) Veterinary Investiga- tion Officer.	10,958 9	5		10,958 9	5
(b) Scheme for control of ticks,	* 4,544 9 ;	3		4,544 9	3
7. Charges in England A.	4,800 0 0			4,800 0	0
8. Loss or gain by exchange	19 4 1	7		19 4	7
Total	4,55,238 4	1 1,64,78	400	6,20,092 4	1
Deduct-Government grants to Veterinary Hospitals and Dispen- saries.		43,62	160	43,621 6	0
Deduct-Establishment c h arges recoverable from other Govern- ments, Departments, etc., Contri- bution from the Government of India on account of the work in connection with the Livestock Importation Act.		0	•	14,749 0	0
Net expenditure.	4,40,459 4	1 1,21,10	52 10 0	5,61,651 14	1

*(A) Grants to Veterinary Hospitals and Dispensaries Eastablishment under the Glanders and Farcy Act

43,621 6 0 23,136 8 11

66,757 14 11

TABLE X.

Strength of Staff employed and how they are distributed.

			Service		vincial icers.	Subo	ordinate Ve Service.	terinary
Province.	How employed,	Whether paid from Provincial or Local Fund.	Indian Veterinary Officers,	Class I.	Class II.	Veterinary Inspectors.	Lecturers.	Veterinary Assistant Burgeons.
Bombay.	Administra- tion.	Provincial	1		1			
Do	Education and Research.	Do		1	4		3(a)	1(b)
Do	Investigation	Imperial Council of Agricul- tural Research.			1			•••
Do I	in the Glanders and Farcy Department, Bombay.	Provincial			1			8(c)
Do II	District	Provincial.				8		135(d)
	I DISELICO	Local						1
	n the Scheme for the Control of Ticks.	Imperial Council of Agricul- tural Research.						
		• Total	1	1	7	3	3	145

(a) Includes Hospital Surgeon of the College.

(b) On Goat Virus Producing Station.

(c) Veterinary Inspectors under Glanders and Farcy Act.

(d) 119 In charge of Veterinary Dispensaries.

16 Reserves.

69

135

TABLE XI-A.

BOMBAY VETERINARY COLLEGE.

Results of Professional Examinations, 1939-40.

		Т			
Examinatio	ns	Examined	Passed	Passed in October Sup- plementary	Percentage of Passes
Third Professional Second ,, First ,,		46 45 46	31 31 28	7 4 5	82.60 77.77 71.73
	Total	137	90	16	77.37

TABLE XI-B.

BOMBAY VETERINARY COLLEGE.

Return showing changes in the number of Students in 1939-40.

		Withd	lrawn -	E	ntries		
Class	Number of Students on 1st April 1939	Number of Students left the College	Number of Students transferred from lower to higher class	New entries	Number of Students transferred from lower to higher class	Number of Students on 31st March 3940	Remarks
Class "C" Class "B" Class "A"	46 48 45	38 1 5	35 32	 48*	85 .82 	43 44 51	1
Total	189	44	67	43	67	138	

* Of these 5 left subsequently during the course of the year.

70

TABLE XI-C.

BOMBAY VETERINARY COLLEGE.

Return showing the number of nationality of Students on the rolls at the end of the official year 1939-40.

Caste	Paying	Indian States and other Govern- ments.	Government Scholars	Total	Remarks
		Class "C	**		
Brahmins Rajputs Muslims Other Hindus Lingayats	23 1 3 1	3 1 6 2 	1 1 1 	27 1 8 6 1	
Total	28	12	3	48	
		Class "B"			
Brahmins Marathas Rajputs Muslims Other Hindus Lingayats Indian Christians	22 1 1 2 4 2	1 9 4 2	1 1 1 	23 2 2 6 5 4 2	
Total	82	9	8	44	
	(Class "A"			
Brahmins Marathas Rajputs Muslims Dther Hindus Lingayats Jains	20 3 4 6 1 2	2 1 4 3 	1 1 8 	23 3 1 9 12 1 2	
Total	36	10	5	51	
Grand Total	96	31	11	138	

TABLE XI-D.

BOMBAY VETERINARY COLLEGE.

Financial Statement of the Bombay Veterinary College for the year 1939-40.

B	udget	Sanet	ion	i na				Actual Expenditure									
Heads		1938	-39		1939	-40		Heads	1939	-39	1939	.40					
		Rs.	в.	p.	Rs.	B.	p.		Rs.	a. p.	Rs.	Br.	p.				
Teaching Staff	***	32,463	0	0	33,947	0	0	Teaching Staff	32,462	0 0	33,945	8	0				
Establishment	***	13,767	0	0	19,761	0	0	Establishment	13,754	7 0	13,759	10	0				
Travelling and o Allowances.	ther	5,057	0	0	4,476	0	0	Travelling and other Allow- ances.	5,056	6 0	4,475	1	0				
Examination Fees	3	836	0	0	1,424	0	0	Examination Fees.	835	S 0	915	0	0				
Scholarships		2,275	0	0	2,792	0	0	Scholarships	2,275	0 0	2,780	0	0				
Contingencies	••••	8,370	0	0	8,833	0	0	Contingencies	8,326	15 10	8,575	9	7				
Tota	1	62,768	0	0	65,283	0	0	Total	62,710	4 10	64,450	19	7				

Statement of College Receipts credited to Government.

	. Heads						1939-40		
		T. C.		Rs.	a.	p.	Rs.	а.	p.
Fees from Students				15,560	0	0	15,570	0	0
Miscellaneous	***		•••	87	8	0	408	12	0
		Tota	u	15,597	8	0	15,978	12	0

TABLE XI-E.

BOMBAY VETERINARY COLLEGE.

Showing the main results of Veterinary Colleges and Schools during the year ending 31st March 1940.

	more			Numbe	r of Studen	ts					
	#	duri	mitted ng the ear	tion during	mination	instr at the	Remaining under instruction at the end of the year		Students adm ted during th year classed educational qualification		
Veterinary Colleges and Schools	Name of course of instruction than one course followed	ce Scholarships-holders	. Others	o. Passed Final Examination the year	o. Failed to pass Final Examination	- In ordinary course	Instruction prolonged ∞ by reason of failure to pass	C higher qualifications	e Knowing English but not Matriculated	L Knowing no English	
		No.	No.	No.	No.	Nó.	No.	No,	No.	No.	
College. Veterinary		15	33	48	S	110	28	48			

		Receipts			Expenditure	pe	of o ing rs					
Veterinary folleges and Schools	From Fees	From other sources	Total	Salaries of Instructing Staff	Other expenses	Total	Total number passed	In service of Government or Local Bodies	In service of other bodies or	In private practice	Number unemployed	Ramarka
1	12	13	14	15	16	17	18	19	20	21	22	23
	Rs. a. p.	Rs. a. p.	Rs. a. p.	Rs. a. p.	Rs. s. p.	Rs. a. p.	No.	No.	No.	No.	No.	
ombay Veterinary College.	15,570 0 0	405 19 0	15,978 12 0 8	13,945 S P	30,505 4 7	64,450 12 7	75	55	18		2	

Financial	State	ment	of the	Bom	bay	City	and Harbour
Veteri	inary	Depa	irtmen	t for	the	year	1939-40.

	Allotment						a desta de la composita de la	Expenditure				
Budget Head	1938-39			1939-40		,	Budget Head	1938-39			1989-40	
				Rs.			517 A			5	Rs.	
Establishment	15,971	0	0	17,26	6 0	0	Establishment	15,943	8	C	17,262	6 0
Conveyance Allowance to Inspecting Staff and other allowances.	8,800	0	0	3,218	0	0	Conveyance Allowance to Inspecting Staff and other allowances.	3,295	12	0	3,217	6 0
Contingent Expendi- ture.	2,950	0	0	2,660	0	0	Contingent Expendi- ture.	2,871	0	5	2,656	.12 11
			11111	R								
				and and a								
Total	22,221	0	0	23,14	4 0	0	Total	22,110	4	5	23,135	8 11

Statement of receipts of the Bombay City and Harbour Veterinary Department credited to Government.

Head	1938-39	1939-40		
Charges for feeding, medicines and attendance of horses	Rs. a. p.	Rs. a. p.		
at the Lazaretto." Miscellaneous	0 0 0	0 0 0		
Total	000	540		

TABLE XIII.

Financial	Statement of	the	office	of	the	Veterinary Investigation	
	Officer, Bomba	y Pr	rovince	, for	r the	year 1939-40.	

10-0

-	Heads									
						Rs.	a.	p.		
Grants made	by the Imper	rial Counc	il of Agr	icultural Resea	rch.			-		
Pay of officer						6,358	1	0		
Travelling allowar	nces					1,611	13	0		
				Tot	al	7,969	14	0		
Grant	's made by t	he Govern	ment of 1	Bombay.		1				
Leave salary to Off		*				442	2	0		
Leave salary to Est	ablishment					113	2	0		
Pay of establishmen	at,					988	7	0		
Travelling Allowand	es to Estab	lishment				820	5	0		
	Contract	t continger	icies.							
Carriage and Record	s									
Other charges						330	1	0		
	Non-contra	ect conting	encies.							
Service Postage and	Telegrams									
Experiments			·							
Chemicals					}	294 10	0 4	5		
Other charges]					
				Total		2,988 11	5	-		
				Grand Total	1	0,958 9	5			

BOMBAY ; PRINTED AT THE GOVERNMENT CENTRAL PRESS.

