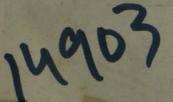


Annual Administration Report of the Civil Veterinary Department, Bombay Province including the Bombay Veterinary College and the Bombay City and Harbour Veterinary Department

For the Year 1940-41





G-2(32) 1941 14903

BOMBAY

PRINTED AT THE GOVERNMENT CENTRAL PRESS Inable from the Superintendent, Government Printing and Stationery, bay, or through the High Commissioner for India, India House, Aldwych, London, W.C.2, or through any recognized Bookseller

Price-Annas 5 or 6d.

1941



ANNUAL ADMINISTRATION REPORT OF THE CIVIL VETERINARY DEPARTMENT, BOMBAY PROVINCE, FOR THE YEAR 1940-41.

I. Administration.

I continued to hold charge of the post of Director throughout the year under report. I was on tour for 117 days and travelled 10,651 miles by rail and 2,638 miles by road. During the course of my tours I visited 15 districts, inspected the Bombay Veterinary College, the office of the Veterinary Inspector, Central Range and 51 Veterinary hospitals and dispensaries. I also inspected and selected sites and buildings for 7 dispensaries, visited the Northcote Cattle Breeding Farm, the dairy of the Rawalgaon Sugar Factory near Malegaon, District Nasik, the Nandurbar Pinjrapole and the Yeravda Stud Farm. I inspected cattle dipping and spraying operations at Turkewadi, Benkatti, Devgiri, Kumbhari and Halkar. I opened one more dipping tank at Tandulwadi in Walva Taluka of Satara district and also a veterinary dispensary started by Nandgaon Municipality. I held meetings of Veterinary Inspectors and Veterinary Assistant Surgeons at which rural development problems were discussed and attended the meeting of the Rural Development Board at Ahmedabad.

I presided over the Board of Examiners appointed to conduct the annual examinations at the Bombay Veterinary College and conducted the supplementary examinations held in June and October and attended the meetings of the Advisory Board of the Imperial Council of Agricultural Research at Simla and Delhi and also the meeting of the Animal Husbandry Wing of the Board of Agriculture in India held at the Imperial Veterinary Research Institute, Izatnagar in November.

At headquarters I attended the meetings of the Provincial Agricultural Research Committee, the Provincial Fodder and Grazing Committee and the co-ordination meetings, held biennially, of the Heads of the Agricultural and Veterinary Departments and in Bombay was invited to attend a meeting of the Bombay-Sind Public Services Commission for the selection of a candidate for the post of Deputy Superintendent, Bombay City and Harbour Veterinary Department.

2. Mr. C. N. Desai held the post of Deputy Director and Personal Assistant to the Director, with the exception of a period of 18 days from 15th May during which he was on leave, throughout the year. During his absence on leave, I carried out his duties in addition to my own.

RP Bk Qa 3-1

Mr. Desai was on tour for 38 days, travelled 2,906 miles by rail and 511 miles by road. He visited 6 districts, inspected 23 dispensaries and visited 14 villages. He attended the meeting of District Officers held by the Collector of Poona and conducted classes for rural development workers. In connection with the control of a wide-spread outbreak of Foot and Mouth Disease in Khed taluka and Ambegaon petha, Poona District, he visited that area and attended the Agricultural exhibition held at Vora Samni in Broach district.

II. VETERINARY INSTRUCTION.

3. Staff.—Mr. M. Mohey Deen, M.R.C.V.S., held the post of Principal throughout the year. Mr. K. R. S. Aiyer, G.B.V.C., Assistant Professor, was deputed to Mukteshwar for practical training in Pathology from 12th November and Mr. D. B. Khole, Hospital Surgeon, officiated for him and Mr. S. J. Khambete, Junior Veterinary Inspector in the Bombay City and Harbour Veterinary Department, was appointed to officiate as Hospital Surgeon. Mr. M. K. Garudachar, G.B.V.C., lecturer, was appointed to officiate as Veterinary Investigation Officer with effect from the 22nd January 1941 and Mr. G. H. Joshi, G.B.V.C., Veterinary Assistant Surgeon, Bandra, was appointed to officiate as lecturer.

4. Two new posts were sanctioned from the beginning of the Collegiate year viz. a Bacteriologist and a part-time lecturer in physiology. Mr. R. N. Naik, G.B.V.C., was appointed to the former and Dr. V. B. Desai to the latter.

5. The Course of study.—A revised course of study was introduced from this year and the minimum qualification required of candidates for admission to the College raised from Matriculation to Intermediate Science (B Group). The new curriculum is that recommended in 1934 by the Government of India. Some modifications in the existing buildings have had to be made and additional equipment purchased so that efficient practical instruction can be given in certain subjects.

6. The Students.—On 1st April 1940 there were 138 students on the College roll. Of these 23 left after having passed the final (diploma) examination and 4 discontinued the course after failing in their examinations or for other reasons. In June 10 new students were admitted making a total of 121 students at the beginning of the term. Five passed the final supplementary examination and three others left subsequently owing to their inaptitude for the course. There were, therefore, 113 students on the roll at the end of the year, a reduction of 25.

7. Of the 10 new students admitted, two were natives of Bombay Province, one was from H. E. H. the Nizam's Dominions, two from Mysore State, two from Travancore, one from Indore, one from Kashmir aud one from Assam. The latter left the College during the first session. One student had passed the B.Sc. examination and nine the intermediate science examination. 8. The Annual Examinations.—The annual examinations were held in April as usual and the results were as follows :—

	Year.		No. examined.	No. passed.	Percentage of passes.
Third or Class C	al regularge	 	43	23	53-48
Second or Class B		 	44	25	56.81
First or Class A		 	51	24	47.06

9. The Board of Examiners considered that these results were satisfactory.

10. The supplementary examinations for students of Class A and B, who had failed in one subject only at the annual examination was held in the first week of June. This was an innovation resulting from a modification of the examination rules. At this examination 13 students from Class A and 8 from Class B were examined and 10 of the former and 5 of the latter passed. The supplementary examination for class C was held in October and of the 6 students appearing 5 passed.

11. Scholarships.—Of the 15 Government scholarships attached to the College, 6 were vacant. One scholar after graduating in April, left the College and one scholarship was withdrawn as the holder failed to pass his examination. Only one new scholarship was awarded during the year.

12. The Government of Sind continued stipends to 9 scholars already studying in the College but sent no new ones. Kotah State and H. E. H. the Nizam's Government, and Jodhpur, Bikaner, Mangrol, Jawhar and Kolhapur States and the Federated Malay States continued stipends to their scholars and Gwalior State awarded stipends to State scholars already attending the College. Kashmir, Hyderabad and Indore States each sent one new scholar. Thus of the 113 students attending the College, 33 were stipend holders and 80 were private students.

13. Clinical Instruction.—This was, as usual, carried out at the Bai Sakarbai Dinshaw Petit Hospital for Animals adjoining the College. During the year under report 7,085 animals were treated as against 7,258 in the previous year. Of these 2,786 viz. 478 equines, 642 bovines and 1,666 canines, were treated as inpatients. The average daily attendance of patients of all classes was 94. Twenty-four dogs were subjected to anti-rabic treatment. 14. The Laboratory.—The laboratory was used for the examination of material sent for diagnostic purposes and for teaching. Students received both practical and theoretical instruction in parasitology and in laboratory technique. Two thousand six hundred and eighteen specimens were received for examination and 947 were confirmed. The specimens are classified as follows :—

Diseas	e.			Total specimens.	Positive specimens
Examination	of smears.	A.S. in			- NO sy In
Anthrax in cattle				83	25
Fowl Cholera				28	
Black Quarter disease				80	43
Inderculosis in cattle				6	3
Hæmorrhagic Septicæmia				214	98
Pasteurellosis in goats	in stor			21	17
Johnes Disease in cattle				. 4	
Spirochætosis in fowls	din A is	1		8	
Strangles in horses	10 0 ba			4	3
Contagious Granular Vaginit	is in cattle			1	
Ulcerative Lymphangitis	· ···			1	1
Malignant Oedema in cattle		Con the			1
Bacillary Dysentery	and a state			2	
Tetanus in Fowls			11	ad) an1	
Babesiosis in Horses				7	1
Do. Cattle	1007 E. 100		- ?	46	16
Do. Sheep			10	1	
Do. Dogs				85	5
Coccidiosis in Dogs	1		1	5	5
Trypanosomiasis in horses	11	***		398	69
Coccidiosis in other animals	and birds	- maha		12	2
Trypanosomiasis in cattle				8	3
Anaplasmosis in cattle		and and all		28	22
Theileriasis in cattle	10:01.2.3			8	8
Leukæmia in dogs	1. 107.00	ing mapt	145	3	
Demodectic mange in dogs	· ····			23	5

Dise	ise.		Alexandra State	Total specimens.	Positive specimens.
Examination of s	mears-c	ontd.	C.C.C.	day for the state	and that P
Sarcoptic mange				72	18
Ringworm in cattle	. in 155			6	1
Nasal Granuloma in cattle				5	2
Ticks		2		5	5
Ranikhet in fowls-blood sma	ears	· · · · ·	Frees.	13	
Goat pox do.				2	
Rabies in cattle do.	· ···		S Diese 1	00 In 1	
Dengue in cattle do.	ba hier	920 919		4	
Roup in fowls do.	1	1		1	
Miscellaneous				100	o energia 8
Fæcal samples for p	arasitic in	efestation.	n and		
D. Canimum in dogs	1869 6	1. ano	100 ju.	42	22
A. Canimum in dogs	10.000			1,085	448
Toxocara canis in dogs	1	Con Inte		144	56
Other Cestodes in dogs		1000 mm 300		4	4
Ascaris equorum				5	4
Oxyuris equi in horses		10.10		2	2
Strongylus spp. in horses				8	3
Ciliates in horses	21.0			1 1	1
D. Hepaticum in cattle				5	2
O. Radiatum in cattle		M	····	1 .	1
Strongylus spp. in cattle				4	1
Trichuris Ovis in goats			- M.L.	5	3
Liver fluke in goat				1	1
O. Columbianum				2	2
Hæmoncius controtus				12	6
Ankylostomiasis monkey	as una	non an		000 .0 2	2
Heterekiasis in parrot				1	1
Besides samples of urin exa	mined	· · · · · · · · ·		15	15
	do.	1 . 1	1	2	2
Statement of the second	Arg anter	Te	tal	2,618	947

21.23

Anaplasma marginale was demonstrated for the first time in this province and its identification was confirmed by the Imperial Veterinary Research Institute. B. Equi was also demonstrated for the first time in the past ten years.

15. Riding Classes and Excursions.—Riding classes were restarted this year. They were held at His Excellency the Governor's Body Guard lines and 40 students attended. Local excursions to places of interest were made for instructional purposes.

16. The College Hostel and Gymkhana.—The hostel was practically fully occupied during both terms. The general health of the students was good and there was no epidemic or serious case of illness. The College Medical Officer attended whenever necessary. The conduct of the students was satisfactory.

17. The usual indoor and outdoor games were provided by the Gymkhana and the athletic sport were held as usual.

18. Employment of Graduates.—It is a matter of satisfaction that practically all the graduates who passed out during the year have since obtained employment.

19. College Buildings.—The ordinary current repairs to the College buildings were carried out by the Public Works Department. Special repairs to the post-mortem rooms and two residential quarters were undertaken and some new minor works such as the installation of electric lighting in the College rooms and quarters, provision of a water tap and sink in the anatomical section and pharmacy, etc., were carried out during the year.

20. Goat Virus Production.—This work was placed under the Bacteriologist from the date of his appointment. Two lakhs eleven thousand one hundred and seventy-seven doses were produced as against 179,740 doses produced last year. The number of goats used for this purpose was 284. The sale proceeds of virus despatched to States was Rs. 3,425-4-0 and from used goats Bs. 300. Recovery of postal and other charges amounted to Rs. 183-11-0 and the total expenditure on production was Rs. 6,638-0-1.

21. Extra Duties.—In addition to his normal duties, the Principal and one Assistant Professor acted as members of the Board of Examiners. The Principal also examined animals and animal products intended for export and issued 17 certificates in that connection. A sum of Rs. 255 was realised and credited to Government.

III. SCHEMES SUBSIDISED WHOLLY OR IN PART BY THE IMPERIAL COUNCIL OF AGRICULTURAL RESEARCH.

22. (a) Investigation of Disease.—The period of the appointment of the Veterinary Investigation Officer was extended by one year up to 31st March 1941. Mr. R. N. Naik, G.B.V.C., held the post up to 15th June 1940 from which date he assumed his new duties as Bacteriologist at the Bombay Veterinary College. As however no one had been appointed to relieve him he retained charge of the office of Veterinary Investigation Officer in addition to his own duties up to 23rd January 1941 when he was relieved by Mr. Garudachar.

As the post was more or less vacant during the greater part of the year the approved programme could not be followed to any great extent. Some work was done on *contagious bovine abortion* and in connection with investigations into the incidence of this disease, we were glad of the visit of the Research Officer on Contagious Abortion at the Imperial Veterinary Research Institute.

Work in connection with the control of Nasalgranuloma carried out in the previous year in a village in Dharwar District was checked up. It was found that although the disease had not been eradicated considerable improvement had been effected. This work is continuing.

An experiment was conducted, in consultation with the Director, Imperial Veterinary Research Institute, Mukteshwar, on the preparation of a *Foot and Mouth disease* vaccine.

A full report of the activities of this Officer has been forwarded to the Imperial Council of Agricultural Research and to Government.

(b) Tick Control Scheme.—Three dipping tanks and two spraying machines were working at the beginning of the year and one tank was opened during the year. One spraying machine was transferred from Hosakuli in Honavar Taluka, as it was not being taken advantage of there, to Halkar, a village near Kumtha. Here the people are fairly enthusiastic and the machine has been well patronised with considerable advantage to the local cattle. At the other plants, work proceeded normally. One more tank remains to be opened under this scheme.

(c) Poultry Diseases.—Sanction was accorded to this scheme during the year and an officer was selected and deputed to the Imperial Veterinary Research Institute for training.

IV. DISEASES OF LIVESTOCK.

23. Three thousand eight hundred and sixty-seven outbreaks of contagious disease were reported during the

Table I. year, against 3,265 in the previous year. During the course of these outbreaks 96,933 animals were attacked and 16,963 died compared to 63,975 attacks and 20,420 deaths in 1939-40.

Diseases of Equines.

24. Glanders.—One case was detected in Poona and the horse was destroyed. Fourteen incontact animals were subjected to the Mallein test but all gave negative reactions. No cases were detected in Bombay.

Surra.—Ninety cases were reported and 66 confirmed. Seven died and one was destroyed. One hundred and thirty ponies were treated with Naganol.

26. Other Diseases.—Thirty-two attacks and 7 deaths were recorded. Five horses are reported to have died from rabies and 2 from strangles.

Diseases of Bovines:

27. Rinderpest.—Four hundred and nine outbreaks were reported and 1,580 cattle and 2,633 buffaloes died from this cause. The heaviest losses were in East and West Khandesh. The only districts from which reports were not received were Sholapur and Bijapur.

28. Foot and mouth disease.—One thousand eight hundred and thirty-four reports were received and 1,827 outbreaks attended, an increase of 769 outbreaks. Sixty thousand five hundred and ninety six cattle and 10,731 buffaloes were aflected and 167 cattle and 23 buffaloes are reported to have died. Ahmednagar, Nasik, Poona, East' Khandesh, Kanara and Dharwar districts were most severely affected by this disease.

29. Hæmorrhagic Septicæmia.—In six hundred and eighty-three outbreaks of this disease, 1,201 cattle and 3,227 buffaloes died, Belgaum and Dharwar recording the heaviest mortality.

30. Black Quarter.—In 563 outbreaks reported and attended 2,764 cattle and 396 buffaloes succumbed. Reports were received from all districts except Ahmedabad, Kaira, Kanara, Kolaba and Bombay Suburban districts.

31. Anthrax.—Four hundred and seventeen cattle and 126 buffaloes died in 126 outbreaks attended by members of the staff. No reports were received from Ahmedabad, Surat and Kaira districts.

32. Surra.—Thirty cattle and 16 buffaloes are reported to have died from Surra in East Khandesh and Ratnagiri districts.

33. Other diseases.—Two hundred and sixty-six cattle and fiftyone buffaloes died. In a pinjrapole in Nasik district 138 cattle became seriously ill and died after being fed ground nut cake. Mortality ceased when the cake was discontinued. In blood smears prepared from one of these animals, hæmorrhagic septicæmia organisms were demonstrated while in those from another anthrax organisms were seen. Chemical and biological examination of samples of the cake failed to reveal anything likely to cause death.

Diseases of other animals.

Sheep and Goats.

34. Anthrax.—Thirteen sheep and 67 goats are reported to have died from Anthrax during the year.

35. Sheep Pox.—One thousand three hundred and eigh y-nine attacks are recorded with 536 deaths in Ahmedabad, Surat, Poona, Satara, Sholapur, Belgaum and Dharwar districts.

36. Goat Pox.—Eighty-three goats are reported to have died from among 428 affected by this disease in Ahmedabad, Ahmednagar, Sholapur, Belgaum, Bijapur and Dharwar districts.

37. Foot and mouth disease.—In sheep and goats was reported from West Khandesh, Nasik, Poona and Belgaum districts. One hundred and thirty-seven sheep and 685 goats were attacked and 30 sheep and 30 goats died.

38. Sheep Scab.—Twelve sheep were affected in Bijapur district and 3 died.

39. Goat Scab.—Ninety-five goats were attacked in Surat. district. There were no deaths.

40. Other diseases.—Two hundred and eighty-one sheep and 382 goats are reported to have died in Ahmedabad, Thana, Ahmednagar, Sholapur, Broach, East Khandesh, West Khandesh, Nasik, Poona, Bijapur and Dharwar districts.

Canines.

41. Rabies .- Sixty-six deaths are reported.

Fowls.

42. Fowl Cholera.—Two hundred and thirty-six deaths are reported from Kaira, Surat, Ahmednagar, East and West Khandesh, Poona, Satara, Bijapur and Kolaba districts.

43. Ranikhet Disease.-One thousand seven hundred and thirteen deaths are reported from Kaira, Thana, Ahmednagar, West Khandesh, Poona, Satara, Sholapur, Belgaum, Bijapur, Dharwar and Bombay Suburban districts.

44. Fowl Pox.-Two hundred and twenty-seven deaths are recorded from Ahmedabad, Broach, Panch Mahals, Ahmednagar, Poona, Sholapur, Satara, Belgaum, Bijapur and Kanara districts.

45. Other diseases.-Seven deaths were reported under this head.

Preventive Measures.

46. Rinderpest.—In eight affected villages 493 animals were given Table II. prophlylactic treatment with antirinderpest serum of which 6 died subsequently from this disease. In 314 villages 51,291 animals were given goat adapted virus and of these 128 animals died subsequently while in 27 villages 1,225 animals were treated with serum and virus of which 2 died.

AP Bk Qa 3-2

In 272 clean villages, 28,733 animals were treated with goat adapted virus and of these 8 are reported to have died subsequently from the reaction. In addition to this, 366 animals were treated with virus and serum in 11 villages without mortality.

47. Hamorrhagic Septicamia.—Six thousand nine hundred and ninety-five animals were protected in 1:0 villages prior to the onset of the monsoon season, while during the course of 431 outbreaks 21,696 were vaccinated and 15,374 were inoculated with anti-serum and 57 with serum and vaccine. Of these 10 vaccinated and 30 of those receiving serum alone are reported to have died. It will be observed that vaccine was used much more extensively during the course of outbreaks this year, partly because it confers immunity for a longer period and partly because it is cheaper. The results of this innovation were satisfactory.

- 48. Black Quarter.—Thirty-four thousand three hundred and ninety head of stock were vaccinated in 372 villages during the course of outbreaks and of these 18 died. One thousand six hundred and twenty-eight were vaccinated in 47 clean villages.

49. Anthrax.—Six hundred and eighty-seven head of stock were inoculated with anti-anthrax serum and 539 vaccinated with spore vaccine in 19 outbreaks and 3 animals inoculated with serum died subsequently. Eleven animals received spore vaccine in a clean village.

50. Foul Cholera and Foul Pox.—Two hundred and forty-six birds were protected against these diseases and 10 of these died.

V. HOSPITALS AND DISPENSARIES.

51. There were 120 State-aided veterinary hospitals and Table III. dispensaries at the beginning of the year. Ahmedabad District Local Board took over control of the Sanand Veterinary dispensary from the Village Improvement Committee during the year under report and the services of a Veterinary Assistant Surgeon were loaned to the Board to take charge of this institution and a grant-in-aid was allotted. There were therefore 121 hospitals and dispensaries at the close of the year.

52. In these institutions, 285,283 patients were treated and 34,811 animals castrated. This is an improvement on the figures for 1939-40 when 260,440 patients were treated and 36,450 animals castrated. The average daily attendance at all institutions was 22.66 the highest attendances being recorded at Sholapur (83.58), Jalgaon (78.87), Ahmedabad (71), Poona City (67.5) and Belgaum (1.6).

53. Buildings.—The construction of the veterinary dispensary buildings at Sindgi and of the veterinary hospital buildings at Hubli was completed. Work was started on the buildings for the veterinary dispensary, Bhusaval.

Work in villages.

54. Sixteen thousand and forty-six villages were visited by the Table IV. Subordinate staff. It was possible to extend the tours of the Veterinary Assistant Surgeons in the last quarter of the year as additional funds were allotted for the purpose. In addition to their disease control operations, the members of the staff treated 51,650 animals for contagious diseases and 52,780 for non-contagious diseases and castrated 24,499 animals during the course of their visits to villages. The corresponding figures for the previous year were, 13,561 villages visited, 27,563 animals treated for contagious diseases and 19,893 castrated.

Prevention of Cruelty to Animals.

55. Five hundred and fifty-three cases were sent to Veterinary infirmaries by Magistrates, mostly at Sholapur and Dholka. Four hundred and forty-three owners were convicted for offences under the Act.

56. The Societies for the Prevention of Cruelty to Animals at Ahmedabad and Poona continued to maintain their dispensaries for the treatment of Animals. The travelling motor dispensary maintained by the latter Society was not able to do its usual amount of touring as no officer was available to accompany it. Four hundred and two cases were treated.

VI. SUBORDINATE STAFF.

57. Inspectors.—One Veterinary Inspector was in charge of each of the three ranges into which the Province has been divided.

Mr. J. G. Gokhale was in charge of the Northern Range throughout the year except for 8 days when he was on leave on average pay. During this period Mr. M. H. Bhatt, Veterinary Assistant Surgeon, Surat, was in charge of the office in addition to carrying out his own duties.

Mr. Gokhale was on tour for 26/days and inspected all the dispensaries in his range once or twice. He visited 81 villages on outbreak duty and for checking the work of the Veterinary Assistant Surgeons. He also visited 12 pinjrapoles, inspected 20 stud bulls, attended 1 cattle show, 1 cattle fair and 2 cattle markets and attended meetings held in his range in connection with rural development work.

58. Mr. G. V. Dadhe was in charge of the Central Range. His headquarters were transferred from Ahmednagar to Poona from 1st December 1940 as a measure of economy. He was on tour for 254 days, inspected the majority of the hospitals and dispensaries in his range twice and visited 171 villages for checking the work of the veterinary Assistant Surgeons. He attended 21 outbreaks of disease, protected 738 head of stock and visited 10 cattle markets and 9 pinjrapoles. He conducted a class for officers of the Rural Development Department for 5 days.

59. Mr. E. R. Kulkarni was in charge of the Southern Range. He was on tour for 236 days, inspected all the dispensaries in his range twice, visited 74 villages for checking purposes and 12 cattle markets, 4 pinjrapoles, 12 cattle pounds, 5 agricultural and cattle breeding farms, 1 cattle camp and 2 fairs. He protected 135 animals against contagious diseases and attended rural development meetings in the various districts of his range.

60. Veterinary Assistant Surgeons.—At the end of the year 1939-40, 136 Veterinary Assistant Surgeons were employed in the mofussil, one at the Virus Depot, Bombay, and there was one vacancy. During the year under report one additional temporary Veterinary Assistant Surgeon was sanctioned for Sanand Veterinary dispensary. One Veterinary Assistant Surgeon was seconded for duty with the Agricultural Department, one was deputed for duty at the Bombay Veterinary College, two retired on reaching the age of superannuation, one was promoted to the rank of Veterinary Inspector and one died. Six new men were recruited. There were therefore still 136 men employed in the mofussil at the end of the year and one at the Virus Station, Bombay. Two vacancies remained unfilled.

VII. COST OF THE DEPARTMENT.

61. Expenditure on the Department amounted to Rs. 5,84,741-7-0 Table IX. Of this sum, Rs. 4,38,296-2-9 was met from Provincial revenues and Rs. 1,46,445-4-3 from local funds. The Imperial Council of Agricultural Research contributed Rs. 4,890 in connection with the appointment of the Veterinary Investigation Officer and Rs. 350 for the scheme for investigating the diseases of poultry. The cost of the tick control scheme was met from the balance of the previous year's grant. Rs. 14,749 were contributed by the Central Government in connection with the administration of the Live Stock Importation Act.

VIII, GENERAL REMARKS.


62. This report records a general increase in the work done by the Department in all branches. As foreshadowed in my last report rinderpest showed a tendency to spread and consequently the number of animals protected against that disease has considerably increased. Foot and mouth disease also was more widespread and 60,596 cattle and 10,731 buffaloes were affected. Mortality was fortunately low. The incidence of the other diseases was more or less normal. The fees realised from the protection of stock against the various contagious diseases amounted to Rs. 9,382-11-9. 63. At the Bombay Veterinary College, a new curriculum has been introduced and the standard of admission raised. As anticipated this affected the number of candidates seeking admission but it is hoped that this will be a temporary set back only.

64. All members of the staff, professional and ministerial, worked well and have readily co-operated in furthering the activities of the Department. My thanks are due to all those gentlemen, both official and non-official who have so willingly assisted us in our work.

PROGRAMME OF WORK.

65. The energies of the Department will be directed towards the investigation of the causes and the application of preventive and curative treatment of the diseases of livestock and the training of those desirous of taking to the veterinary profession as a means of livelihood.

> E. S. FARBROTHER, Director of Veterinary Services, Bombay Province.



ANNUAL ADMINISTRATION REPORT OF THE BOMBAY CITY AND HARBOUR VETERINARY DEPARTMENT FOR THE YEAR 1940-41.

The Report deals with the Equine diseases scheduled under the Glanders and Farcy Act within the Town and Island of Bombay, Bandra Municipality and Bombay Harbour. It also deals with the work connected with the Live Stock Importation Act.

2. The Staff.—I held charge of the office of Government Veterinary Officer for the City and Harbour of Bombay throughout the year under report. Mr. J. G. Kulkarni, the Deputy Superintendent, he'd charge of his appointment up to 12th of July 1940 when he proceeded on four months leave preparatory to retirement. From the 13th of July and onwards till the end of the year the charge of the office of Deputy Superintendent was held by me in addition to my own. The subordinate staff of Veterinary Inspectors remained unchanged with the exception of Mr. S. J. Khambete, who was deputed as Hospital Surgeon on the Veterinary College staff from the 10th of February 1941.

3. The routine work of the inspection of horses stabled in the City of Bombay and Bandra town for the detection of diseased cases under the Glanders and Farcy Act, was carried out as usual by the staff. During the year under report 3 confirmed cases of Surra were detected and removed to the Government Lazaretto; of which one was destroyed and two were treated with Naganol at the request of the owners. One recovered and was discharged and the other died due to debility while under treatment. There were no cases of Glanders, Farcy or Epizootic Lymphangitis during the year.

4. Importation of Horses.—The number of horses imported into Bombay during the year from overseas was 279 as shown below as against 923 last year and 1,457 horses and 2 Asses in the preceding year :—

Name of the port.			Horses.
English ports			134
Mediterranean Sea Ports			1
Persion Gulf Ports			122
Indian Ports		•••	22
	Total		279

By breed they are classed as—English 147, Arabs 130 and 2 walers. Of these 126 horses were accompanied with valid certificates to the effect that they were free from symptoms of any disease. One hundred and thirty-one horses were tested with mallein under the Live Stock Importation Act, 105 at the Dealers' Stables and 26 at the Government Lazaretto. All were found to be free from disease. There were no imports of horses from Australia during the year.


5. Of the 130 Arab horses imported from various ports 47 were for private owners and 83 for the ordinary Bombay market. Besides these 504 Indian bred horses were brought into Bombay from Northern Provinces for sale.

6. Buildings.—The usual repairs to the Lazaretto buildings were carried out and certain additions and alterations to the Inspectors' quarters were also undertaken.

M. MOHEY DEEN,

Principal,

Bombay Veterinary College, and Government Veterinary Officer, Bombay City and Horbour.



Statistics of Mortality from Contagious diseases and other causes

	-	24. 24	Alas In-	the set		a state	a dige	
				Eq	uines			
Name of District						agious and eases		
		Glanders	Surra	Dourine	Anthrax	Other contagious parasitic diseases	Total	Other causes
1		2	8	4	5	6	7	8
	1		1					
Ahmedabad								
Broach and Panch Mahals	***							1
Kaira		1700						
Surat	••••	***			***		1	***
Thana	***					1000		
Ahmednagar								
East Khandesh								
West Khandesh								
Nasik			- 1				1	
Poona		1	1				2	
Satara	***							
Sholapur ,						2	2	
Belgaum		!						
Bijapur	***							
Dharwar								
Kanara								
Kolaba								
Ratnagiri								
Bombay Suburban Distric	ŧ							
Bombay City	***		3	***			2	
			12 AN	1	1			
Total		1	8			T	16	
Total for 1939-40			18			2	20	
Total for 1938-39		1	64		3	15	82	

				Cattle				
o Rindorpesh	5 Hamorrhagic Sopticamia	H Foot and Mouth Disease	E Black Quarter	ti Anthrax	Burra F	tr Other contagions and parasitic diseases	91 Total	L Other causes *
			10 Y					pa elfan en i
67	- 9		***		***	1	70	
100	17		49	1		7	174	
173	1					1	- 175	1 Maries
10	12	2	3		· · · · · ·	1	1 - 27	in will
112	58		16	13		2	201	
15	119	32	349	59		7	581	
450	46	24		4	21	23	568	
291	39	26	10	21		3	383	1.44
264	92	6	100	6	· · · ·	6	474	138
12	29	19	341	1		9	, 411	+
9	107	1	253	15		3	388	
	59	1	477	6		25	568	
4	178	11	281	58		***	589	1 denie TL
	43		663	4		2	712	
45	332	1	213	51		1	643	
7	50	30	***	108	,	38	283	
10	9	2		27			48	
.9	15	12	9	43	9	•••	97	-1.200
2			•••	AP			2	
			5			a cutitore	in an	liver u
1,580	1,201	167	2,764	417	30	128	6,287	138
1,135	1,533	159	4,239	662	187	132	5,047	
862	1,662	302	4,475	709	139	141	8,290	

among Live-stock in the Province of Bombay during the year 1940-41.

Í.

Buffaloes bud morrhagic Septicemia Mouth Disease Other contagious parasitic diseases Name of District Black Quarter Rinderpest and . Anthrax Surra Foot Hael Ahmedabad Broach and Panch Mahals ... Kairs *** ... Surat *** Thans Ahmednagar 1,061 East Khandesh West Khandesh ... Nasik Poona Satara Sholapur ... ---Belgaum Bijapur 1,047 Dharwar ... Kanara ••• Kolaba Ratnagiri Bombay Suburban District ... Bombay City ... 2,633 Total 3,227 Total for 1939-40 ... 1,417 2.828 Total for 1938-39 ... 1,019 3,886

I-contd.

					She	өр			
ge Totat	S Other causes	S Anthrax	g Sheep Pox	S Pleuro Pneumonia.	g Foot and Mouth Disease	12 Scab	60 Other contagious and parasitic diseases	g Total	: Other causes
20	20	21		2019	30	-01	02	00	34
369 992			4		; ;		· 2	6	e m A
93 203						***	***		anno 1
86				***			52	52	S DANG T
51 1,168	***						159	170	A free off
665		2			30			32	A dee W
195 48			 93					 93	freed a
418 85		•••	140 25				 35	140 60	
1,008 340			130			 3	 29	130 32	
1,161			140		Y		4	144	
46 46						·			1 . As 11
69							***	***	1.000 C
84 65	***								
6,472		13	636		30	3	281	863	
5,044		12	643	164		40	878	1,787	
5,589	***	232	74		10		1,055	1,371	

TABLE

		14			Go	ats			
Name of District		g Anthrax.	s Goat Pox	😤 Pleuro Pneumonia	g Foot and Month Disease	68 Scab	Contagious and parasitie diseases	± Total	🐯 Other causes
	-			1					
Ahmedabad			3				7	10	
Broach and Panch Mahals	•••	***			•••		40	40	
Kaira									
Surat					•••				
Chans									
Ahmedneger		30	37				159	226	
Sast Khandesh							30	30	
West Khandesh		9			10		1	90	
Janik					1		7	- 8	
Poona		4			12		41	57	
latara									
iholapur								2	
			1		T		1		
Belganm Bijapur		10	26				 96	8 132	

Dharwar		14	14			•••		28	***
Innara			***						***
Solaba	***			•••	***	***			***
Rainagiri *		····		***	•••				•••
Bombay Suburban District		***					1	1	
Bombay City		•••							
Total		67	83		30		389	562	
Total for 1989-40		23	70	8	4	60	349	514	
Total for 1938-39		215	81		- 57		568	921	

I-contd.

	Do	gs		10%		C	amels		
	ous and es.					g			
Rabies	Other contagious parasitic diseases.	Total	Other causes	Surra	Mange	Pleuro Pneumonia	Other diseases	Total	Other causes
43	44	45	46	47	48	49	50	51	52
***				***					1.
***				****	***				1
***					***		***		
1		1				***			- 200
4	I.	4	***						inter and
					4			-	
		2			***				AN AND THE
5		• 5				BARTES!	13112	1 See Stally	and the second second
19		19			•••	***			
		3	***	2.11					Taylor
3	····	2	***			***			
2		2	. 424		***		•••		CON-LOCAL
18		18							10.000
2		3	•••	***	•••		***		11
5		5	***		***			·	
2		2							- com
								,	Telementer!
4		4					and i		an last of
									a Constant
-	R. P. Law				1.1	The set		- Chinese	in all all
66	···· X	66							
52	25	77							
52	93	75					1	1	

23

	in starter			Cat	8		
Name of Distri	lot	Pasteurellosis in cats	Undiagnosed diseases in cats	Epizeotic Entritis in cats	Feline typhoid	Total	Other causes
1		53	54	55	56	57	58
			1.5.91			5-1.5-	
Ahmedabad							
Broach and Panch M	ahals	*****				*****	******
Kaira		*****					
Surat							
Thana							
Ahmednagar							
Trutter and the	and the second	No					
East Khandesh							
West Khandesh		*				*****	
Nasik							
Poons							
	- Star						
Satara							
Sholapur					******		
Belgaum							
Bijapur		*****	283			983	
Dharwar		·			93	98	
Kanara							
						Charles of the	
Kolaba	- H			*****			*****
Ratnagiri				*****	*****		
Bombay Suburban	District						
Bombay City				· ·····			
	1. martin			125 12-8			
	Total		283		93	376	
Total for	1939-40	325		149	60	534	
Total for	1938-39						

TABLE

I-concld.

		Fo	wls		A Contraction	All Ani	mals.
g Fowl Cholera	8 Ranikhet	B. Fowl Pox	S Other Diseases	59 Total.	2 Other causes	S. Total (contagious disease).	S Total other causes.
		18		18	No saon	473	He good to
	200	34		34	trim Lines	540	1
10		Dell' delle		-			
10 2	<u>g</u> 3			33 2		301 238	and the second
1 1-5		***				10-2-1-1	***
***	815	***		315		658	***
5	59	. 6	***	70		. 1,102	••••
23			7	30		1,796	
2	5			7		1,113	·'
						821	-14
17	738	80		835		1,465	***
41	62	9		112		1,050	
	165	28		193		912	***
	153	6		159	E.	1,855	
105	158	80		293		1,794	
23		ale .		and the second			
	5		***	5 16		2,079 297	***
	**	. 10					
31	***		***	31	• •••	125	***
		10	***	63. ***	•••	166	ing spill
	30			30		101	***
						67	
236	1,713	227	7	2,183		16,963	
303	3,817	311	16	4,447		20,420	#
460	5,024	32	128	5,644		21,973	

RP Bk Qa 84_4

Summary of results of Preventive Inoculation in the

								1. the
District.		Name diseas again whici inoculat was und taken	tion ler-	Method o inoculatio	ť.	Source of	Product.	Number o outbracks in which inocula- tion was under- taken,
• 1	1	2		3		4		5
Infected Villa	ges.							1
Ahmedabad		Rinderpe	st	Serum alone		Imperial Research Mukteswar.	Veterinary Institute,	1
Ahmednagar		Do.		Do,		Do.		1
East Khandesh		Do.		Do.		Do.		1
Poona		Do.		Do.		Do.		3
Dharwar		Do.		Do.		Do.		2
Infected Villa	ges.						Total	8
Ahmedabad	1	Binderpes	t	Goat V Vaccination.	irus	Bombay V College.	oterinary	15
Broach and Mahals.	Panch	Do.		Do.		Do.		16
Kaira		Do.	**	Do.		Do.		5
Surat		Do.		Do.		Do.		2
Fhana		Do.		Do.		Do.		8
Ahmednagar		Do.		Do.		Do.		5
East Khandesh		* Do.		Do.		Do.		127
* West Khandesh		Do.		Do.		Do.		71
Nasik *		Do.		Do.		Do.		40
						Carrie	dover	289

Number of villages affected	Bovine population of affected	unin in e	er of a nich d nocula course tbrea	ied sted s of	Number	of an sulated	imals 1.	which	mber ted a th die disea	nimals d of	
in these outbreaks.	villages.	Bovines	Equines	Others	Bovihes	Equines	Others	Bovines	Equínes	Others	Remarks
6	. 7	8 B	9	0	е 11	12	0	14	15	0 16	22 17
	-		-								
1	462	5			41			2			
1	650			46			46				
1	400		•••	4			42	•			
3	314	15			181			4		***	
2	752	5			183						
			1	-	10 000	-		4		-	
. 8	2,678	25		50	405		88	6	***		
15	/ 6,850	190	•••		1,618			9			
16	18,711	299	•••		1,568						
5	5,214	89			466	•••		7			
2	800	50			178			8			
8	2,620	128			687			2			
5	8,906	38			789			1			
127	77,449	1,521		•••	<u>93,</u> £78	•••		55			
71	49,020	1,534	•••		11,492			12			
40	24,474	336			8,544			29		***	
289	182,044	4,185			47,620			123			-

Bombay Province during the year 1940-41.

II.

TABLE

						and the second	E Contraction
District.		Name of disease against which inoculatio was under taken,	n	Method of inceulation.	and the second se	Source of product.	Number o outbreaks in which inocula- tion was under- taken.
1		2		3	and a second	4	5
					No line	Brought forward	. 889
Infected Villages-	-contd.						
Poona		Rinderpest		Goat Vin Vaccination.	rus	Bombay Veterinary College.	8
Satara		Do.		Do.		Do	9
Belgaum		Do,		Do.	***	Do	. 1
Dharwar		Do,		Do.	***	Do	12
Kanara		Do.	•••	Do.	•••	Do	. 9
						Total .	314
Clean Villag	es.						
Ahmedabad		Rinderpest		Goat Vin Vaccination.	us	Bombay College, Veterinary	. 20
Broach and Mahals.	Panch	Do.		Do.		Do	. 15
Surat		Do.		Do.		.Do	4
Fhana	•••	Do.		Do,	***	Do,	19
Ahmednagar	-	Do,		Do,		Do	7
East Khandesh		Do.		Do	1	Do	87
West Khandesh	-	Do.		Do.		Do.	52

E million

1

II—contd.

Number of villages affected in these	Bovine population of affected	unin in c	r of an ich die ocula ourse tbreak	ed ted of	Number	of ani ulated	imals I,	inocula whic	nber ted an h died disea	imals 1 of	
outbreaks.	villages.	Bovines	Equines	Others	Bovines	Equines	Others	Bovines	Equines	Others	Remarks
6	7	8	9	10	11	12	13	14	15	16	17
289	182,044	4,185			47,620			123			
		Canon a					12.20				
8	1,738	19	·		663						
2	500.	1			109	•••		***	***		
1	1,898	õ			39						
12	11,019	104			2,694	•••		5	•••		
2	349	13			66		101				
314	1,97,548	4,397			51,291			128		***	
	11,239		1.		986						
	5,600				1,835						
	1,004				238						
	8,075				943				***		
	4,933				1,080						
	63,067				13,001			4			
	27,380			***	4,478						

TABLE

District.	Name of disease against which inoculation was under- taken.	Method of inoculation.	Source of product.	Number e outbreaks in which inecula- tion was under- taken.
	1.159.158	20.00		132
1	2	3	4 -	5

Nasik		Rinderpest		Goat Vaccinatio	Virus	Bombay College.	Veterinary	8
Poona	***	Do.	***	Do.		Do		5
Satara	***	Do.		Do.	•••	Do		7
Sholapur	***	Do.		Do.		Do.		9
Belgaum	•••	Do.		Do.		Do.		1
Bijapur		Do.	•••	Do.	•••	Do.		8
Dharwar	-	Do.		Do.	•••	Do.	1987 1 ····	S0
Kolaba _	•	Do.		Do.		Do.		7

Total ... 272

Infected Villages.

Ahmedabad			Rinderpest		Sero-Vaccination.	Research	Veterinary Institute, and	1
Kaira			Do,	***	Do	Bombay College. Do.	Veterinary	5
Thana			Do.	***	Do	Do.		5
Ahmednagar		***	Do.		Do	Do,	···· •	1
East Khandesh			Do.		Do	Do.		10
Poona	145		Do.		Do	Do.		4
Satara		***	Do,		Do	Do,	***	1
							+	
	324	1	1313				Total	97

II—contd.

Number of villages affected	Bovine population of affected	unin in c	r of an ich di iocula ourse ibreak	ed ted of	Number inoe	of ani glated	mals	Nur inocula whic the	nber ted an h dise disea	of imals l of se.	
in these outbreaks.	villages.	Bovines	Equines	Others	* Bovines	Equines	Others	Bovines	Equines	Others	Remarks
6	7	8	9	10	11	12	13	14	15	16	17
	6,547		•••	the state	1,141	***					
	3,000		, ha		432		***				
	4,750				103						
	8,695	***	-		1,110						
	9				9	***			,		
	7,156				665		***				
	23,076				2,282	***	***	4			
	2,300 ,				480						
	171,830				28,733			8,			
1	300	5		:	10						
5	5,214	15			169			***	***		
5	5.+00	14			600			1		-	
1 1	36	2			34		: 4.47.	1			
_10 /	4,020	17	-		196	***	•••		***		
4	206	3			261			A+4			
1	350	3			25					***	
27	15,326	59			1,225			2			

TABLE

District.		Name disea again whic inocula was un taken	se st h tion der-	Method inoculat	l oř iion.	Source of	product.	Number o outbreaks in which inocula- tion was under- taken.
1		2		3		4		б
Clean Villages.				1223				
Fhana		Rinderpe	st	Sero-Vaccin	ation.	Imperial Research Mukteswar Bombay College.	Veterinary Institute, and Veterinary	, 1
West Khandesh	•••	Do.		Do.		Do.		9
anara		Do.		Do.		Do.		1
1 1 1 1			1				237	
			1000				Total	a the second

Number of villages affected	Bovine population of affected	unin in c	r of an ich die ioculat course tbreak	ed led of	Number inoc	of ani ulated		inocula	mber ated an ah dise diseas	imals of	
in these outbreaks.	of affected villages.	Bovines	Equines	Others	Bovines	Equines	Others	Bovines	Equines	Others	Remarks.
6	5	8	9	10	11	18	13	14	15	16	14
	150				8						
	Non they		12	3.6	a the set	20	1200			1	
	6,730				274			***			
	115				89		•••				
	6,995				366						1100

33

	2		10			1		TABL
District.	* District.		of se st h tion der- n.	Method		Source of	Number outbread in which inocula tion wa under- taken,	
. 1		2	24	3		4		5
Infected Villa	765.						1111	
Ahmedabad		Hæmorri Septicæ	hagie mia.	Serum alon	8	Imperial Research	Veterinary Institute.	1
Broach and Mahals.	Panch	Do,		Do,		Do.		2
Surat		Do.	•••	Do.		Do.		8
Thana	440	· Do.		Do.		Do.		10
Ahmednagar		Do.		Do,		Do.		13
East Khandesh		Do		Do.		Do.		4
West Khandesh		Do.		Do.		Do.		7
Nasik		Do.		Do.		Do.		7
Poona		Do.		Do.		Do.		2
intara		Do.		Do.	***	Do,		14
inolapur		Do.		Do,		Do,		4
Belgaum		Do.		Do.	***	Do.		40
lijapur		Do.		Do.		Do.		6
Dharwar		Do.		Do.		Do.		55
lolaba		T	1000					UU
		Do,	•••	Do.	***	Do.	***	2
latnagiri	414	Do.		Do.		Do.		5
			1	-	-		-	
					1 1		Cotal	150

TABLE

II—contd.

Number of villages affected in these	Bovine population of affected villages.	unin in c	r of a ich di iocula ourse tbreal	ed ted of	Number	of an ulated	imals 1.	Nu inocula white the			
outbreaks.	THUSON.	Bovines	Equines	Others	Bovines	Equines	Others	Bovines	Equines	Others	Remarks.
6.	7	8	9	10	11	12	13	14	15	16	17
1	461	. 11	1		461			4			1
2	1,150	21			375			4			
8	8,905	61			564						1
10	1,625 195*	96		53	381		109	2			
13	9,483 3,3: 2*	78		25	1,340		201				
* 4	7,850	17			500						
Ţ	* 1,900	87			380			1			1
7	5,190	36			265			1			and the second s
2	320	9			236	***		•	•••	***	
14	16,500	172			545					***	
4	4,784	46			216						1.2.2.
40	29,783	271	***	·	2,343			6	'		
6	6,450	164			2,783	•••		1			
55	37,270	478			4,810			10			
2	550	8			76					***	
6	2,600	41			. 299			1	'		
180	129,821 3,547*	1,546		78	15,374		310	30			*Sheep & Goats.

TABLE

District.		Name diseas agains which inoculat was und taket	e t ion ler-	Method of inoculation		Source of product,		Number of outbreak in which inocula- tion was under- taken.
1		2		3		4		ъ
Clean Villages.							2.	
Poona		Hæmorrh Septicæ	agi c mia.	Serum alone	***	Imperial Research	Veterinary Institute,	. 1
Satara		Do.		Do.		Mukteswar. Do,		1
	1				1		Total	2
Infected Villages	r.						20 .	
Ahmedabad		Hæmorrh Septicæi	agie	Vaccination		Imperial Research	Veterinary	1
Broach and P Mahals.	anch	Do.		Do.	•••	Mukteswar. Do.	Institute,	6
Kaira		Do.		Do.		Do,		3
Surat		Do		Do.		Do.		15
° Chana		Do,		Do.		Do.		6
Ahmednagar		Do.		Do.		Do.		9
dast Khandesh		Do.	***	Do.		Do,		1
West Khandesh		Do.		Do.		Do,		2
Sasik		Do.		Do.		Do.		7
Poona		Do.	•••	Do.		Do,	***	1
Satara		Do.		Do.		Do.		15
Sholapur		Do.		Do.		Do.		7
Belgaun		Do.		Do.		Do.		48
Bijapur		Do.		Do.		Do.		4
Dharwar		Do.		Do.		Do.		76
Kanara	• ••	Do.		. Do.		Do.		1
							-	

+

II—contd.

Number of villages affected in these	Bovine population of affected villages.	in c	r of an ich di iocula ourse tbreak	of	TIMTTOOL	of an alated	imals l.	whic	mber ted a h die disea	nimals d of	
outbreaks.	Villageo.	Bovines	Equines	Others	Bovines	Equines	Others	Bovines	Equines	Others	Remarks.
6	7	8	9	10	11	12	13	14	15	16	17
	94				69						
	800				35			*** *			
	894				104	•••					
. 1	200	5			20						
6	5,600	81			178				•••		
3	2,160	18			606	***			•••		
15	6,450	61			1,320						
6	1,250	25		***	298				•••		
9	3,585 400*	25		40	687		200				*Sheep and
1	6,000	14			131						Goats.
2	1,000	11			90						
7	\$,100	49			716						
1	400	15		***	61				•••		
15	11,544	139			\$36			1			
7	1,465	77			574						
48	37,283 -	354			3,535			5			
4	4,750	42			625						
76	59,247	605			8,738			3			
1	100	3			41						
202	148,184 400*	1,474 .		40	18,556		200	9			

TABLE

District.		Nam dise agai whi inocul was u take	nst ch ation nder-	Metho inocala	d of tion.	Source of j	product.	Number o outbreaks in which inocula- tion was under- taken.
1		2	1.1	8		4		Б
Infected Villa	768.			1 - Sala		1.1.310		
Satara		Hæmorr Septica	bagi c emia.	Vaccinatio	n	Mysore Seru tute, Bangalo	m Insti-	11
Belgaum ,		Do.		Do.	1			
Dharwar		Do.		Do.	and the	. Do.		27
Ratnagiri		Do.	- + + + +	Do.		1 All and a second		8
						20.		2
						1	Cotal	48
Clean Villages.			10.14			Grand Total of rrhagic Sep Vaccination (Villages).		250
Ahmedabad	•••	Hæmorri Septicæ	nagie mia.	Vaccination		the second se	erinar y stitute,	5
Broach and I Muhals.	Pauch	Do.		Do.		Do.		20
Kaira ·		Do.		Do.		Do.		125
Surat		Do.		Do.		Do,		17
Thana		Do.		Do.		Do,	***	14
Ahmednagar		-	19					14
East Khandesh	***	Do.	••••	Do.	***	Do.		1
Nasik		Do.	***	Do.		Do,		4
Satara		Do.	***	• Do.	***	Do.		2
Belgaum	***	Do.		Do.		Do.		17
Bijapur	***	Do.	***	Do.		Do.		16
Dharwar		Do.	***	Do.		Do.		7
	***	Do.		Do,	***	Do.	S	8
Kanara		Do,	***	Do.	•••	Do.		2
						To	tal	127
Clean Village. jatara	H	læmorrha Septicæn	gic V	accination		Mysore Serum	Insti-	1
		Del Holen			1	cute, Bangalore.	201 4 10	-
					12/2		al	1
					0	Frand Total of H trhagic Septic Vaccination (Viilages).		128

Number of villages affected in these	Bovine population of affected villages.	unin in c	er of a lich di hocula course tbreak	ed ted of	Number	of an culate	imals d.	Nu inocula whic the	5		
outbreaks.	vinages.	Bovines.	Equines.	Others.	Bovines.	Equines.	Others.	Bovines.	Equines.	Others.	Remarks.
6	7	8	9	10	11	12	13	.14	15	16	17
	120057			1999				1		Reel	
11	9,506	59	•••		421				•••		
27	29,563	182			1,934			1			
8	5,618	61			679		***	***		***	
2	1,300	16			106			***	***	***	
48	45,987	318			3,140		***	1			
250	1,94,121 400*	1,792	-	40	21,696		200	10			
	1,140				669				•••		
	11,415		•		609						
	18,240				1,159						
	5,737	`			954			1			
	4,236 106*				1,222		137				
	100				40		***				
	602				274	***					
	1,125	***			87	••••		***		***	
	8,200				247						
	11,564				502	***			***		
	1,384	***	***		206		***			***	
	4,471		***		693		***				
*****	150				71						
	68,864 105*				6,822	(127	, 1	•••		
	1,000				69		Q				
	1,000				69						
	· 69,364 106*			***	6,891	•••	127	1			*Shee and Goats

2.2

1

TABLE

District,		Name disea again whic inocula was un taken	se st h tion	Method inoculation	of on.	Source of	product.	Number outbreak in which inocula- tion was under- taken.
1		9		8		4		5
Infected Villa	ae8.	an Ak		1 .		1		A. 2
Bijapur		Hæmorrl Septicæ	nagi o mia-	Sero-Vaccina	tion.	Imperial Research Mukteswar.	Veterinary Institute,	1
							Total	1
Infected Villa Broach and Mabals.	Sec	Black Que	rter.	Vaccination		Imperial Research Mukteswar.	Veterinary Institute,	1
Ahmednagar		Do.		Do.	***	Do.		51
Nasik	***	Do.		Do.		Do.		10
Poona		De.		Do,		Do.		29
Satara		Do.		Do,		Do.		48
Snolapur		Do.		Do,		Do.		
Belgaum		Do.		Do.		Do.	the state	
Bijapur		Do.		Do.	111	Do.	1000	41
Dharwar		Do.		Do.		Do,	12	91
Ratnagiri	***	Do.		Do.		Do.		42
			0	42-11-11		20.		4
					1	Eler - F	Fotal	379
	1-11						-	
Clean Villages	4						5	
hmednagar	E	llack Qua	ter,	Vaccination	1	Imperial Ve Research I Mukteswar.	terinary nstitute,	8
Poona		Do.		Do.		Do.	***	4
Satara		Do.		Do.		Do,		18
holapur		Do.		Do,		Do.		7
Belgaum	***	Do.		Do.	***	Do.		3
Bijapur		Do.		Do.	***	Do.		4
Dharwar		Do.	***	Do.		Do.		3
	Barriss and Park		100		10000		A COLORED	A DECK OF AN AD

Number of villages affected in these	Bovine * population of affected	wi uni in	er of a hich d nocul cours tbrea	ated e of	Numbe	er of a oculat	nimals ed.	inocu wl tł	Is		
outbreaks.	villages.	Bovines.	Equines.	Others.	Bovines.	Equines.	Others.	Bovines.	Equines.	Others.	Remarks.
6	7	8	9	10	. 11	12	13	14	115	16	17
. 1	500	13			57			· · ·			-
1	500	13			57						alle an
1	1,500	1			59						Arriver -
51	27,530	315			6,857	***	100	1			274
10	5,964	52			532						and a
29	23,514	200			3,675			3			1.00
48	32,564	263			2,801			5	***		
56	43,901 1,000*	383		35	3,920		36	1	***	***	and
41	28,644	358			3,041			5			
91	61,413	635			8,131			3			
42	23,287	194			5,102						-
4	1,900	12			245						
373	250,217 1,000*	2,413		35	34,354		36	18			* Sheep and Goats.
	Condition of	- J. B. Brywell	175				State P	19. 100		-	- Lange
	4,201				272						
	800	***			11						
******	14,400			****	411					***	
	2,398	·	***	• •••	155	•••					
	3,409	A and the			69		Cate D				
	1,018				267						
	1,003 -	*		•••	443				***		
	07 000				1,628						

BP Bk Qa 8-6

TABLE

District.		Name of disease against which inoculatio was under taken.	n	Method of inoculation		Source of (Number o outbreaks in which inocula- tion was under- taken.	
1, 14		2		3		4		5
Infected Villages.								
Thana	1	Anthrax		Serum alone		Imperial Research Mukteswar.	Veterinary Institute,	2
West Khandesh		Do.	***	Do.		Do.		1
Nasik		Do.		Do.		Do,		2
Sholapur		Do.	294	Do.		Do.		9
Belgaum		Do.		Do.		Do.		- 1
Dharwar		Do.		Do,		Do.	1571	5
Kanara		Do.		Do.		Do.		2
Infected Villages.			1 1 1 1 1 1 1 1 1 1 1 1 1 1 1 1 1 1 1				Total	- 15
Nasik	1	Anthrax	•••	Vaccination		Imperial Research Mukteswar.	Veterinary Institute,	1
Satara		Do.		Do.		Do,	110.00 and	1
Dharwar		Do.		Do.		Do.		2
Clean Village.					Contraction of the local distance of the loc	1.1.11	Total	4
Dharwar	1	Anthrax		Spore Vace tion.	ina-	Imperial N Research Mukteswar.	/eterinary Institute,	1
				10 -			Total	1
Infected Villages.								
Ahmednagar		Fowl Pox	**	Vaccination		Imperial Research Mukteswar.	Veterinary Institute,	1
Belgaum		Do.		Do.		. Do,		1
				Trans Bullion		E. Landa	Total	2

II-contd.

Number of villages affected in these	Bovins population of affected	un in	ber of hich inocu cour utbrea	lated se of	Numl	ber of i	animals ed.	inoc wi	ls		
outbreaks.	villages.	Bovines.	Equines.	Others.	Boviness.	Equines.	Others,	Bovines.	Equines.	Others,	Remarks.
6	. 7	8	9	10	11	12	13	14	15	16	17
							1.	12	Louis	1 m	1
2	225	18		197710	191		ine.	2	1		locucie
1	658	4			38						123
2	1,000	8	***		•111						REAT
2	953	19	•••		145						Locust
1	900	4			54			1	***		
. 5	2,061	95	***		198	***		•••			
2	39	3			20						
15	5,866	80			687			3			Takana I
1	600				400						
1	400	4			16			***			
8	1,150	13			123					***	
4	2,150	17			539						
	12			***	. 11						
	12				11						
1	45			2			30			9	
1	5,000			6			9				
2	5,045*			8			39			2 *	Fowls

TABLE

District.	Name of disease against which inoculation was under- taken.	Method of inceulation.	Source	of Produc		Number of outbreaks in which inocula- tion was under- taken.
	2	3		4		5
Clean Villages.						
Ahmedabad	Fowl Pox	. Vaccination	Imperia Resear Mukte	ch Instit		
Broach and Par Mahals.	nch Do	Do.		Do.		4
Ahmednagar	Do .	Do.		Do.		* 1
	and a new are	an and		Tota	.1	3
Infected Villages.						
Kolaba	Fowl Choler	a. Serum	Imperia Resea Mukte	rch Instit	nary tute,	1
	-	1		Tota	a	1
Infected Villages.						
Kolaba		a. Vaccination	Duperir	d Veteri	nary	1
Kolaba			Resear	rch Insti		
	14 1 14 1 10 10 10 10 10 10 10 10 10 10 10 10 1			Tota	a	1
Infected Villages.						
Kolaba	Fowl Chole	ra- Sero-Vaccinati	Resea	al Veter arch Insti eswar.	inar5 itute	1
				Tot	al	1
	- mail a star gas	1 20 12-3	S. S	Grand Tot		

II-concld.

Number of villages affected in these	Bovine population of affected	unin in co	t of an ch die oculat ourse breaks	d ied of	Number inoc	of an ulated	imals I.	inocula	nber o ted an h died diseas	imals	
outbreaks.	villages.	Bovines.	Equines.	Others.	Bovines.	Equines.	Others.	Bovines.	Equines.	Others.	Remarks.
6	7 .	8	9	10	11	12	13	14	15	16	17
		1	ŀ		1		Contraction of the				
	26	0					26	•••		•	
	100						100			9	
	200						60			•••	
	326*						186			2	*Fowls
1	400		1	6			3			1	An and a second
1	400*			6			3			1	*Fowls
										1	1000
1	400			20			4			3	an and
1	400*			20			4			2	*FowIs
	Ale and										and the
1	800			26			14			3	
1	300*			26			14			3	*Fowls
*****	10,73,401 6,103† 6,471*	10,272		203† 60*	163,361		761- 246*	206			tSheen and Goats. *Fowls

1.2

	Veterinary	ssistant	Numbe	er of in-; during	patients the year.	treated	Num	ber of out durin
District.	a Number of Vet Institutions.	"Number of Veterinary Assistant Surgeons employed.	- Bovines.	er Equines.	on Others,	a Total.	æ Bovines.	e Equines.
							1 State	
Ahmedabad	7	7	291	74	36	401	4,196	1,596
Broach and Panch Mahals.	6	6	215	82	27	324	5,167	1,660
laira	6	6	351	24	2	377	6,076	719
urat	6	6	238	83	10	331	5,660	1,181
hana	5	5	11	8	6	25	3,109	718
hmednagar	8	8	110	15	6	131	14,223	1,248
ast Khandesh	12	12	149	32	8	189	32,559	2,761
Vest Khandesh	8	. 8	34	16	5	55	12,920	3,474
asik	7	7	190	36	49	205	13,184	1,450
00Da	7	7	568	58	90	716	11,723	847
stara	11	11	147	7	4	158	14,918	657
holapur	7	7	\$18	42	. 11	471	9,073	1,111
elgaum	6	6	317	25	39	381	10,351	589
ijapur	8	8	46	5	4	55	10,646	920
harwar	9	9	183	12	14	209	10,554	396
anara	3	3	96		2	98	3,940	22
olaba	3	3	6	3	1	10	2,044	104
atnagiri	2	2	18			18	1,776	16
Total	121	191	3,318	522	814	4,154	172,119	19,462
Total in 1939-40	120	120	3,159	529	282	3,970	159,229	18,868
Total in 1938-39	120	120	3,219	650	313	4,182	160,046	20,200

Statement showing the number of animals treated and castrated at

TABLE

III.

the Veterinary Hospitals and Dispensaries during the year 1940-41.

patients he year.	treated	out- the	supplied ut not is.	C	astration	perform	. be	1	1
Others.	Total.	Grand total of in and patients treated during . year.	Total number of cases sup with medicine but brought to institutions.	Bovines.	Borines. Equines. Others. Total.		Receipts.	Expenditure.	
10	11	12	13	14	15	16	17	18	19
					1			1	1
1				Sec. 1				Rs.	Rs.
3,111	8,903	9,304	1,126	38	22	51	m	14,707	10,67
1,598	8,350	8,674	1,492	349	17	21	387	5,638	7,0
869	7,657	8,034	1,421			5	5	6,047	6,88
2,041	8,882	9,213	1,801	359	89	967	715	9,637	8,64
2,088	5,915	5,940	1,165	169	4	7	180	9,127	8,95
3,102	18,573	18,704	4,118	6,763	5	29	6,797	9,746	10,46
6,487	41,807	41,996	2,797	2,968	246	* 24	3,238	17,537	17,53
2,789	19,163	19,218	2,298	849	500	11	1,360	10,976	11,38
2,596	17,230	17,435	1,731	2,271	90	6	2,367	15,822	15,58
3,531	16,101	16,817	2,843	2,694	6	30	2,730	12,616	12,61
2,912	18,487	18,645	4,888	3,067	3	125	3,195	16,944	16,84
3,676	13,860	14,331	1,632	8,241	7	154	2,402	8,965	- 9,37
3,714	14,654	15,035	3,296	2,414	30	479	2,923	10,584	10,58
3,848	15,414	15,469	2,676	3,716	22	1,126	4,864	9,209	10,26
3,873	14,823	15,032	978	1,893	17	1,170	3,080	22,347	12,80
489	4,451	4,549	3,408	148		21	169	4,425	4,18
376	. 2,524	2,584	1,625	121	3		124	3,982	3,98
376	9,168	2,186	2,992	158	1	5	164	2,896	3,11
17,381	238,962	243,116	42,167	30,218	1,062	3,531	34,811	1,90,605	1,80,98
4,714	222,811	226,781	38,659	31,918	1,103	3,429	36,450	1,72,604	1,64,784
8,174	993,420	227,602	34,957	33,890	1,010	3,051	37,951	165,748	167,321

Statement showing the number of animals treated and castrated by

				Veterinary iployed.	visited by Surgeons.	(lastration	ions performed.					
	District.		X X		Number of Veterinary	Bovines.	Equines.	Others.	Total.				
	1		-	2	3	4	- 5	6	7				
hmedabad	Post -	1.4		7	675	95	2	13	110				
roach and	Panch M	ahals		6	717	350	1	***	351				
aira				6	539	4	* 1		5				
rat	We de la			6	784	765	28	11	804				
ana				5	691	370		3	373				
imednaga	r			8	1,260	4,915		18	4,933				
st Khand	esh		2	12	1,529	2,316	41	20	2,377				
est Khand			***	8	1,201	1,202	35	54	1,291				
sik	eo an		***	7	1,091	1,250	23	6	1,279				
ODA	The second se		23	7	890	1,830	4	174	1,508				
tara		1234	***	11	1,237	1,334		24	1,358				
olapur				7	646	1,305		67	1,372				
States 1		Non and a second	-		1 1 1 1	1	100						
lgaum	***	***		6	1,174	1,188	4	269	1,461				
japur	**		***	8	1,127	2,439	2	1,033	3,479				
harwar		***		9	1,292	2,655	3	\$15	2,973				
anara			***	3	472	222		5	227				
alaba			***	3	431	165			165				
atnagiri	***			2	290	433		1	433				
		Total		191	16,046	22,338	149	2,019	22,499				
									-				
	Total	in 1939-40		120	13.561	18,516	148	1,219	19,883				
-	Total	in 1938-39		120	12,942	18,580	73	866	14,519				

B K S T A E V N P s S B B D K B B

Treate	d for cont	agious dise	4805-	Treated	for non-o	ontagious di	seases.	castration treated.
Bovines.			Others. Total. Bovines.		Equines.	Others.	Total;	Total number of castrations performed and cases treated.
8	9	10	11	12	13	14	15	15
320	11	76	- 407	1,304	168	59	1,531	2,04
1,313		69	1,382	1,990	248	161	1,699	. 3,43
640	R	55	695	2,167	- 33 .	109	2,309	3,00
1,270		285	1,555	3,407	336	56	3,809	6,16
263	77	11	351	920	275	68	1,263	1,98
7,676	1.	201	7,877	1,984	151	151	2,286	15,09
4,911	***	54	4,965	5,203	330	. 210	5,743	13,08
2,651		38	2,684	3,472	573	85	4,130	8,10
6,487		140	6,627	2,788	254		3,125	11,03
4,265	N	64	4,329	1,262	49	63	1,40	7,23
2,498		92	2,590	5,846	106	344	6,296	10,24
655	1	71	727	2,001	81	74	2,155	4,25
2 871		257	3,128	4.406	126	179	4,711	9,30
2,930		249	3,179	2,925	197	214	3,335	9,99
4,243		116	4,359	6,137	67	137	6,341	13,67
4,816	3	40	4,859	1,197	3	6	1,186	6,22
1,098	77		1,175	1,125	42	89	1,256	2,59
761			761	247		. 6	258	1,44
49,668	169	1,813	51,650	47,611	3,039	9,130	52,7±0	128,92
25,801	71	1,691	27,563	37,820	2,448	1,476	41,739	89,18
43,642	253	2,491	46,366	29,824	1,906	1,803	33,033	98,91

Veterinary Assistant Surgeons on tour during the year 1940-41.

SM Bk Qa 3-7

TABL	E
rents performed in th	he
Number of animals eastrated.	

Statistics of castrations and treatments performed in the

Name of District.	Name of District.	Nu	mber of anir treated.	nals	Nu	nber of anir castrated.	nals
		Bovines.	Equines.	Others.	Bovines.	Equines,	Others.
Ahmedabad	•••	7,042	1,978	3,455	133	24	64
Broach and Pa	nch	9,521	2,149	1,858	699	18	21
Kaira		10,526	814	1,194	4	1	6
Surat	-73	19,824	1.779	2,579	1,124	117	275
Thana		4,741	1,088	1,048	496		6
Ahmednagar	***	32,618	1,562	3,738	11,678	5	47
East Khandesh		47,388	3,413	7,077	5,284	287	44
West Khendesh		21,911	4,430	3,280	2,051	535	65
Nasik		25,334	1,893	2,870	3,521	113	12
Poona	•••	21,451	1,004	4,442	4,024	-10	204
Satara		29,135	820	8,772	4,401	3	149
Sholapur		14,673	1,308	4,237	3,546	7	221
Belgaum	44	22,253	784	4,594	3,602	34	718
Bijapur		21,128	1,301	5,710	6,155	29	2,159
Dharwar	•••	24,695	. 495	4,493	4,548	20	1,485
Kanara		13,571	28	580	370		26
Kolaba		5,946	248	561	286	3	
Ratnagiri		6,176	27	422	591	1	5
Bombay Suburban		894	75	1,246	43	4	4
Bombay City					*****		
Total		333,827	25,196	57,189	52,556	1.211	5,543
Lotal for 1989-40		273.385	23,946	52,394	5,0434	1,251	4,648
Total for 1938-39		271,1,35	34,085	51.254	47,470	1,083	3,917

		Live Stor	sk populatio	n.	
Bov	ines.		Equines		Others
Males.	Females.	Males.	Females.	Colts, Fillies, Mules and Donkeys,	Males and Females.
175,228	298,870	2,485	3,856	12,171	160,815*
265,520	271,540	2,935	2,662	5,986	329,993
180,687	281,608	599	1,113	6,059	139,138
177,601	213,188	1,809	596	1,123	437,391
961,584	242,769	2,325	136	578	535,809
385,282	345,756	5,345	9,935	10,929	838,269
285,299	302,884	5,546	1,664	6,669	328,963
266,632	238,783	10,413	1,849	6,198	353,789
381,454	350,170	7,127	2,940	6,298	601,885
317,006	306,405	2,787	3,249	6.249	944,502
303,907	380,872	2,165	1,733	- 4,431	1,053,928
227,495	213,096	1,963	2,640	4,812	694,192
2\$8,102	315,934	1,434	1,379	3,617	669,618
245,001	246,785	2,229	2,638	6,£65	735,714
285,773	299,851	1,211	773	4,455	379,328
133,902	133,257	21	23	. 144	207,345
196,236	179,289	477	214	972	517,285
			10 1 1 1 1 1 1 1 1 1 1 1 1 1 1 1 1 1 1	The Contraction of the	

127

306

4,791

56,095

55,095

61,669

66

65

163

37,704

37,704

39,706

Bombay Province during the year 1940-41.

380,562

10,871

7,971

4,757,113

4,757,113

4,869,561

301,851

30,977

22,665

4,976,546

4,976,546

5,092,933

Remarks.

877,190

30,407

95,021

9,925,602

9,925,602

3,792,846

763

588

166

88,872

\$8,872

86,053

				-						Nur	nber of	appr	oved bu				
		1	Prese Apr	nt on til 1940		Obta	ined	during	the yea	ar.	Casualties duri the year,						
				nder H. E. the Improvement	1	Numi	oer.	Ave	erage I Der	Price head		1					
Name of Distri	ct.	Property of Government.	Property of Local Bodies.	Gift Bulls working under H. Viceroy's Cathle Improv Scheme (Others).	Property of Government.	Property of Local Bodies.	Bulls	Property of Government,	Property of Local Bodies.	Others (Gift Bulls).	Property of Government.		Copperty of Local Bodies, Others (Retired or died),				
				1363				Rs.	1999		114991	1	1.0				
Sholapur	***	66	+		48		1		1		1 2	1					
Satara		36		34	21	ŧ		1 1 - 1			1 7*	}					
Ahmednagar	***	2	***	2			1	1.					. 2				
Poona	.40)	4	11		11+												
Thana	***	14	***	9	14							11	*				
Kolaba		6		***	1				***		4+8		4				
East Khandesh		32		23	12		···· 6		***	2.2	14						
West Khandesh		21		43	13						9		10				
lasik	***	17	1		10	***	1				7	1	34+7*				
bmedabad		26	1	8	9	***		300	***	200	6+1*						
aira		1		3	3		4	R8.	***	Rs. 2	1+12*						
roach and Pa Mahals.	nch	6		9	2		5 			-							
urat		2	· ····	10	1	***	2										
harwar		50		16	36		1										
ijapur		3		4	5		32 1		***		2+15*	***	5*				
elgaum		4		8	7	*** *					2*		1*				
anara	-			1				12.5	•••		3*						
atnagiri		***	***	1			***	121					1*				
ombay Suburban				5		***						***	1*				
							***	3 × 11					4				
Total	-	290	11	170	197	10	54				80						
Total for 1939-10						***		-	***			11	69				
Total for 1938-39																	

B

Statement showing the numbers of approved bulls at stud

* Retired. †Village Improvement

TABLE

in the Bombay Province during the year 1940-41.

t stud.	-			Net	cost f	issue a	and	ng to	Number	of bulls.	
Ba 31	lance in Ist Marc	hand h 1941	on		maint of bt	stud stud	9	according	one per		he year.
Froperty of Government.	Property of Local Bodies.	Others (Gift Buils).	Total.	Property of Government.	Property of Local Bodies.	Others (Gift Bulls).	Total.	Population of cows over 3 years Census.	Required to be maintained at fundred cows.	Number of cows sovered during the year,	
0-15				Rs.			1536				
100			100				1.15	91,022	910	804	0 029
105		1	106				1095	1,28,611	1,286	1,191	2,653 2,170
57	õ	33	95		***		1	1,88,109	1,280	1,876	50
2	***	3	5					1,47,976	1,480	1,465	100
15 16	***	••• 5	21					1,14,034	1,140	1,119	180
6	**		6		***		10.19	87,308	873	867	45
35			54				100	1,05,140	1,051	997)	
27	***	3	30			R	1	79.627	796	766	1,336
20			20	-12-0		iņ.	-13-5	1,82,823	1,828	1,808	
22		6	28	19,352-12-0		Rs. 4,300-1-5	23,652-18-5	76,692	767	739	3,000
4		8	12	Rs. 19	***	. 4.3	Rs. 23	21,170	212	200	800
8		9	17	B		Bs	B	79,866	799	782	350
3		12	15					62,709	627	612	382
69	3	12	84				1	92,731	927	8437	
6		35	41		***.*	13.3	1325	78,394	784	743	
8		8	16			1	1.3	74,136	741	725 -	1,665
	2		2		***		1.5	58,609	586	584	
			***		ave			1,23,920	1,239	1,239 j	
4		1	5					3,949	40	35	134
407	10	155	572					17,96,829	17,957	17,395	12,865
***	***		471						'		
			285	1			1			1	
		1 mg at				-1210	1		P. S. States		-

Scheme Bulls.

TABLE

Statement	showing	the numbers	of approved	male buffaloes
			J PP	

								Nu	mber of	approv	ved bulls
	Pr	esen	t on 1st 1940.	April		Obta	ined d	uring th	ne year.		Casual
	40		lies.		1	Number		Aver	age prie per head	e paid l.	ent.
Name of District.	Promotive of Consumment	TITIBADD TO MINDOT Y	Property of Local Bodies	Others. (Gift Bulls.)	Property of Govern- ment,	Property of Local Bodies,	Others. (Gift Bulls.)	Property of Govern- ment.	Property of Local Bodies.	Others. (Gift Bulls.)	Property of Government.
Sholapur -		4									
East Khandesh .		1					1				•
Abmedabad .		3							•••		3*
Kaira .	-	3		9			2	31			1+1*
Broach and Panc Mahals.	h	2						Rs. 100.			1
Surat .	•	1			1	•••		R8.			
Dharwar .		3		1	3		1		•	• •••	
Belgaum .	-	3				•••	2		•••		
Bijapur .							2				
Karwar							1				
Total		20		10	4		9				6
Total for 1939-40					***						
Total for 1938-39					*** #						

*Be

3 years during Number of at stud. bulls. Net cost for the year for the issue and maintenance of stud bulls. covered Balance in hand on 31st March 1941. Population of she-buffaloes over according to Census. ties during year. at Required to be maintained per hundred she-buffaloes. Number of she-buffaloes the year. Property of Local Bodies. of Local Bodies. of Government. of Local Bodies. Property of Government Short of requirements. Bulls.) (Gift Bulls.) (Gift Bulls. (Gift] Property Property Property Others. Others. Others. Total. Total. 200 38,687 386 382 4 4 *** 903 901 90,275 1 1 2 1,132 1.139 100 113,199 1,040 1,318 1,307 1,31,823 1 1 10 ... 1,873-3-0. 322-0-0. Rs. 2,195-3-0. 400 79,931 799 798 1 1 ... R8. Rs. 100 67,567 676 674 2 2 ... 99,790 998 991 1. 7 6 1 ... 465 1.94,000 1,240 1,235 ö 3 2 140 704 70,611 706 2 2 • • • ···· 26.714 267 266 1 1 ... 8,425 8,390 2,266 8,42,547 2 17 35 18 *** 30 28 ...

at stud in the Bombay Province during the year 1940-41.

tired.

VI-B.

TABLE VI-C.

				Number on 1st April 1940.							Obtained during the year.					
				Horses.				onke	ys,	н	orse	s.	Do	onkeys.		
	Prov	ince.		Property of Government.	Property of Local Bodies.	Others.	Property of Government.	Property of Local Bodies.	Others.	Property of Government.	Property of Local Bodies.	Others.	Property of Government.	Property of Local Bodies.	Others.	
					1 .		1	1	1							
Bombay				***		***		+18	•••					3.04	-773	
		Tota	a						*							
		Total for 1939-4	0													
		Total for 1938-3	9	***												

Statement showing numbers of approved Horse and Donkey Stallions at stud in the Bombay Province during 1940-41.

0	lasual	ties d yea	during the ar.				Balanc	e on 194	31st N	Iarch		Number of mares covered.		Population of Mares.	
H	orses.		Do	nkey	8.	н	orses.		De	onkey	1.	Horses.	Don- keys.	Horses.	Don- keys.
Property of Government.	Property of Local Bodies.	Others.	Property of Government.	Property of Local Bodies.	Others.	Property of Government.	Property of Local Bodies.	Others.	Property of Government.	Property of Local Bodies.	Others.				
				•**		*							•••		
						••••					***				**

													***		***

TABLE VII.

Abstract of Particulars regarding Cattle Fairs and Shows held during the year 1940-41 in the Bombay Province.

			hows		Tot	tal numl	per of sto	ock preser	nt.	
Name	Name of District.		Numbar of catile fairs and shows held.	Bulk.	Bullooks.	Cows.	Young stock.	Buffaloes.	Camels.	Others.
				Sec.			the total			-11100
Ahmedab	ad Distr	ict.								
Vantha			1		***			-	44	856
Sanand	•••	Ť]	1	12		450	50			
Broach and Dis	Panch M strict.	ahals								
Vagra			1	1	60	4	30	5		
Kaira	District.									
Anand	***		1	9	31	19	34	53	***	65
Surat.	District.						-			
Dhikhli			1	3	46	8	16			
Thana	District.									
Mhasa			1	1,000	4,500	150	500	1,000		75
East Khand	lesh Dist	rict.								
bengola			1	67	161	47	24	4		24
daheji			1		250					
							1.4.44	16 2		
harwad			1	40	60	40	85	25		
West Khand	lesh Distr	riot.						19214		
hulia			1	37	16	53	32	13		
hirpur	***		1	5	200	20	10	10		150
1 2 2 5		•••	1	1	4	4				
aloda	***		1	10	20	10	10	10		
arangkheda			1,	100	400	50	50	100		200

SM Bk Qa.3-8

			Average p	rice of anir	nals sold.	Martin .	1	that
Name of 1	District.	Bulls	Bullocks.	Cows.	Buffalces.	Camels.	Amount realised in fees.	Total number of animals competed for prizes.
		Rs.	Rs.	Rs.	Rs.	Rs.	Rs.	1
Ahmedabad	District.			123-4				
Vantha						84		***
Sanand	••• •••	******		******				.50
Broach and Pa Distri	nch Mahals ot.					+		
						•••		100
Kaira Di	strict.							
Anand					 s			251
Surat Dis	strict.					124		
Chikhli				••••••				73
Thana Di	strict.							
Mhasa .		30 to 60	40 to 60	15 to 25	20 to 40			100
East Khandes	h District.				3. 12.			
Shengola		*****						320
Maheji								50
	324 10							
Charwad .				*****				100
West Khandes	h District.	128.3						
Dhulia .								
Shirpur		20	50		50	 100	*	151
					******	Horses.		
								20
Sarangkheda		80 to 100	25 to 175	20 to 80	20 to 100			
the second s	Hard Land		LEAL VOL					

		The Devisit	Prize	e money pro	vided.		-
, Name of	f District.	From Provincial funda.	From local funds.	From other sources.	Total.	Amount actually awarded.	No. of meduls awarded.
Ahmedabo	nd District.	Rs.	Rs.	Rs.	Rs.	Rs,	
Vantha			*****				
Sanand		100		30	130	100	3
Broach and 1 Dist	Panch Mahals trict.						
Vagra.	••• •••			30	30	30	10*
Kaira 1	District.						
Anand		100		200	300	151	2
Surat 1	District.						
Chikhli	••• •••	100			100		2
Thana .	District.						
Mhasa			•	200	200	100	
East Khand	esh District.			19.32			
Shengola	*** ***	400		400	800	167	82
Maheji		198		12	210	192	81† 101 105
Charwad				75	75	75	30
West Khande	esh District.						
Dhulia							3
Shirpur							
m							2
Taloda	*** ***	*****	*****	50	50	50	2
Sarangkheda		*****				*****	
	* Cortificato		odals.	t Pagotees	5. § U	parnee.s	

* Certificates.

+ Medals.

; Pagotees.

			Number of catile fairs and shows held.	A. Wada	, Te	otal nun	aber of s	tock pres	ient.	
Name (Name of District.			Bulls.	Bulluocks.	Cows.	Young stock.	Buffaloea.	Camels.	Others.
Nasik	District.									
Nasik		-	1	25	75	3	8	10		
Poona	District.									
Baramati			1	15	· · · ·	16	8			
Satara	District.	301					1.3			
Patkhali	•••		1	250	70	1	140			
Borgaon			1	194	126	1	56		***	
slampur			1	2,500	1,000	200	150	250		
Brahmapuri			1	2,500	1,500	50	850	75		2
Ped			1	1,200	800	150	25	40]	1,000
Thanapur			1	1,000	1,500	500	400	500	***	1,000
fbaswad			1	567	7	61	***	66		93
lagóba	***	***	1	9,64	14	625		173		43
hingnapur	***		1	28	5	15	4		***	
newadi		•••	1	2,000	1,500	300	100	80,	-1	20
Sholapur	District.	-		1.490						
Gadda '' Sholapur,	fair	at	1	1,100	400	300	250	200		400
how of Well at Sholapur	fare Soci	ety	1	14	11	9	4	5		150
Pandharpur			1	900	300	200	800	100		1,500

		F	Average pric	ce of animal	ls sold.		1	that
Name of Di	strict.	Bulls.	Bullocks.	Cows.	Buffates.	Camels.	Amount realised in fees.	Total number of animals competed for prizes.
		Rs.	Rs.	Rs.	Rs.	Rs.	Rs. a. p.	
Nasik Di	strict.							
Nasik .								50
Poona Di	strict.							40
Baramati								-
Satara Di	strict.						30	1 27
Patkhal	•••	. 57	60					
Borgaon		60	50				50	
Islampur		., 60 to 150	40 to 100	20 to 50	40 to 100			
Brahmapuri	·	75	40	40	40			
Ped		75	30	8	16			***
Khanapur			75	30	60		•••	***
Mhaswad					*****		210	
Nagoba				*****			1,049	
Shingpapur					******		7	52
Anewadi			53	12	9			63
Sholapur 1	District.						- Andie	1
" Gadda." Sholapur.		st						
	Velfare :	at					***	200
Pandharpur								
			1	Total States	the second second	-		

				Pr	tize money	provided.		
Name	of Dista	tiot.	From Provincial funds.	From local funds.	From other sources.	Total,	Arnount actually awarded.	No. of medals awarded.
Nasik	Distric	et.	Rs.	Rs.	Rs.	Rs. a. j	p. Rs. a. p.	
Nasik			25			25	* 25	
<i>Poona</i> Baramati	Distric	t. 		9		9	9	
Satara	Distric	ı.						
Patkhal		***		•••••••				
Borgaon	·							
Islampur Brahmapuri						·		
Ped				•••••	******			
Khanapur				******				
Mhaswad					••••••	*****		*****
Nagoba		•••		300		300	276	*****
Shingnapur					80	80	78	
Anewadi	***	•••		·····	7	7	7	2
Sholapur .	District.		12. 17 A 14				5 x	
"Gadda " Sholapur.	fair	at				******		
Show of Welf at Sholapur	are Soc	iety		•••••	100	100	100	24* 7
Pandharpur								·····

* Silver cups.

Lo F

			shows		Tota	al numb	er of sto	ck presen	18.	
Name of District.			Number of cattle fairs and held.	Bulls.	Bullocks.	Cows.	Young stock.	Buffaloes.	Camels.	Others.
Belgaum	District.									
Yedur		A	T	1,200	900	50	300	50		10
Nandi		***	1	800	500	25	200	25		10
Barwad			1	2,000	2,500	20	450	10		20
Kokátnur	***	***	1	15	46	90	11	***		
Athni			1	669	1,248	468	261		***	25
Mangsuli	***	-	1	425	1,000	320	350			
Yadvad			1	600	1,200	50	25	50		***
Yellamma Saundatti.	Fair	at	1	2,000						•••
Bijapur	District.			1.5						
Bijapur	***		1	3,500	10,000	400	1,000	100		
Bagalkot	***		,1 #	200	500	25	75			
Dharwar	District.						3000			
Hubli			1	500	2,500				***	•••
Singtalur			1	100	3,000					
Gumgol			1	1,200	1,600	800	600	500		***
Shirhatti	. 3	***	1	1,300	1,600	400	500	400		***
Soodi			1	300	500	50	100			***
Sasvihalli	***		1	6	30	11	8			
Rattihalli			1	2,000	3,000	100	1,000			
Devargudda			1	12/10/20		3,365	1.00	199	100	
Kanana	District.		-				1201		Carl Bar	
Gokarn			1		<u></u>	20		98		
Ulvi		***	1	2 2 1 1	480			***		
	***	***					7,958	3,942	44	5,596
	Total		49	27,816	45,389	6,044	3,111 3,615			
						8,974	10,028	3,352	74	13,012
Total 1	lor 1999-40		52	26,363	49,578	0,012			1216	
				4,1		# 500	9,883	2,870		10,920
Total f	tor 1938-39		40	27,475	56,170	5,520	9,000	2,010	1	

				Average p	rice of anin	nals sold.			that
Name o	of District		Bulls.	Bullocks.	Cows.	Buffaloes.	Causels.	Amount realised in fees.	Fotal number of animals competed for prizes,
D			Rs.	Ru.	Rs.	Re.	*Rs.	Rs. a.	1
Yedur	1 Distric			192 100			15216		1
Nandi		•••		60	25	30	***		100
Barwad			73	50	25	30	***	***	75
Kokatnur		•••	75	60	25	45			, 150
Athni		***	100	60	40			***	43
Mangsuli			150	100	60	*****			300
Yadvad		***	100	******		******	P		***
Yellamma	 Fair	at	100	75	25	50			100
Saundatti.					******		***		
Bijapur	District.								
Bijapur	***		100 to 200	50 to 100	25 to 50	50 to 70			208
Bagalkot	***	***	150	100	30	S	***	1	100
Dharwar	District.								
Hubli	***	***	50 to 85	40 to 75					50
Singtalur		-	*****						95
Gumgol	•••		50 to 200	40 to 200	20 to 60	40 to 120			
Shirbatti		***	50 to 200	40 to 200	25 to 100	40 to 120			45
Soodi			60	100	40		***		46
Sasvihalli						******			55
Rattihalli			70	60	20				120
Devargudda	***							. 431-0	36
Kanara 1				1. 1. 1. 1.	- Andrews			5	
J okarn Jlvi		***	*****		25	60			
5141			*****			*****			
	Total	***						1,768-0	3,019
Total fo	r 1939-40							2,438-14	4,453
Total fo	r 1983-39							2,116-0	2,148

T	RLE	VTT-	-concld.
TT	TUTT	A TT-	

	A shall		1 mile	Prize	money pr	ovided.	ALT AND	Carl P
Name o	Name of District.		From Provincial funds.	From local funds.	From other sources.	Total.	Amount actually awarded.	No. of medals awarded.
			Rs. a. p.	Rs.	Rs.	Rs. a. p.	Rg. a. p.	
Belgaun	1 District.		1994	1243.6		122.201		
Yedur	***				150	150 0 0	150 0 0	2
Nandi					100	100 0 0	100 0 0	2
Barwad	***		25 0 0		150	175 0 0	175 0 0	9
Kokatnur	***	***			25	25 0 0	25 0 0	
Athni			75 0 0		125	200 0 0		
Mangsuli								
Yadvad					100	100 0 0	100 0 0	20
Yellamma Saundatti,	Fair	at			*****			
Bijapur	District.		2	12.000			- Sanala	
Bijapur			50 0 0	250		300 0 0	180 0 0	61
Bagalkot		***		200	150	350 0 0		31
Dharwar	r District.			1. N. 1.		1200		
Hubli		***	******					20
Singtalur				40		40 0 0	40 0 0	
Gamgol		***		*****				
Shirhatti		***		100		100 0 0	85 0 0	3
Soodi		***						8
Sasvihalli		***						11
Rattinalli		***		24		24 0 0	24 0 0	28 43*
Devargudda		***	50 0 0	50	10	110 0 0	103 0 0	
	District.			162303		1	3.6.24	
Gokarn							*****	
Ulvi		***						
	Total		1,123 0 0	973	1,994	4,090 0 0	2,342 0 0	348† 53* 10‡ 10\$ 24
Total f	or 1939-40	***	795 5 0	968	1,681	3,444 5 0	2,178 9 0	210† 41* 92¶ 2**
Total f	or 1938-39	•••	356 0 0	835	1,243	2,434 0 0	1,403 0 0	113† 57** 4*

*Certificates. † Medals. ; Pagotees. § Uprances. § Silver cups. ¶ Prizes. ** Shields. AP Bk Qa 3-9

TABLE VIII.

The information showing statistics of live stock slaughtered in recognised slaughter houses will henceforth be included in the annual report of the Live Stock Expert to Government, Bombay Province, Poona.

TABLE IX.

Statement showing the cost of Civil Veterinary Department in the Bombay Province during the financial year 1940-41 including the cost of the Bombay Veterinary College and the Bombay City and Harbour Veterinary Department.

			Amount		- Remarks
Major Head	Provinci	al	Local	Total	- Kemarks
1. Superintendence	Rs. a. 72,004	4 ^{p.}	Rs. a. p.	Rs. a. p 72,004 4	;
2. Verterinary Education and Research.	80,841 1	3 0		80,841 13	D
3. Subordinate Veterinary Establiment,	2,24,900	1 0	90,810 0 0	3,14,810 1 (
4. *Hospitals and Dispensaries	(A) 56,765	7 11	90,171 0 0	1,46,936 7 1	1
5. Breeding Operation (Horse)					
6. Other Charges ;-					internet
(i) Goat Virus Producing	6,638	0 1		6,638 0	1
Station. (ii) Schemes partly or wholly subsidised by the Imperial Council of Agricultural Research—		1			
(a) Veterinary Investiga-	6,094	8 9		6,094 8	9
tion Officer. (b) Scheme for control	1,510	8 6		1,510 8	6
of ticks, (c) Scheme for Investi- gation into Dis- eases of Poultry,	642	4 0		642 4	6
7. Charges in England	4,540	4 4		4,540 4	4
8. Loss or gain by exchange	7 1	14 8		7 14	8
Total	4,53,045	2 9	1,80,981 0 0	6,34,026 2	9
Deduct-Government grants to Veterinary Hospitals and Dispen- saries			34,535 11 9	34,535 11	9
sames. Deduct-Establishment charges recoverable from other Govern- ments, Departments, etc., Contri- bution from the Government of India on account of the work in connection with the Livestock Importation Act.	14,749	0 0		14,749 0	0
Net expenditure,	4,38,296	2 9	1,46,445 4 3	5,84,741 7	0

... 34,535 11 9 ... 23,229 12 2

*(A) Grants to Veterinary Hospitals and Dispensaries Eastablishment under the Glanders and Farcy Act

56,765 7 11

TABLE X.

·		Canina and	Service		rovin Officer		Subo	rdinate Ve Service.	terinary
Province.	How employed.	Whether paid from Provincial or Local Fund.	Indian Veterinary Officers.	Olass I.	Olass II.	Miscellaneous.	Veterinary Inspectors.	Lecturers.	Veterinary Assistant Burgeons.
Bombay.	Administra- tion.	Provincial	1		1				
Do	Education and Research.	Do		1	4	1		3(a)	1(b)
Do	Investigation	Imperial Council of Agricul- tural Research.	·			1			
Do	In the Glanders and Farcy Department, Bombay.	Provincial				1			7(c)
Do	In District	{ Provincial, Local					8		135(d)
Do	On the Scheme for the Control of Ticks.	Contraction of the second		: :	: :				1
		Total	. 1	1	5	3	3	3	144

Strength of Staff employed and how they are distributed.

(a) Includes Hospital Surgeon of the College.

(b) On Goat Virus Producing Station.

(c) Veterinary Inspectors under Glanders and Farcy Act.

(d) 120 In charge of Veterinary Dispensaries.

15 Reserves.

135

68

TABLE XI-A.

BOMBAY VETERINARY COLLEGE.

Results of Professional Examinations, 1940-41.

		es		
Examinations	xaminations Examined Passed Annual c minatio			Percentage of Passes
Third Professional Second ,, First ,,	48 44 51	23 25 24	5 5 10	65·11 68·18 66·66
Total	138	72	20	66•66

TABLE XI-B.

BOMBAY VETERINARY COLLEGE.

Return showing changes in the number of Students in 1940-41.

		With	lrawn	E	ntries		
Class	Number of Students on 1st April 1940	Number of Students left the College	Number of Students transferred from lower to higher class	New entries	Number of Students transferred from lower to higher class	Number of Students on 31st March 1941	Remarks
Class "O" Class "B" Class "A"	43 44 51	28 1 4	30 34	 10*	30 34 	45 47 21	
Total	138	33	64	10	64	118	

* Of these 2 left subsequently during the course of the year.

TABLE XI-C.

BOMBAY VETERINARY COLLEGE.

Caste		Paying	Indian States and other Govern- ments.	Government Scholars	Total	Remarks
			Class " O	111		12.00
Lingayats Rajputs Other Hindus Muslims Indian Christians		24 2 1 2 3 1 83	2 2 2 2 2 9	1 1 1 3	27 2 4 5 6 1 45	
		an lar	Class "B'	,	and the	-
Lingayats Marathas Rajputs Jains Other Hindus Muslims		17 3 2 7 2 1	1 2 1 4 3 	1 1 1 1	19 8 4 1 1 12 6 1	-
Total		88	11	3	47	
			Class "A			
Brahmins Marathas Muslims Other Hindus		10 1 2 1	2	1 1	18 1 5 2	
Total		14	5	2	21	
Grand Total	***	80	25	8	113	

Return showing the number of nationality of Students on the rolls at the end of the official year 1940-41.

TABLE XI-D.

BOMBAY VETERINARY COLLEGE.

Financial Statement of the Bombay Veterinary College for the year 1940-41.

Bu	ıdge	t Sanci	tion	1			1	Actual Expenditure									
Heads		1939	9-40		1940	-41	1	Heads	1939	-40		1940	-41				
		Rs.	B .	p.	Rs.	a .	p.		Rs.	8.	p.	Rs.	a.	p.			
Teaching Staff		33,947	0	0	41,614	0	0	Teaching Staff	33,945	8	0	41,555	8	0			
Establishment		13,761	0	0	14,180	0	0	Establishment	13,759	10	0	14,119	9	0			
Fravelling and ot Allowances.	her	4,476	0	0	5,825	0	0	Travelling and other Allow-	4,475	1	0	5,744/	5	0			
Examination Fees		1,424	0	0	971	0	0	ances. Examination Fees.	915	0	0	970	0	0			
Scholarships		2,792	0	0	2,387	0	0	Scholarships	2,780	0	0	2,386	0	0			
Contingencies		8,833	0	0	16,400	0	0	Contingencies	8,575	9	7	16,257	4	0			
Total		65,233	0	0	81,377	0	0	Total	64,450	12	7	81,033	5	0			

Statement of College Receipts credited to Government.

	Heads						1940-41			
				Rs.	a.	p.	Rs.	a.	p.	
Fees from Students				15,570	0	0	12,725	0	0	
Miscellaneous				408	12	0	1,331	14	0	
		Total		15,978	12	0	14,056	14	0	

TABLE XI-E.

72

BOMBAY VETERINARY COLLEGE.

	nore	12 mil		Number	of Students					
	H	Adm durin ye		tion during	Examination	Rema un instru at the the	der	Stud ted year edu qua	by l	
Veterinary Colleges and Schools	course of instruction course followed	-holders		d Examination	Final	course	prolonged f failure to	n or ifications	nglish but inted	Ruglish
	Name of c than one co	Scholarships-holders	Others	Passed Final the year	Failed to pass	In ordinary	Instruction by reason of pass	Matriculation o higher qualifications	Knowing English not Matriculated	Knowing no
1	2	3	4	5	6	7	8	9	10	11
The second second		No.	No.	No.	No.	No.	No.	No.	No.	No
Bombay Veterinary College.		5	б	28	15	72	41	10		

Showing the main results of Veterinary Colleges and Schools during the year ending 31st March 1941.

		Receipts		Е		Employment of students who passed out during the three years preceding						
Veterinary Colleges and				Staff					bodies or			
Veterinary Colleges and Schools	From Fees From other sources Total Salaries of Instructing Stat Stat Cotal Total	In service of Government Local Bodies	In service of other l Institutions	In private practice	Number unemployed							
1	12	13	14	15	16	17	18	19	20	21	22	
	Rs. a. p.	Rs. a. p.	Rs. a. p.	Rs. a. p.	Rs. a. p.	Rs. a. p.	No	No.	No.	No.	No.	
ombay Veterinary College.	12,725 0 0	1,331 14 0	14,056 14 0	41,555 8 0	89,477 13 0	81,083 5 0	84	49	82		3	

TABLE XII.

	1161			ment		6			Expe	nditure			
Budget Head	1939-40			1940	1940-41		Budget Head	193	9-40	1940	1940-41		
			21	Rs.		20			a. p.				
Establishment	17,266	0	0	15,617	0	0	Establishment	17,262	6 0	16,298	7	C	
Conveyance Allowance to Inspecting Staff and other allowances.	8,218	0	0	8,223	0	0	Conveyance Allowance to inspecting Staff and other allowances.	3,217	60	8,205	8	0	
Contingent Expendi- ture.	2,660	0	0	2,730	0	0	Contingent Expendi- ture.	2,656	12 11	2,726	2	2	
			-	- Tu					1				
			- Aller										
								1.7.1	-		1		
Total	23,144	0	0	22,570	0	c	Total	23,136	8 11	22,229	12	9	

Financial Statement of the Bombay City and Harbour Veterinary Department for the year 1940-41.

Statement of receipts of the Bombay City and Harbour Veterinary Department credited to Government.

Heads	1989-40	1940-41
	Rs. a. p.	Rs. a. p.
Charges for feeding, medicines and attendance of horses at the Lazaretto.	540	32 14 0
Miscellaneous	0 0 0	1 4 0
Total	540	34 2 0

TABLE XIII.

H	leads			Bu San	dget		Act expend		
		S. S. C.		Rs.	8,	р,	Rs.	a.	p.
Grants made by th Agricultur	e Imper ral Rese	ial Council of arch.							
Pay of officer				2,639	6	0	2,639	6	0
Travelling allowances				2,010	0	0	2,009	2	0*
		Total		4,649	6	0	4,648	6	0
Grants made by the (Hovernn	ient of Bombay.							11. 11.
Pay of establishment				1,087	0	0	1,086	10	0
Contin	gencies.								
Jontract contingencies)				169	1	3
Non-contraci	conting	encies.							
Service Postage and Teles	grams		}	488	10	0	77	0	0
Experiments		***					1	6	0
Chemicals							13	9	9
Other charges)			1-12- A	98	5	9
,		Total		1,575	10	0	1,446	0	9
		Grand Total		6,225	0	0	6,094	8	9

Financial Statement of the office of the Veterinary Investigation Officer, Bombay Province, for the year 1940-41.

* Includes Rs. 733-14-0 debitable to Bombay Government on account of Travelling Allowances to establishment.

BOMBAY: PRINTED AT THE GOVERNMENT CENTRAL PRESS.

